

ROAD ACCIDENT ANALYSIS

Road_Surface_Conditions (groups)

Snow

Weather_Conditions (groups)

FINE

Total current year casualties

930

130.8%

current year accident

664

129.0%

Total current year Fatal casualties

0.0K

280.0%

Total current year Fatal casualties

108

140.0%

Total current year Fatal casualties

803

127.5%

casualties by vehicle type

AGRICULTURE

2



BIKE

55



BUS

40



CAR

746



OTHER

9

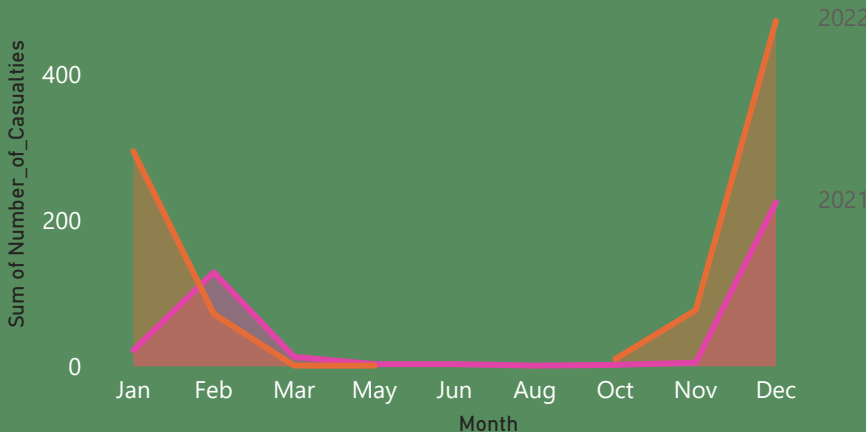


VAN


78



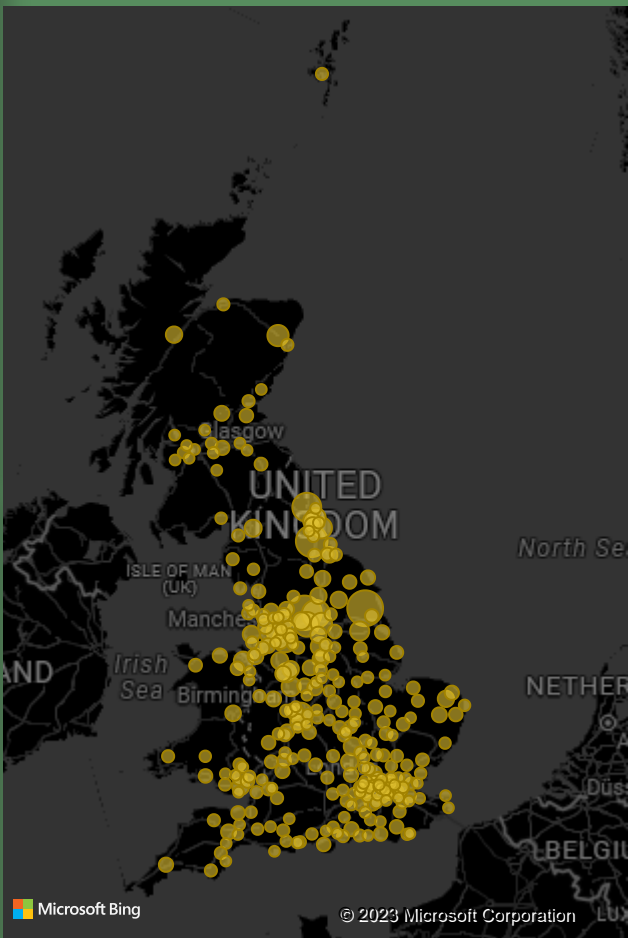
current year casualties vs previous casualties



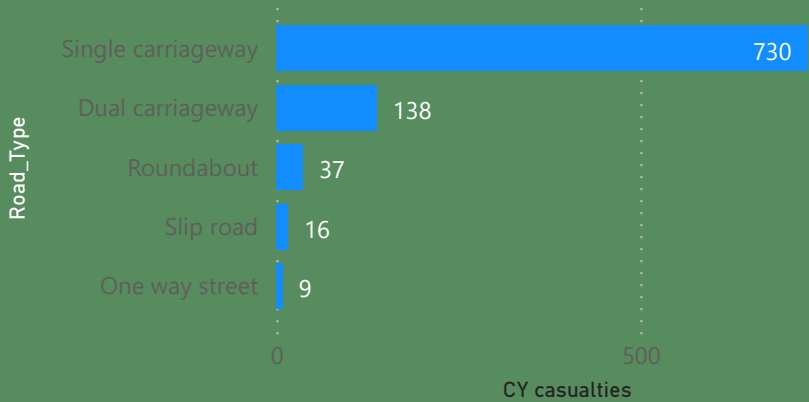
CY casualties by Urban_or_Rural_Area



CASUALTIES BY LOCATION



CY casualties by Road_Type



CY casualties by Light_Conditions (groups)

