

UBER SALES REPORTS

Sum of trip_distance	Count of Trip ID	Sum of passenger_count	City
348,933.81	103728	146478	Bronx
348,933.81	103728	146478	Brooklyn
348,933.81	103728	146478	Manhattan
348,933.81	103728	146478	N/A
348,933.81	103728	146478	Newark, New Jersey
348,933.81	103728	146478	Queens
348,933.81	103728	146478	Staten Island
348,933.81	103728	146478	The Bronx
348,933.81	103728	146478	

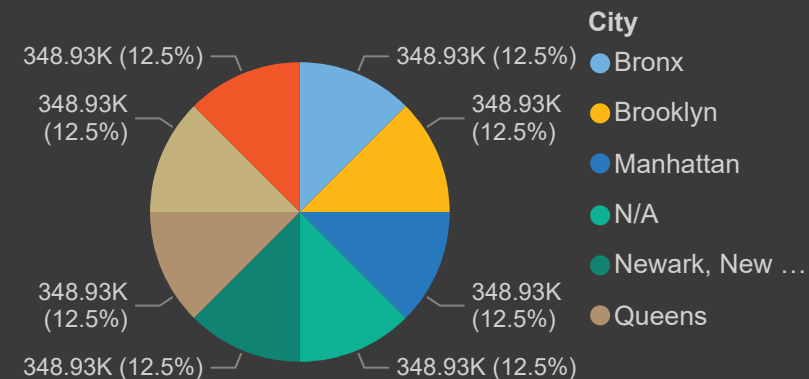
City

All

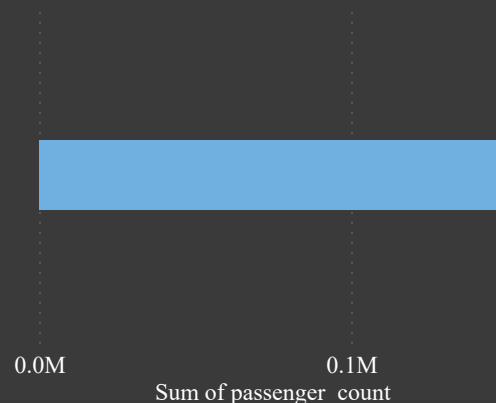
Date

All

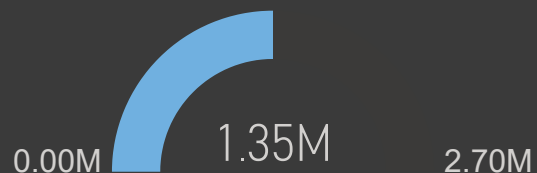
Sum of trip_distance by City



Sum of passenger_count



Sum of fare_amount



146K

Sum of passenger_count

348.93K

Sum of trip_distance

Sum of trip_distance and Count of Trip ID

