




# Business Insights 360



## Info

Download **user manual** and get to know the key information of this tool.



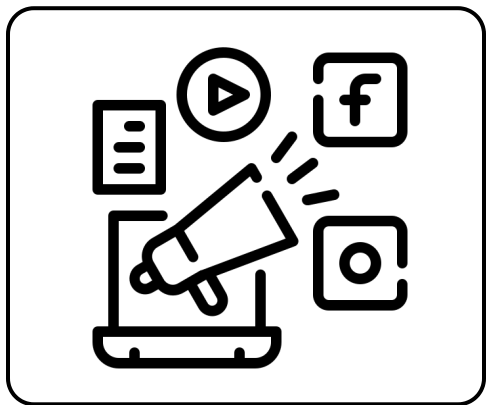
## Finance View

Get **P & L statement** for any customer / product / country or aggregation of the above over any time period and More.



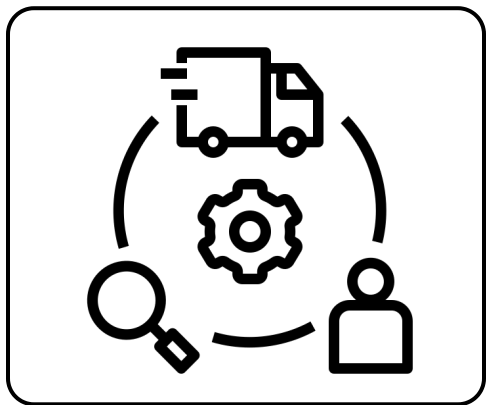
## Sales View

Analyze the performance of your customer(s) over key metrics like Net Sales, Gross Margin and view the same in **profitability / Growth matrix**.




## Marketing View

Analyze the performance of your product(s) over key metrics like Net Sales, Gross Margin and view the same in **profitability / Growth matrix**.




## Supply Chain View

Get **Forecast Accuracy**, Net Error and risk profile for product, segment, category, customer etc.



## Executive View

A **top level dashboard** for executives consolidating top insights from all dimensions of business.



## Support

Get your **issues resolved** by connecting to our support specialist.