



# US SUPER STORE SALES 2015

Total Discount

95.60

Total Shipping Cost

25.31K

Total Sales

1.92M

Total Profit

224.08K

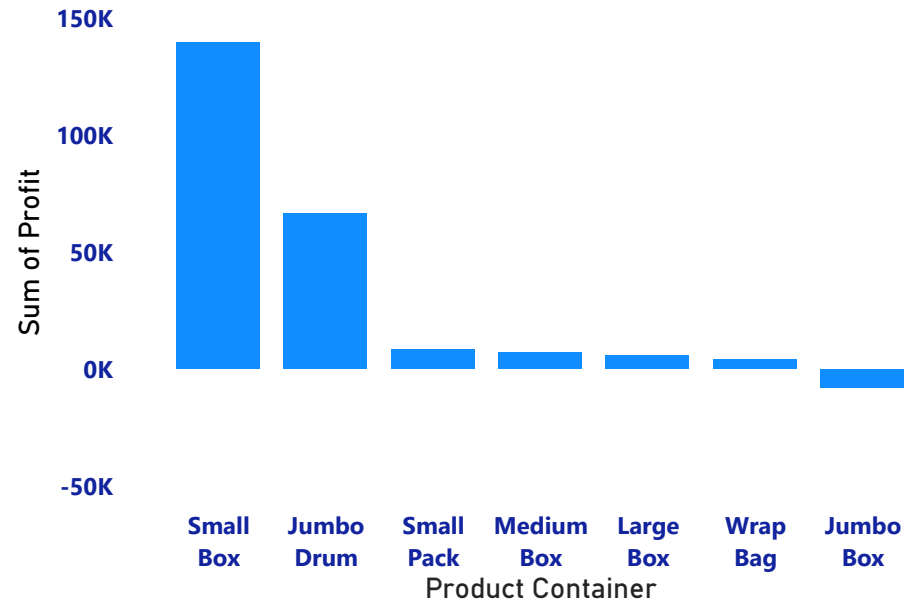
Order Date

All

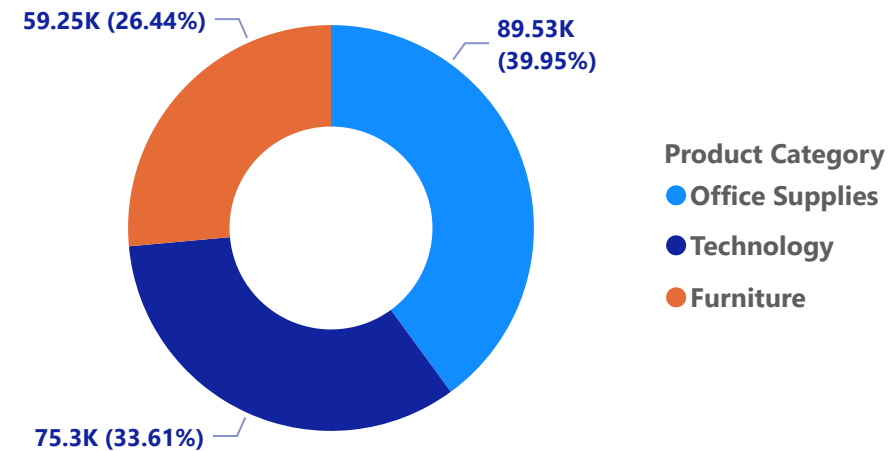
Ship Date

01/02/2015

Profit by Product Container



Profit by Product Category



Product

Region

Segment

Managers

Analysis

TrendLine



# US SUPER STORE SALES 2015

Total Discount

95.60

Total Shipping Cost

25.31K

Total Sales

1.92M

Total Profit

224.08K

Order Date

All



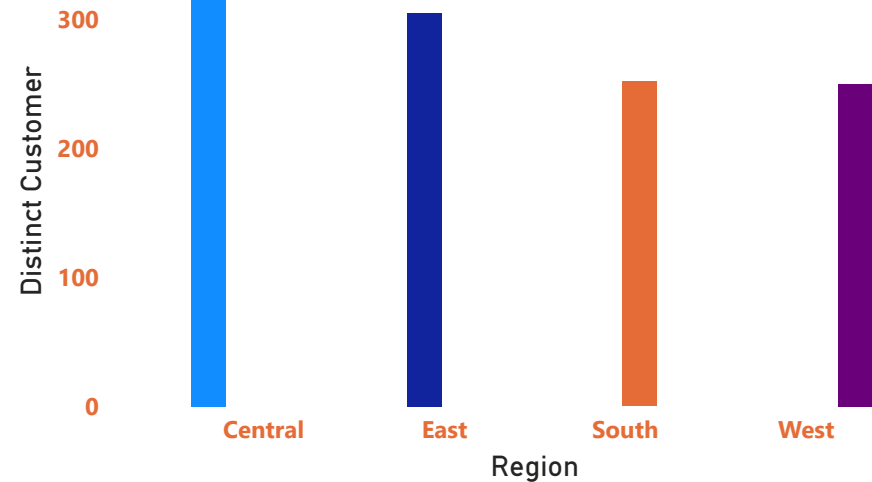
Ship Date

01/02/2015

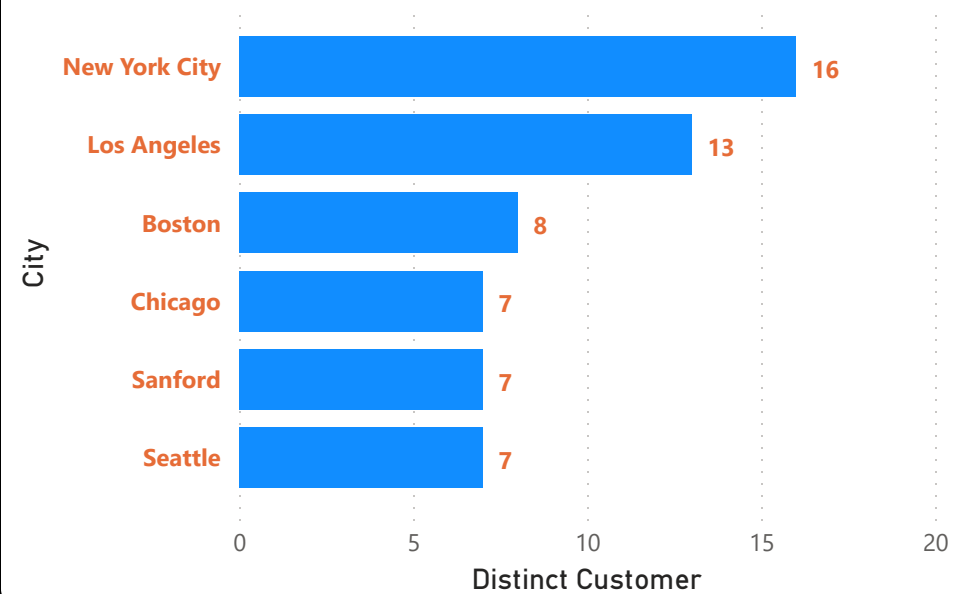


Distinct Customers by Region

Region ● Central ● East ● South ● West



Top 5 Cities By Distinct Customers



Product

Region

Segment

Managers

Analysis

TrendLine



# US SUPER STORE SALES 2015

Total Discount

95.60

Total Shipping Cost

25.31K

Total Sales

1.92M

Total Profit

224.08K

Order Date

All



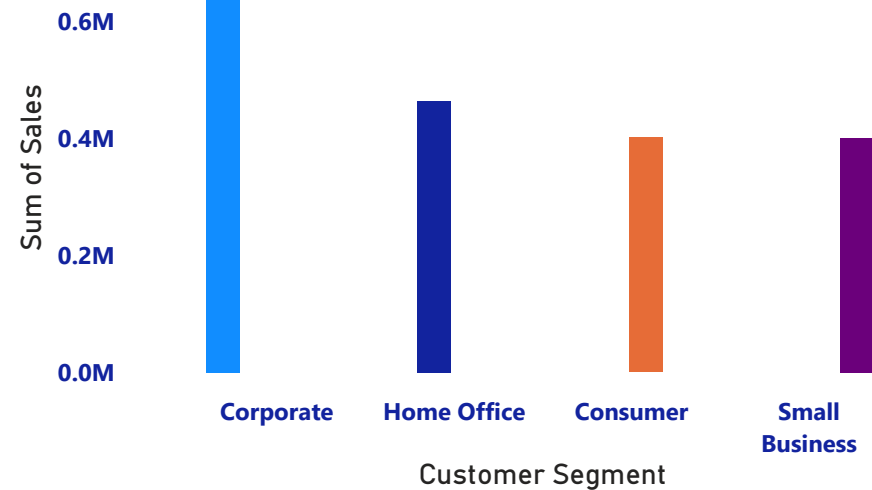
Ship Date

01/02/2015



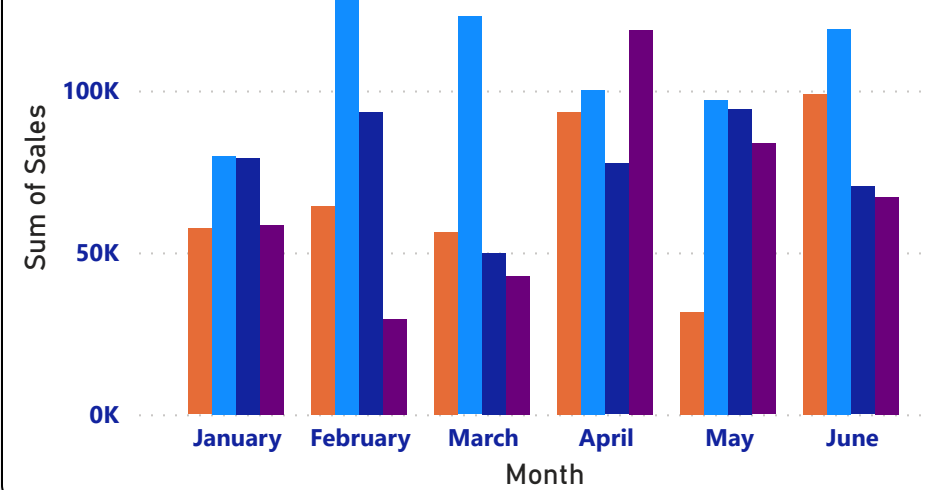
Sales by Segment

Customer Segm... ● Corporate ● Home Office ● Consu... ● Small Busi...



Sales by Segment and Month

Customer Segm... ● Consumer ● Corporate ● Home Off... ● Small Bu...



Product

Region

Segment

Managers

Analysis

TrendLine



# US SUPER STORE SALES 2015

Total Discount

95.60

Total Shipping Cost

25.31K

Total Sales

1.92M

Total Profit

224.08K

Order Date

All



Ship Date

01/02/2015



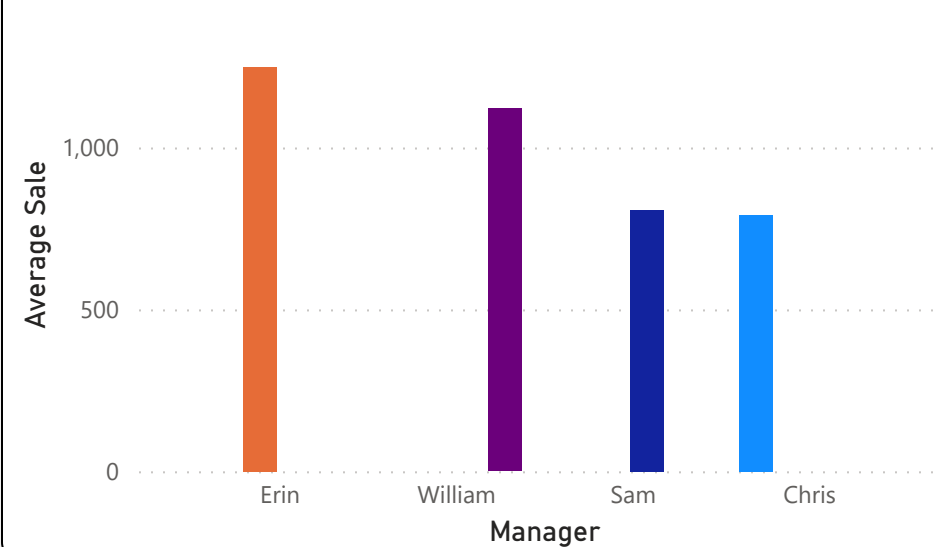
Average Sales and Profit by Managers

● Average Sale ● Average Profit



Average Sales by Managers across the Regions

Region ● Central ● East ● South ● West



Product

Region

Segment

Managers

Analysis

TrendLine



# US SUPER STORE SALES 2015

Total Discount

95.60

Total Shipping Cost

25.31K

Total Sales

1.92M

Total Profit

224.08K

Order Date

All



Ship Date

01/02/2015



Top 5 Products With High Discount



Sales By Ship Mode

Ship Mode ● Regular Air ● Delivery Truck ● Express Air



Product

Region

Segment

Managers

Analysis

TrendLine



# US SUPER STORE SALES 2015

Total Discount

95.60

Total Shipping Cost

25.31K

Total Sales

1.92M

Total Profit

224.08K

Order Date

All

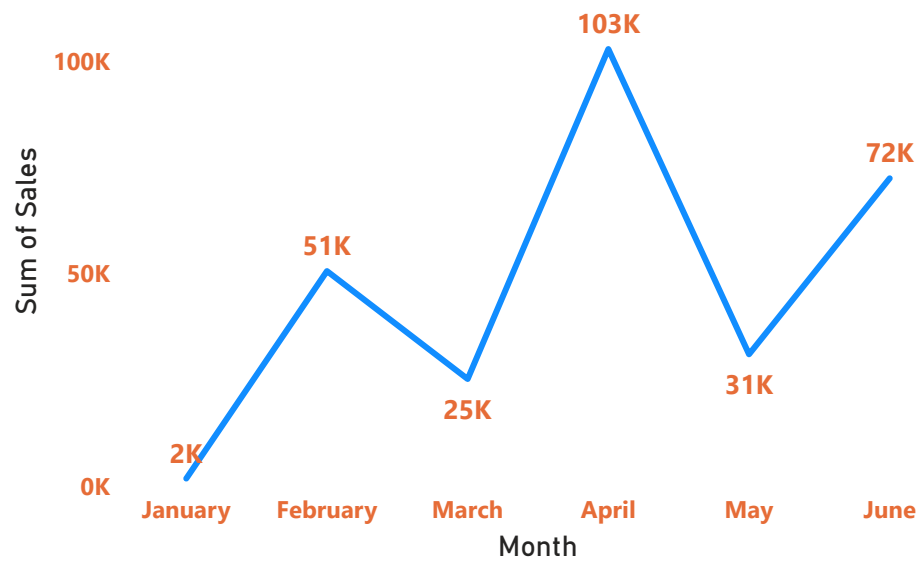


Ship Date

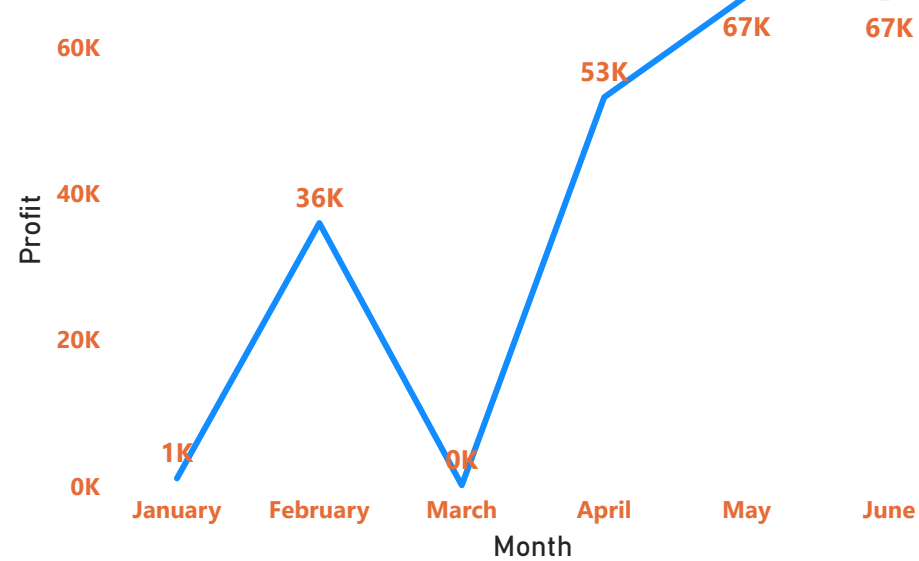
01/02/2015



Sales Trend



Profit Trend



Product

Region

Segment

Managers

Analysis

TrendLine