

This app allows you to generate the address of the AVA network, and you can use this address to get the AVA token from the AVA faucet. This address can also create your own assets, and you can also send your own assets to others.

Create testA and testB user with username and password, create address that using username and password.

### Create User

Username:

Password:

### Create Address

Username:

Password:

Address:

### Create User

Username:

Password:


### Create Address

Username:

Password:


Address:


Go to faucet and use testA address to obtain 20000 test nAVA, testA balance is 20000 nAVA.




### The AVA Faucet

Address (Where to send the tokens.)

 我不是機器人

 reCAPTCHA  
隱私權 · 條款

 This is a beta faucet. Funds are not real.

testA give 100 nAVA to testB, testA balance is 19900 nAVA, testB balance is 100 nAVA.

## Send AVA

Username

Password

Amount

To Address

## Balance AVA

address

Balance: 100 nAVA

testA create his own assets 10000 VN, check his own assets 10000 VN.

## Create Asset

address

amount

Success: assetID: 7ah577tmc7ucCoMSGc4AstB5vGVehcYewnBKgLkTh1ZFuMPpC

testA give 100 VN to testB, testA balance is 9900 VN, testB balance is 100 VN.

## Send Asset

Username

Password

assetID

Amount

To Address

## Balance Asset

address

assetID

Balance: 100 VN