

Weekly Operations Analytics - 2026-02-20

Infrastructure Intelligence Report | Nagare Platform

Executive Summary

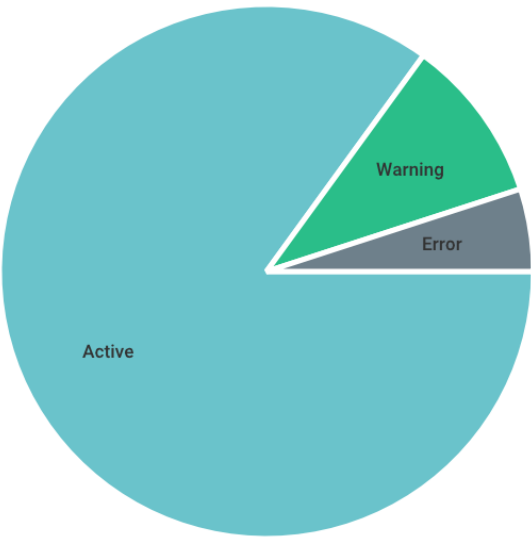
Total Alerts: 156

Avg Uptime: 99.82%

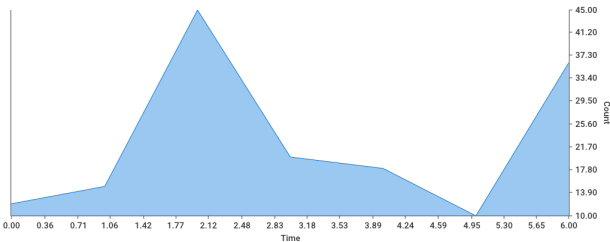
Critical Issues: 5

Overall system stability remained at 99.82%. A major spike in alerts occurred on Wednesday due to network congestion in DC-East. 'app-node-2' remains the most unstable asset with 15 failure events this period. Immediate hardware health check is recommended for the backup server.

Infrastructure Health & Trends

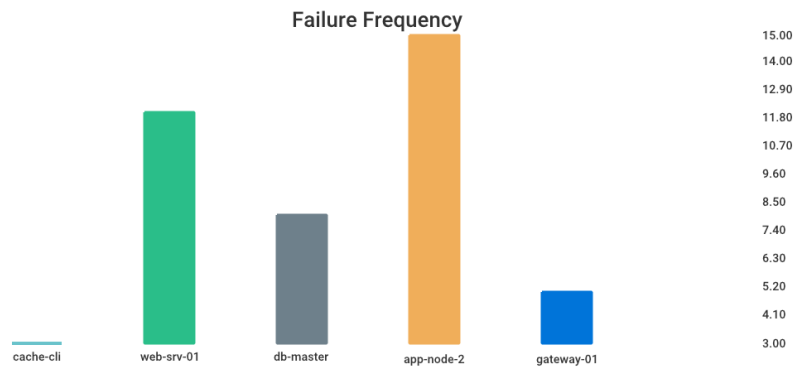


Status Distribution



Weekly Alert Trend

Critical Host Analytics



Top 5 Most Frequent Failures (Times)

Top Resource Consumers (CPU Usage)

Host Name	IP Address	Avg Usage	Status
app-node-2	192.168.1.12	92%	Warning
db-master	192.168.1.20	88%	Active
web-srv-01	192.168.1.10	75%	Active
worker-04	192.168.1.44	62%	Active
mq-broker	192.168.1.30	58%	Active

Stability Issues (Longest Downtime)

Host Name	IP Address	Total Downtime	Frequency
backup-srv	192.168.1.99	14h 20m	5 times
app-node-2	192.168.1.12	4h 15m	15 times
db-slave-2	192.168.1.22	2h 05m	2 times

