



SRI KRISHNA COLLEGE OF TECHNOLOGY
An Autonomous Institution | Accredited by NAAC with 'A' Grade
Affiliated to Anna University | Approved by AICTE
KOVAIPUDUR, COIMBATORE 641042



SHOP HUB

A PROJECT REPORT

Submitted by

JEEVAN PRASATH.D 727822TUEE039

in partial fulfillment for the award of the degree

of

BACHELOR OF ENGINEERING

IN

DEPARTMENT OF ELECTRICAL AND ELECTRONICS ENGINEERING

JANUARY 2023



SRI KRISHNA COLLEGE OF TECHNOLOGY
An Autonomous Institution | Accredited by NAAC with 'A' Grade
Affiliated to Anna University | Approved by AICTE
KOVAIPUDUR, COIMBATORE 641042



BONAFIDE CERTIFICATE

Certified that this project report “**SHOP HUB**” is the bonafide work of
“**JEEVAN PRASATH**” who carried out the project work under my supervision.

SIGNATURE

Ms. KAVITHA MARGET

SUPERVISOR

Assistant Professor,
Department of Computer Science
and Engineering
Sri Krishna College of Technology,
Coimbatore-641042.

SIGNATURE

DR. LIJO JACOB

HEAD OF THE DEPARTMENT

Professor,
Department of Electrical and
Electronics and Engineering
Sri Krishna College of Technology,
Coimbatore-641042.

Certified that the candidates were examined by us in the Project Work Viva Voce examination held on _____ at Sri Krishna College of Technology, Kovaipudur, Coimbatore -641042

INTERNAL EXAMINER

EXTERNAL EXAMINER

ACKNOWLEDGEMENT

ACKNOWLEDGEMENT

First and foremost, we thank the **Almighty** for being our light and for showering his gracious blessings throughout the course of this project.

We are grateful to our beloved Dean-Academics **Dr. Manju P &** Dean-Administration **Dr. R Ramesh Kumar** for their tireless and relentless support.

We extend our sincere thanks to our Head of the Department **Dr. Lijo Jacob Varghese** for her encouragement and inspiration.

We are greatly indebted to our Industry Mentor **Mr. Anothony Michael Sahayam** & Project guide **Ms. Kavitha Margret** Assistant Professor, Department of Computer Science and Engineering for their valuable guidance and suggestions in all aspects that aided us to ameliorate our skills.

We are thankful to all those who have directly and indirectly extended their help to us in completing this project work successfully.

ABSTRACT

ABSTRACT

- ❖ E-commerce websites are an increasingly popular way for businesses to reach consumers in the digital age. They provide customers with the convenience of shopping online, often offering a wider selection of products and services than a traditional brick-and-mortar store.
- ❖ E-commerce websites also allow for more personalized and targeted marketing strategies, creating a more efficient customer experience.
- ❖ At the core of any e-commerce website is a content management system (CMS), which is responsible for managing the site's content, including product descriptions, images, and reviews.
- ❖ E-commerce websites also require payment processing systems, such as PayPal, and advanced security protocols to ensure customer data is kept safe. Additionally, the website should have a search engine optimization (SEO) strategy in place to ensure it ranks highly in search results.
- ❖ To ensure a successful e-commerce website, businesses should focus on having an attractive design and easy-to-navigate user interface. This should include a clear and concise product catalog, as well as an intuitive checkout process.
- ❖ Additionally, businesses should consider incorporating features such as product recommendations, customer reviews, and wishlists. Finally, businesses should focus on providing exceptional customer service. This should include offering assistance with product selection, providing fast and reliable.

TABLE OF CONTENTS

TABLE OF CONTENT

TITLE	PAGE NO
INTRODUCTION	2
1.1 PROBLEM STATEMENT	3
1.2 OBJECTIVE	3
1.3 OVERVIEW	4
SYSTEM SPECIFICATIONS	6
PROPOSED SYSTEM	7
3.1 PROPOSED SYSTEM	8
3.2 ADVANTAGES	9
METHODOLOGIES	10
4.1 HOME PAGE	11
4.2 LOGIN PAGE	12
4.3 SIGN UP PAGE	13
4.4 EXPLORE PAGE	14
4.5 PRODUCT PAGE	14

4.6 PAYMENT PAGE	14
4.7 PAYMENT SUCCESSFUL PAGE	14
4.8 CONTACT PAGE	14
4.9 ABOUT PAGE	14
 IMPLEMENTATION AND RESULT	 15
 CONCLUSION AND FUTURE SCOPE	 54
7.1 CONCLUSION	55
7.2 FUTURE SCOPE	55
 REFERENCES	 56

LIST OF FIGURES

LIST OF FIGURES

Figure No	TITLE	Page No
4.1	Process flow diagram	11
4.2	Login Page flow diagram	12
4.3	Signup Page flow diagram	13
5.1	Home Page	16
5.2	Login Page	17
5.3	Sign up Page	18
5.4	Explore Page	19
5.5	Product Page	20
5.6	Payment Page	21
5.7	Payment Successful Page	22
5.8	Contact Page	23
5.9	About Page	24

LIST OF ABBREVIATIONS

LIST OF ABBREVIATIONS

ABBREVIATION

ACRONYMS

HTML

HYPERTEXT MARKUP LANGUAGE

CSS

CASCADING STYLESHEET

JS

JAVASCRIPT

INTRODUCTION

CHAPTER 1

INTRODUCTION

- ❖ Welcome to our online shopping website! We offer a wide variety of products at the best prices. Our website is designed to make shopping easy and enjoyable. We have a vast selection of smartphones. Our user-friendly website allows you to browse our products quickly and easily, with filters to help you narrow down the selection based on your budget and preferences.
- ❖ We stock hundreds of brands and products, including the limited and special edition smartphones and hard-to-find items. We also have regular sales and discounts to ensure that you get the best deal possible. We are committed to providing excellent customer service and strive to ensure that our customers are happy with every purchase.
- ❖ We use secure payment methods and a reliable delivery service to ensure that your orders arrive safely and on time. We also offer a no-questions-asked returns policy to ensure that you are completely satisfied with your purchase. We want you to be confident in your shopping experience and guarantee that you will be satisfied with our products and services.
- ❖ So don't think start visiting our online shopping website. We hope you find what you are looking for and enjoy a pleasant shopping experience.

1.1 PROBLEM STATEMENT

1. Competition: With the rise of eCommerce, many businesses are investing in online stores, creating stiff competition and making it difficult for businesses to stand out.
2. Security Concerns: Due to the sensitive nature of online shopping and the risk of fraud and identity theft, customers are often worried about the security of their information when shopping online.
3. Shipping Costs: Shipping costs can be a major barrier to online shopping, especially for heavier products.
4. Returns and Refunds: It can be difficult for customers to return products they don't like or that don't fit, and they may not be sure how the return process works.
5. Lack of Engagement: It can be difficult for shoppers to get the same level of engagement as they would in a physical store.
6. User Experience: Poor user experience can be a major barrier to online shopping, as customers may be unable to find what they're looking for or may be confused by the checkout process.

1.2 OBJECTIVE

To create an easy-to-use, reliable, and secure online shopping experience that provides customers with a wide variety of smartphone products at competitive prices. And lifetime Customer support.

1.3 OVERVIEW

- ❖ A shopping website is an online platform that allows users to browse and purchase products or services. It is the digital equivalent of a physical store, allowing customers to view and select items to purchase.
- ❖ The shopping website typically contains product information, photos, reviews, and other details to help customers make informed decisions.
- ❖ Most shopping websites also provide a secure checkout process, allowing customers to pay for their purchases quickly and securely.
- ❖ Shopping websites may also offer subscription services, loyalty programs, and other features to create a more personalized shopping experience.

SYSTEM SPECIFICATION

CHAPTER 2

SYSTEM SPECIFICATION

2.1 VS-code (Visual Studio code):

VS code is one of the powerful editors with which we can create our HTML page with ease. This editor is published by Microsoft and it is most famous with the web developers. This editor is the best alternative for the built-in windows notepad.

2.2 HTML (Hyper Text Markup Language):

HTML is basically used to design the basic framework of the website. The entire main content of the website is created with the help of HTML. It is like the human skeleton which produces rigidity and shape.

2.3 CSS (Cascading Style Sheets):

CSS is used along with HTML in order to style the webpage. There are three types of CSS-editing:

- Inline CSS – Styles the HTML page in the element itself.
- Internal CSS – Styles the HTML page within the `<head></head>` tag.
- External CSS – Uses an external CSS file to style the html page. Among these three types, the internal and external CSS are preferred most.

2.4 JS(JavaScript):

In order to make a html page responsive, JavaScript is used. JavaScript has the ability to manipulate the inner HTML elements. Similar to CSS there are three types of JS.

- Inline JS-Using JS within the HTML tags
- Internal JS-Using JS in the `<script></script>` tag in the head or body of HTML
- External JS-Using a separate JS file.

PROPOSED SYSTEM

CHAPTER 3

PROPOSED SYSTEM

This chapter gives a small description about the proposed idea behind the development of my website.

3.1 PROPOSED SYSTEM

A proposed system of a shopping website included the following components:

1. User Registration: The website should have a user registration feature where customers can create an account with their personal data, such as name, address, contact number, email address, etc.
2. Payment Gateway: The website should have a secure payment gateway for customers to make payments.
3. Product Categories: The website should have product categories to make it easier for customers to find the products they are looking for.
4. Product Reviews: The website should have a product review feature, where customers can leave reviews and ratings on products.
7. Customer Support: The website should have a customer support team to help customers with any queries they may have.
8. Security: The website should have secure protocols in place to ensure the safety of customers' data.

Overall, a proposed system for a shopping website would be designed to provide a comprehensive and user-friendly platform for customers to view their product.

3.2 ADVANTAGES

The advantages of a shopping website include increased visibility and exposure, convenient and accessible information, the customer feedback and reviews, increased brand awareness, and data-driven decision making.

1. Convenience: Shopping online is extremely convenient for customers as they can shop anytime and from anywhere.
2. Variety: Online stores often have a wider variety of products than brick and mortar stores.
3. Price: Online stores can offer lower prices due to lower overhead costs.
4. Speed: Online shopping is much faster than traditional shopping.
5. Comparisons: Shopping online makes it easier to compare prices and features of different products.
6. Reviews: Customers can read reviews from other customers before making a purchase decision.
7. Discounts: Online stores often offer discounts or special deals that are not available in physical stores.
8. Easy Returns: Online stores often offer easy return policies that allow customers to return items with ease.

METHODOLOGIES

CHAPTER 4

METHODOLOGIES

This chapter gives a small description about how our system works.

4.1 HOME PAGE

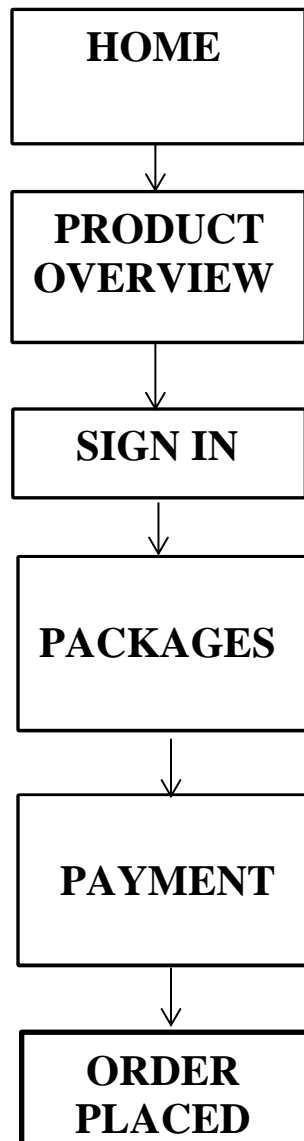


Fig 4.1 PROCESS FLOW DIAGRAM

4.2.LOGIN PAGE

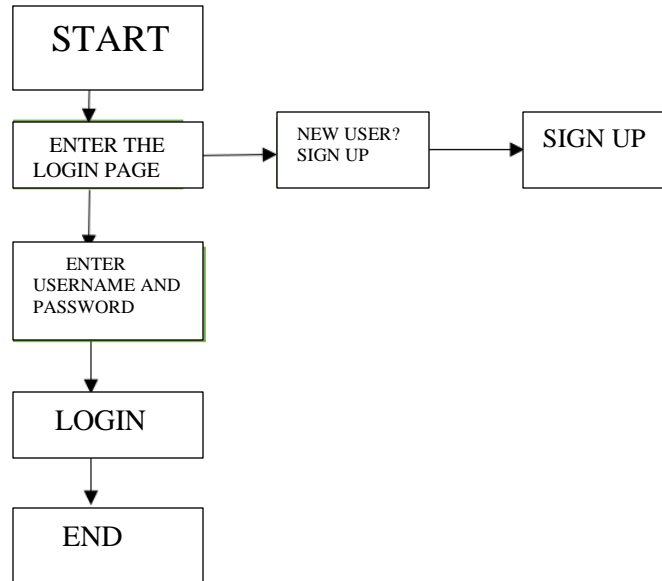


Fig 4.2. LOGIN PAGE FLOWCHART

In this page we will be asking about the username and password of the user. Firstly, the website validates the user inputs. It verifies the username and password by checking it with the usernames and passwords stored in the local storage when the user creates an account on the website.

4.3 SIGNUP PAGE FLOWCHART

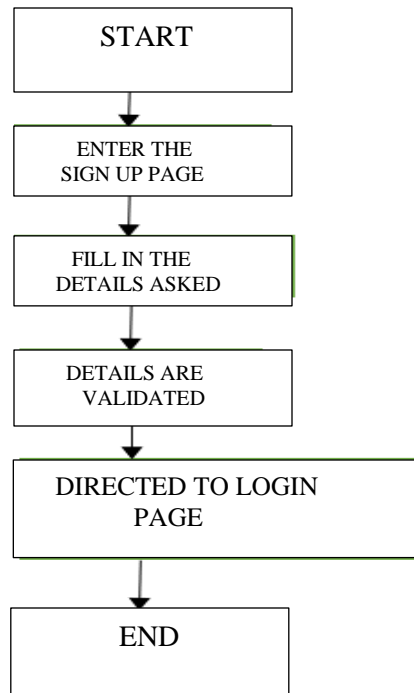


Fig 4.3 SIGNUP PAGE FLOWCHART

This page asks users about the basic details of the user to create an account. This page asks for details like username, password, email id, phone number. After the user enters the details, these details are then validated by our code . If all details are correct, then the user is then directed to the login page.

4.4. EXPLORE PAGE

If you have forgotten your password, you can reset through this page. It directs to login page.

4.5. PRODUCT PAGE

A product page on a shopping website is a page dedicated to a specific product that contains all the information a customer needs to make a purchase decision. This page typically features product images, pricing information, product descriptions, customer reviews, and product specifications.

4.6. PAYMENT PAGE

The payment page of a shopping website is the page where customers enter their payment information to complete the purchase. This page includes the payment form, payment methods, payment gateway, and the payment confirmation page. It is important for the payment page of a shopping website to be secure and user-friendly.

4.7. PAYMENT SUCCESSFUL PAGE

In payment successful page, the website shows the user that they have been successfully placed the order in the e-commerce website.

4.7. CONTACT PAGE

In contact page, if you have any questions, comments or concerns about the website, products or services. You can contact them by filling out the form in the page, or by emailing them.

4.8. ABOUT PAGE

In the about page, the developer of the website or founder of the company tells about their page and their company.

IMPLEMENTATION AND RESULT

CHAPTER 5

IMPLEMENTATION AND RESULT

This chapter gives a description about the output that we produced by developing the website of our idea.

5.1 HOME

A home page is the primary web page that a visitor will view when they navigate to a website via a search engine, and it may also function as a landing page to attract visitors.

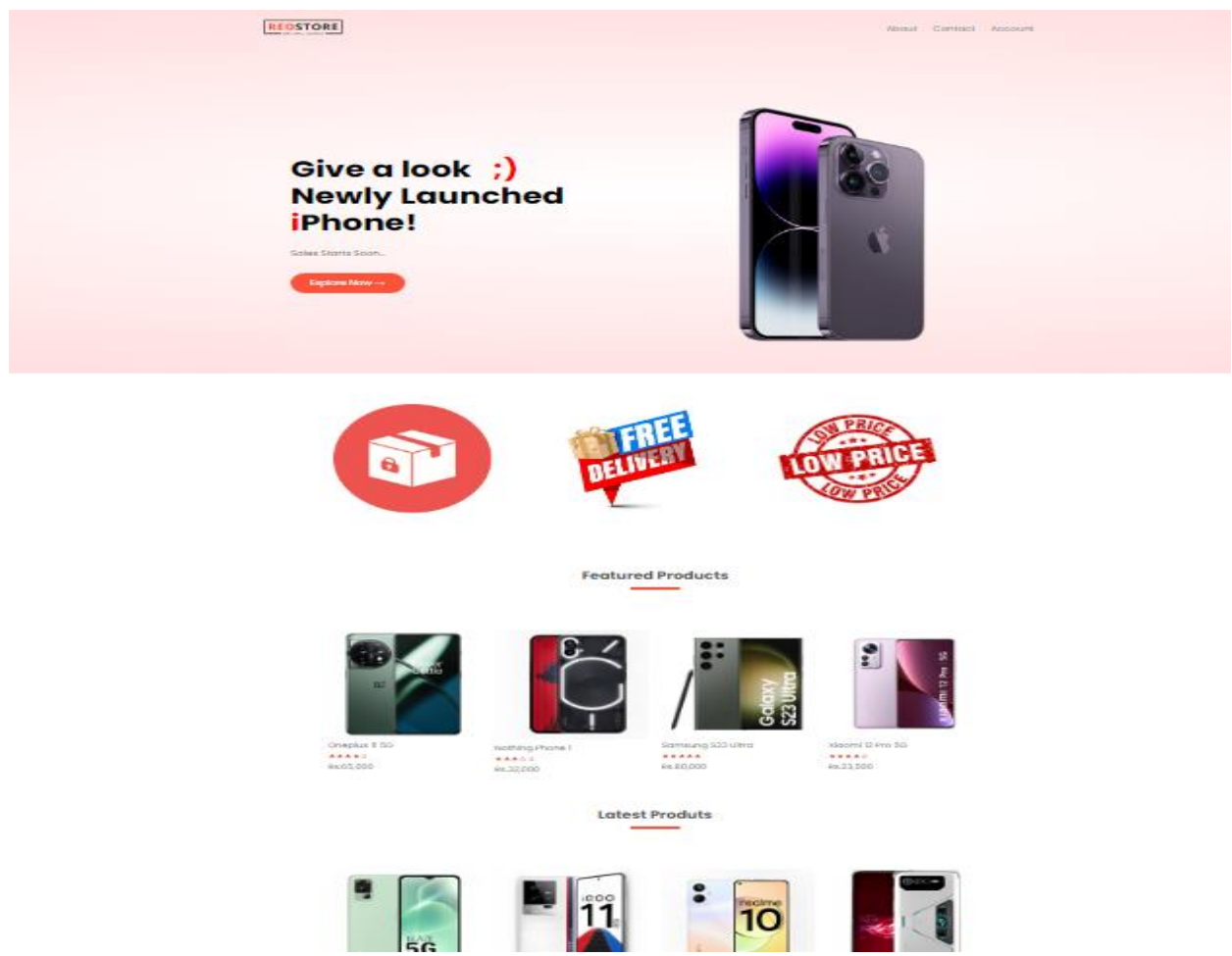


Fig 5.1 HOME PAGE

5.2 LOGIN

When User enters my website, you will be asked about your login details like email id and password. The login details will be verified with the details given while the user creates an account.

← REDSTORE Home Contact About

Sign In

EMAIL

PASSWORD

[don't have an account?](#)

SIGN IN

Download Our App
Download App for Android and ios Devices.
[GET IT ON Google Play](#) [Download on the App Store](#)

REDSTORE
affinity source

Our Purpose Is to Sustainably make Others Happy.

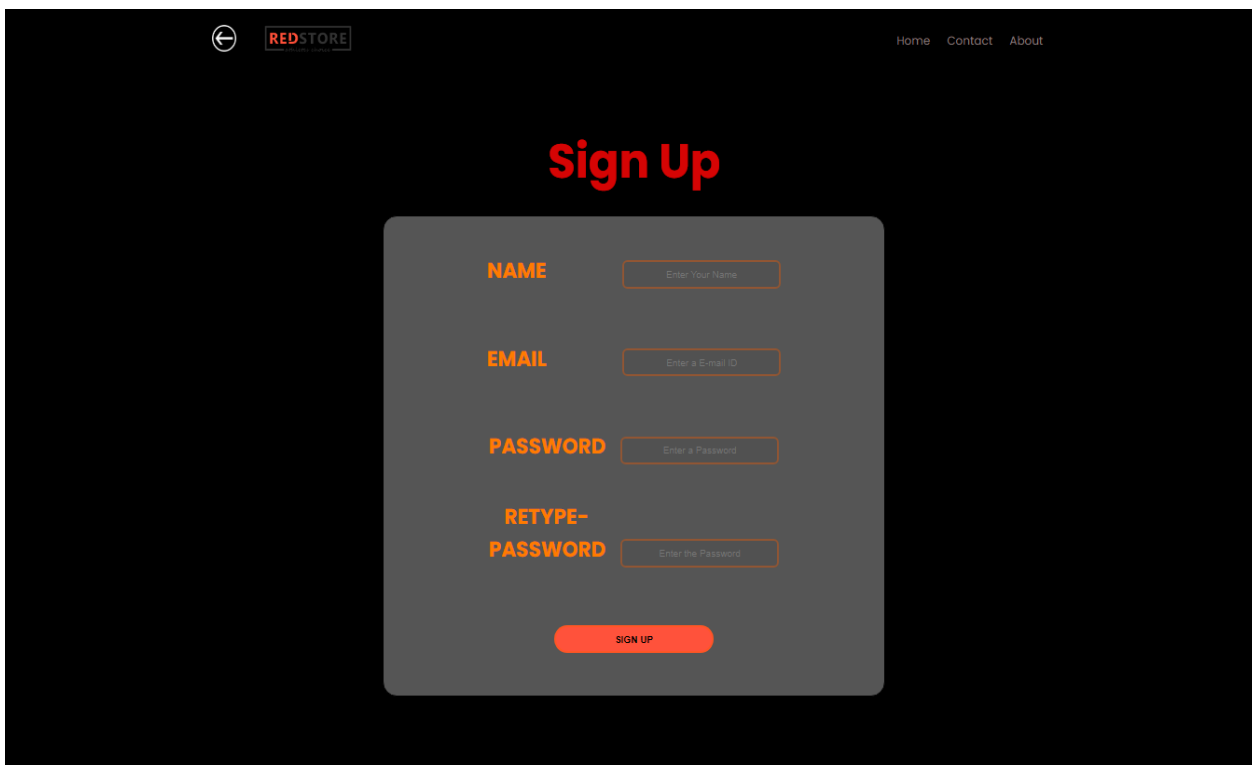
Useful Links
[Coupons](#)
[Blog Post](#)
[Return Policy](#)

Useful Links
[Facebook](#)
[Instagram](#)
[Twitter](#)

Fig 5.2 LOGIN PAGE

5.3SIGN UP

If a user doesn't have an account on the website, User can use a component named create new account available in the login page. When the user clicks on that he will be redirected to the signup page. In sign up he should fill up his email id, password and phone number. These inputs will be validated.



← REDSTORE Home Contact About

Sign Up

NAME

EMAIL

PASSWORD

RETYPE-PASSWORD

SIGN UP

Fig 5.3 SIGN UP

5.4EXPLORE PAGE

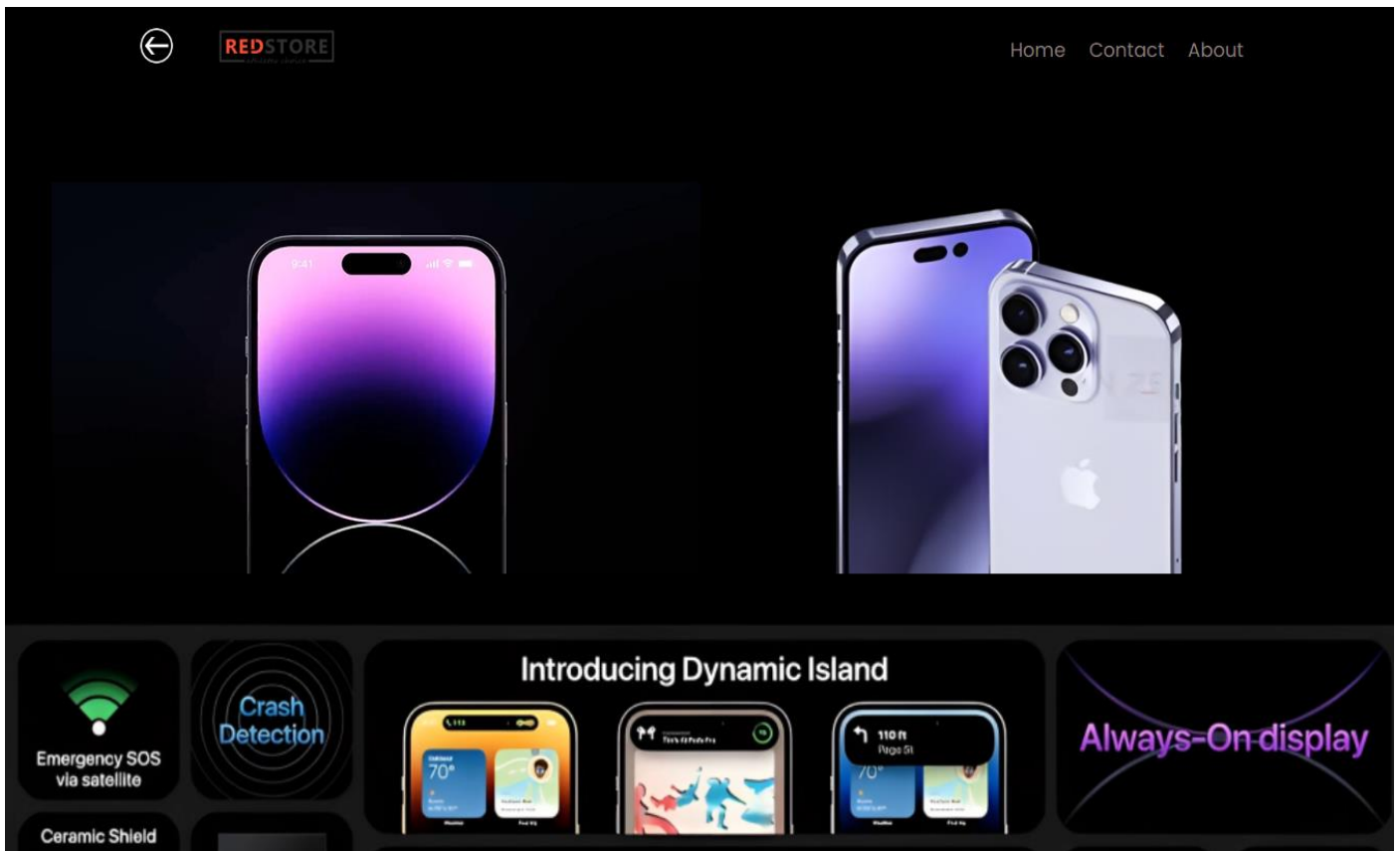


Fig 5. EXPLORE PAGE

5.5PRODUCT PAGE

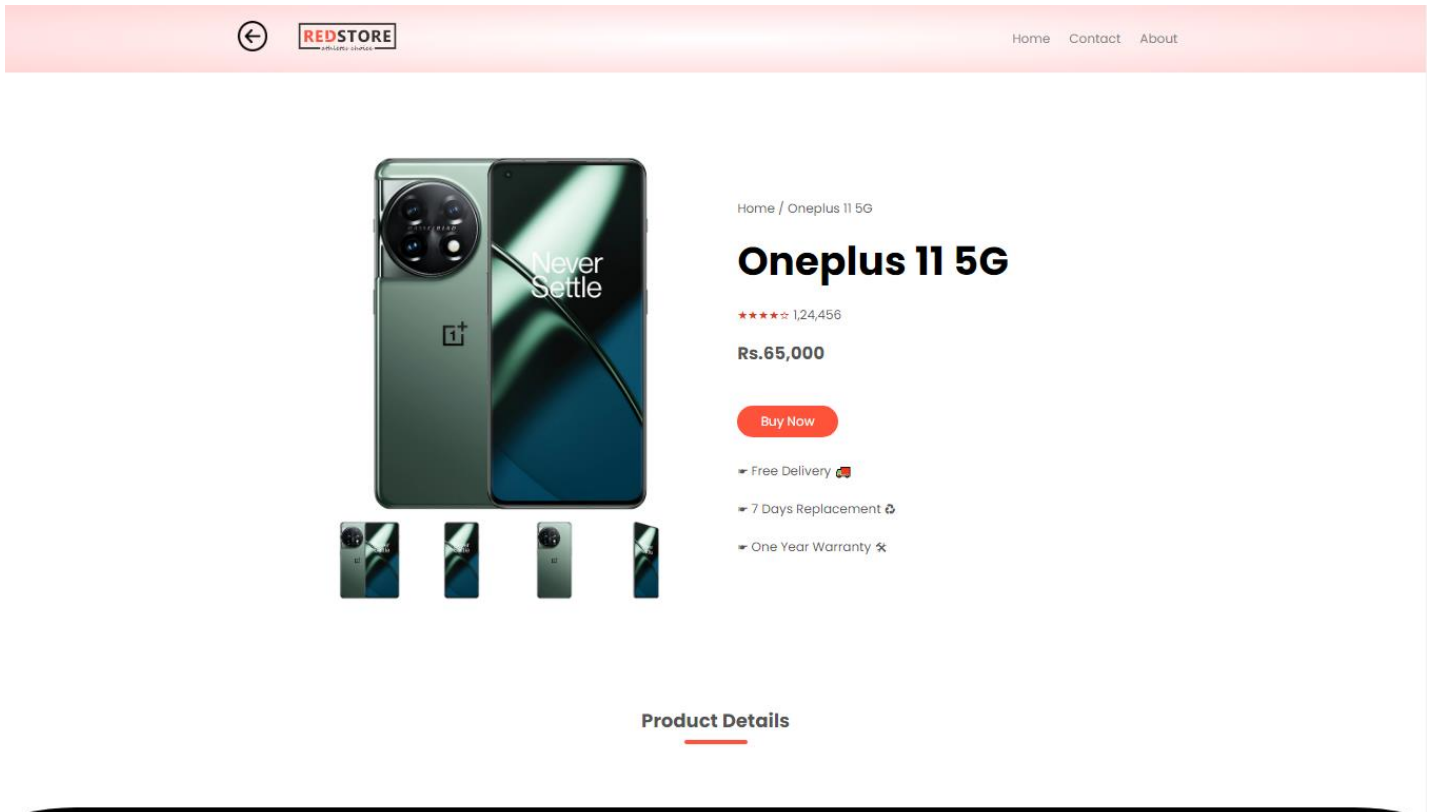
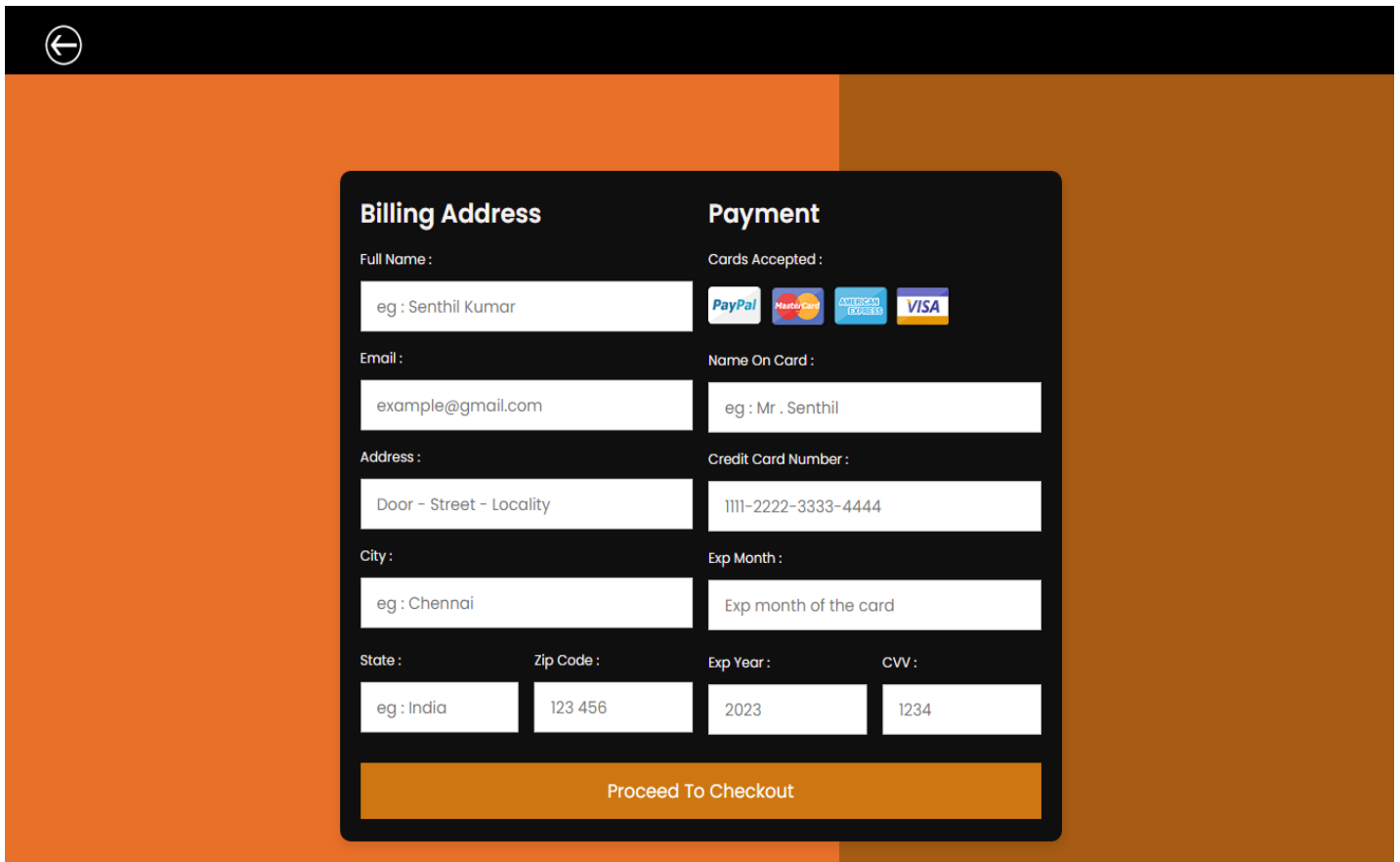


Fig 5.6 PRODUCT PAGE

5.7 PAYMENT PAGE



The image shows a payment page with a dark blue header containing a back arrow icon. The main content area has a light blue background. A white form is centered, divided into two columns: 'Billing Address' and 'Payment'.

Billing Address

Full Name :
eg : Senthil Kumar

Email :
example@gmail.com

Address :
Door - Street - Locality

City :
eg : Chennai

State :
eg : India

Zip Code :
123 456

Payment

Cards Accepted :
PayPal, MasterCard, AMERICAN EXPRESS, VISA

Name On Card :
eg : Mr . Senthil

Credit Card Number :
1111-2222-3333-4444

Exp Month :
Exp month of the card

Exp Year :
2023

CVV :
1234

[Proceed To Checkout](#)

Fig 5.7 PAYMENT PAGE

5.8 PAYMENT SUCCESSFUL PAGE

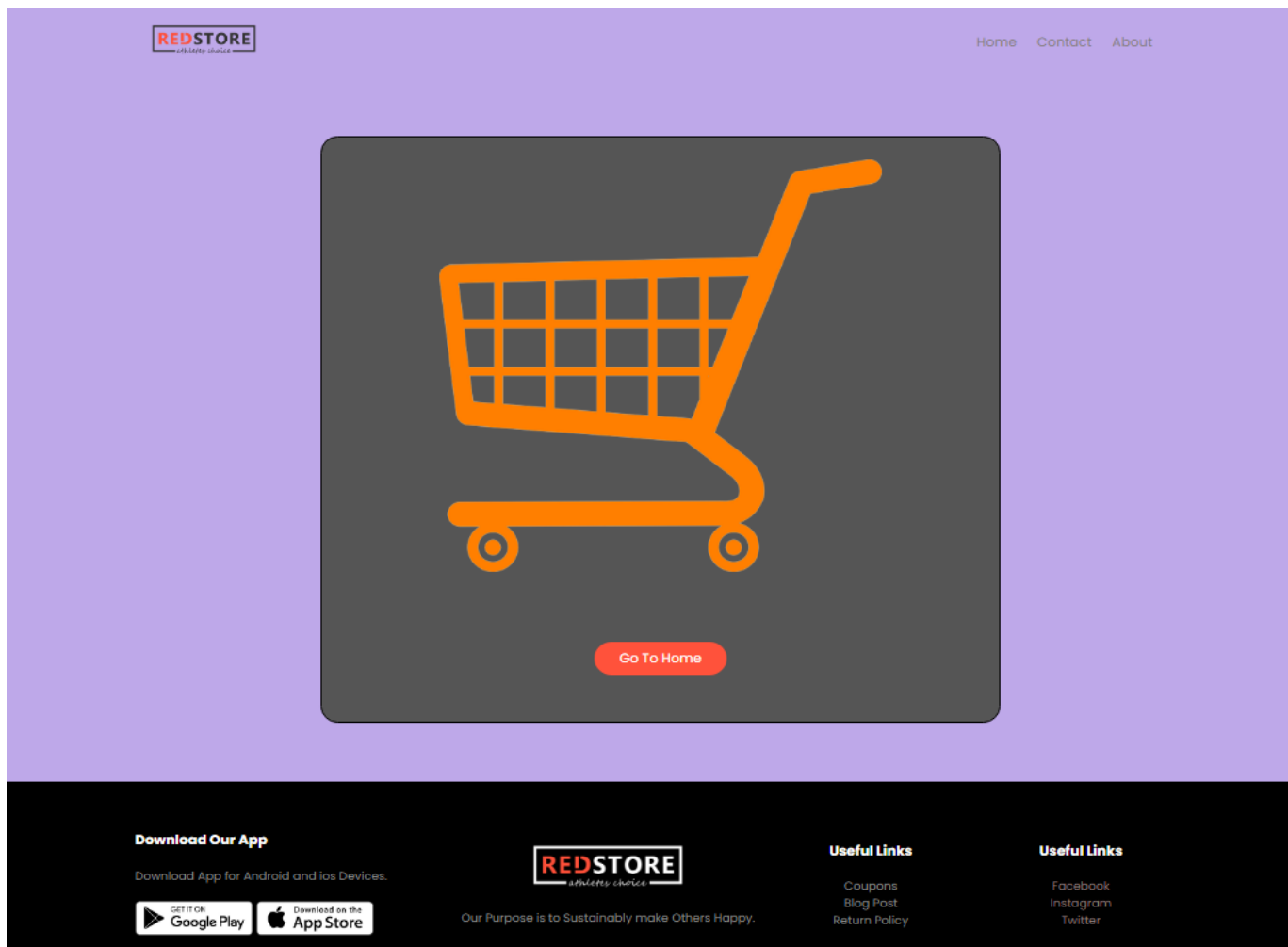
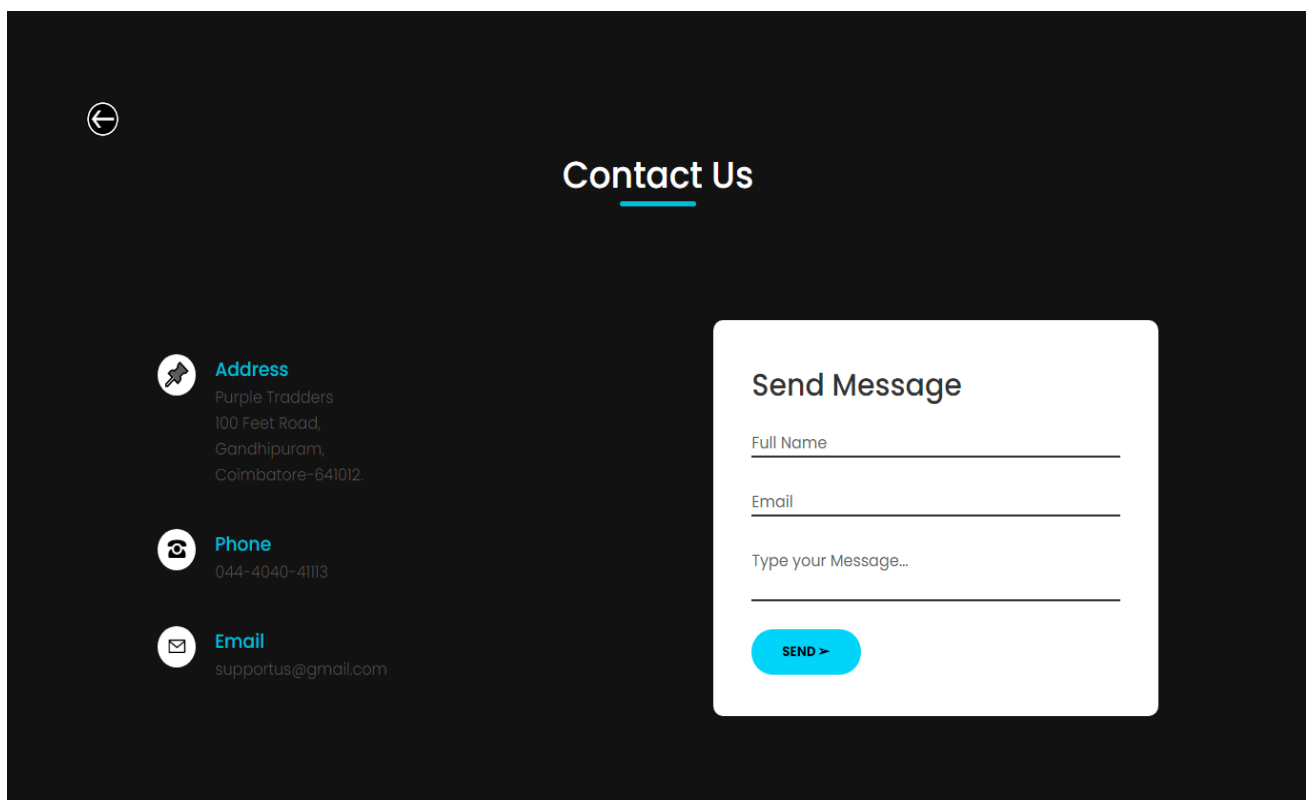


Fig 5.8 PAYMENT SUCCESSFUL PAGE

5.9 CONTACT PAGE

A comment form is a way to collect opinions about my website service. The goal is to gain a better understanding of the overall customer experience so that I can identify areas for improvement. Also, the customers can ask their questions/queries in this page).

The image shows a dark-themed contact page. At the top left is a white back arrow icon. The title 'Contact Us' is centered in white, with 'Contact' underlined in blue. On the left, there are three contact methods: 'Address' with a location pin icon, 'Phone' with a phone icon, and 'Email' with an envelope icon. Each method is followed by its respective details. On the right, there is a white rounded rectangle containing a 'Send Message' section with three input fields (Full Name, Email, and a message field) and a blue 'SEND >' button.

←

Contact Us

Address
Purple Tradders
100 Feet Road,
Gandhipuram,
Coimbatore-641012.

Phone
044-4040-4113

Email
supportus@gmail.com

Send Message

Full Name

Email

Type your Message...

SEND >

Fig 5.9 CONTACT PAGE

5.10 ABOUT

This page is a subpage of comment page. Once the customer filled the comment form and clicks post comment button, this Thank you page displays.

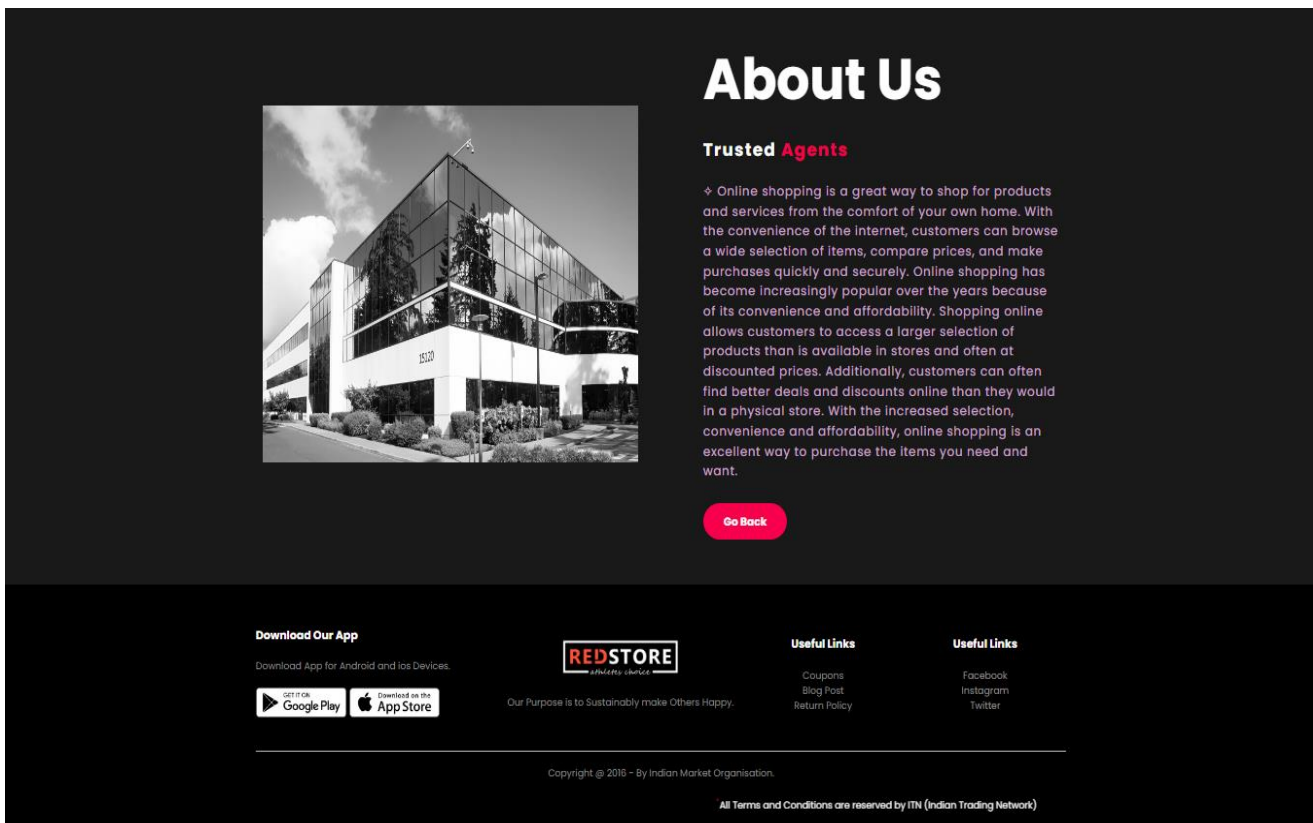


Fig 5.10 ABOUT PAGE

CODING

Home:

```
<!DOCTYPE html>
<html>
<head>
  <title>My Shopping Website</title>
  <meta charset="UTF-8">
  <meta name="viewport" content="width=device-width, initial-scale=1.0">
  <meta name="viewport" content="width=device-width, initial-scale=1.0">
  <link rel="stylesheet" href="style.css">
  <link rel="preconnect" href="https://fonts.googleapis.com">
  <link rel="preconnect" href="https://fonts.gstatic.com" crossorigin>
  <link href="https://fonts.googleapis.com/css2?family=Poppins:wght@300;400;500;600;700&display=swap"
rel="stylesheet">
</head>

<body>
  <div class="header">
    <div class="container">
      <div class="navbar">
        <div class="logo">
          
        </div>
        <nav>
          <ul id="MenuItems">
            <li><a href="about.html">About</a></li>
            <li><a href="contact.html">Contact</a></li>
            <li><a href="Login.html">Account</a></li>
          </ul>
        </nav>
        
      </div>
      <div class="row">
        <div class="col-2">
          <h1> Give a look <span style="color: red;"> &nbsp; ;</span><br>Newly Launched <span style="color:
red;">i</span>Phone!</h1>
          <p>Sales Starts Soon...</p>
          <a href="i-explore.html" class="btn">Explore Now &#8594</a>
        </div>
        <div class="col-2">
          
        </div>
      </div>
    </div>
  </div>

  <!-------featured categories----->
  <div class="categories">
```

```

<div class="small-container">
<div class="row">
  <div class="col-3">
    
  </div>
  <div class="col-3">
    
  </div>
  <div class="col-3">
    
  </div>
</div>
</div>
</div>
</div>

```

```

<!-------featured products----->
<div class="small-container">
  <h2 class="title">Featured Products</h2>
  <div class="row">
    <div class="col-4">
      <a href="product1.html"></a>
      <h4>Oneplus 11 5G</h4>
      <p><span>#9733;#9733;#9733;#9733;#9734;</span></p>
      <p>Rs.65,000</p>
    </div>
    <div class="col-4">
      <a href="product2.html"></a>
      <h4>Nothing Phone 1</h4>
      <p><span>#9733;#9733;#9733;#9734;#9734;</span></p>
      <p>Rs.32,000</p>
    </div>
    <div class="col-4">
      <a href="product3.html"></a>
      <h4>Samsung S23 Ultra</h4>
      <p><span>#9733;#9733;#9733;#9733;#9733;</span></p>
      <p>Rs.80,000</p>
    </div>
    <div class="col-4">
      <a href="product4.html"></a>
      <h4>Xiaomi 12 Pro 5G</h4>
      <p><span>#9733;#9733;#9733;#9733;#9734;</span></p>
      <p>Rs.23,500</p>
    </div>
  </div>
</div>

```

```

<!-------Latest Prooduts----->
<h2 class="title">Latest Prooduts</h2>
<div class="row">
  <div class="col-4">
    <a href="product5.html"></a>
    <h4>LAVA Blaze 5G</h4>
    <p><span>#9733;#9733;#9733;#9734;#9734;</span></p>
    <p>Rs.16,600</p>
  </div>
</div>

```

```

</div>
<div class="col-4">
  <a href="product6.html"></a>
  <h4>Iqoo 11 5G</h4>
  <p><span>&#9733;&#9733;&#9733;&#9733;</span></p>
  <p>Rs.58,000</p>
</div>
<div class="col-4">
  <a href="product7.html"></a>
  <h4>Realme 10</h4>
  <p><span>&#9733;&#9733;&#9733;&#9734;</span></p>
  <p>Rs.19,000</p>
</div>
<div class="col-4">
  <a href="product8.html"></a>
  <h4>Asus ROG 4</h4>
  <p><span>&#9733;&#9733;&#9733;&#9733;&#9734;</span></p>
  <p>Rs.56,000</p>
</div>
</div>
<div class="row">
  <div class="col-4">
    <a href="product9.html"></a>
    <h4>Nokia G60 5G</h4>
    <p><span>&#9733;&#9733;&#9733;&#9734;&#9734;</span></p>
    <p>Rs.22,000</p>
  </div>
  <div class="col-4">
    <a href="product10.html"></a>
    <h4>Oppo A78 5G</h4>
    <p><span>&#9733;&#9733;&#9733;&#9734;&#9734;</span></p>
    <p>Rs.23,000</p>
  </div>
  <div class="col-4">
    <a href="product11.html"></a>
    <h4>Tecno POVO 3</h4>
    <p><span>&#9733;&#9733;&#9734;&#9734;&#9734;</span></p>
    <p>Rs.14,000</p>
  </div>
  <div class="col-4">
    <a href="product12.html"></a>
    <h4>Oppo A77s</h4>
    <p><span>&#9733;&#9733;&#9733;&#9733;&#9734;</span></p>
    <p>Rs.19,000</p>
  </div>
</div>
</div>
</div>
<!-------offer----->
<div class="offer">
  <div class="small-container">
    <div class="row">
      <div class="col-2">
        

```



```

</div>
<div class="col-2">
  <p>Exclusively Available on RedDealzz</p>
  <h1>Apple Watch <span style="color: red;"> Ultra</span></h1>
  <small>The Apple Watch Ultra is a unique and fully loaded of features</small><br>
  <a href="product-watch.html" class="btn">Buy Now &#8594;</a>
</div>
</div>
</div>
</div>

```

```

<!--testimonial-->
<div class="testimonial">
  <div class="small-container">
    <div class="row">
      <div class="col-3">
        <p style="font-size:2rem;"><img alt="User 1 profile picture" data-bbox="328 365 348 382"/></p>
        <p>I recently purchased a smartphone from this online shopping website. I was pleasantly surprised by the wide selection of products on offer and the user-friendly website.</p>
        <p><span>&#9733;&#9733;&#9733;&#9733;&#9734;</span></p>
        
        <h3>Qweendelin</h3>
      </div>
      <div class="col-3">
        <p style="font-size:2rem;"><img alt="User 2 profile picture" data-bbox="328 495 348 512"/></p>
        <p>It was easy to navigate and I was able to find exactly what I was looking for in no time. The smartphone was shipped within a few days and arrived in perfect condition.</p>
        <p><span>&#9733;&#9733;&#9733;&#9733;&#9733;</span></p>
        
        <h3>Max Tennison</h3>
      </div><div class="col-3">
        <p style="font-size:2rem;"><img alt="User 3 profile picture" data-bbox="328 608 348 625"/></p>
        <p>The ordering process was straight forward and secure. I was able to pay using my credit card and the transaction was completed quickly and safely.</p>
        <p><span>&#9733;&#9733;&#9733;&#9733;&#9734;</span></p>
        
        <h3>Emma Jackson</h3>
      </div>
    </div>
  </div>
</div>

```

```

<!--brands-->
<div class="brands">
  <div class="small-container">
    <div class="row">
      <div class="col-5">
        <a href="https://www.apple.com/in/?afid=p238%7Cs8Vs8GkTq-dc_mt看id_187079nc38483_pcri看d_645364328155_pgrid_112258962467_pntwk_g_pchan__pexid__&cid=aos-IN-kwgo-brand--slid---product-"></a>
      </div>
      <div class="col-5">
        <a href="https://www.samsung.com/in/offer/online/samsung-fest/mobiles/"></a>
      </div>
    </div>
  </div>

```

```

</div>
<div class="col-5">
  <a href="https://www.oneplus.in/"></a>
</div>
<div class="col-5">
  <a href="https://www.vivo.com/in"></a>
</div>
<div class="col-5">
  <a href="https://www.oppo.com/in/?gclid=Cj0KCQiAxbefBhDfARIsAL4XLRq0-
JNusZ2VLvqCt5wCx6rGwoLKQ3eWA1Gq1RE9XUYJpT9O9mtnx1EaAg_1EALw_wcB"></a>
</div>
</div>
</div>
</div>
</div>

<!-------footer----->
<div class="footer">
  <div class="container">
    <div class="row">
      <div class="footer-col-1">
        <h3>Download Our App</h3>
        <p>Download App for Android and ios Devices.</p>
        <div class="app-logo">
          <a
href="https://play.google.com/store/games?utm_source=apac_med&utm_medium=hasem&utm_content=Oct0121&utm
_campaign=Evergreen&pcampaignid=MKT-EDR-apac-in-1003227-med-hasem-py-Evergreen-Oct0121-
Text_Search_BKWS-
BKWS%7CONSEM_kwid_43700065205026415_creativeid_535350509927_device_c&gclid=Cj0KCQiA6LyfBhC3AR
IsAG4gkF9d_yNGSOeO-
NXf1LtXQmB9xshFwRCxF_cLhhH6v9vLuEPI7ncJDoaAuHDEALw_wcB&gclsrc=aw.ds"></a>
          <a href="https://www.apple.com/in/app-store/"></a>
        </div>
      </div>
      <div class="footer-col-2">
        
        <p>Our Purpose is to Sustainably make Others Happy.</p>
      </div>
      <div class="footer-col-3">
        <h3>Useful Links</h3>
        <ul>
          <li>Coupons</li>
          <li>Blog Post</li>
          <li>Return Policy</li>
        </ul>
      </div>
      <div class="footer-col-4">
        <h3>Useful Links</h3>
        <ul>
          <a href="https://www.facebook.com/login/"><li>Facebook</li></a>
          <a href="https://www.instagram.com/"><li>Instagram</li></a>
          <a

```

href="https://twitter.com/i/flow/login?input_flow_data=%7B%22requested_variant%22%3A%22eyJmYXNlIjoieW4ifQ%3D%3D%22%7D">Twitter

</div>

</div>

<hr>

<p class="copyright">Copyright @ 2016 - By Indian Market Organisation.</p>

<marquee><p style="color:rgb(255, 255, 255)">^{*}All Terms and Conditions are reserved by ITN (Indian Trading Network)</p></marquee>

</div>

</div>

<!--js for menu-->

<script>

var MenuItems = document.getElementById("MenuItems");

MenuItems.style.maxHeight = "0px";

function menutoggle(){

if(MenuItems.style.maxHeight == "0px")

{

MenuItems.style.maxHeight = "200px";

}

else

{

MenuItems.style.maxHeight = "0px";

}

}

</script>

</body>

</html>

Login:

```
<!DOCTYPE html>
<html>
<head>
  <title>Product</title>
  <meta charset="UTF-8">
  <meta name="viewport" content="width=device-width, initial-scale=1.0">
  <meta name="viewport" content="width=device-width, initial-scale=1.0">
  <link rel="stylesheet" href="style.css">
  <link rel="preconnect" href="https://fonts.googleapis.com">
  <link rel="preconnect" href="https://fonts.gstatic.com" crossorigin>
  <link href="https://fonts.googleapis.com/css2?family=Poppins:wght@300;400;500;600;700&display=swap"
rel="stylesheet">
</head>
<body style="background-color: rgb(0, 0, 0);">

  <!------- <div class="header">----->
  <div class="container">
    <div class="navbar">
      <div class="logo">
        <a href="main.html"></a> &nbsp; &nbsp; &nbsp; &nbsp;
        
      </div>
      <nav>
        <ul id="MenuItems">
          <li><a href="main.html">Home</a></li>
          <li><a href="contact.html">Contact</a></li>
          <li><a href="about.html">About</a></li>
        </ul>
      </nav>
      
    </div>
  </div>
  <!-------</div>----->
  <br><br><br>

  <!-------sign in----->
  <center>
    <p style="color:rgba(253, 5, 5, 0.863);font-weight:bold;font-size:4rem;">
      Sign In
    </p><br>
    <form action="payment.html">
    <div class="datacontainer">
    <br>
```



```

        </ul>
    </div>
</div>
<hr>
<p class="copyright">Copyright 2016 - By Indian Market Organisation.</p> <br>
<marquee><p style="color:rgb(255, 255, 255)"><sup style="color:red">*</sup>All Terms and Conditions are
reserved by ITN (Indian Trading Network)</p></marquee><br>
</div>
</div>

<!-------js for menu----->
<script>
    var MenuItems = document.getElementById("MenuItems");

    MenuItems.style.maxHeight = "0px";

    function menutoggle(){
        if(MenuItems.style.maxHeight == "0px")
        {
            MenuItems.style.maxHeight = "200px";
        }
        else
        {
            MenuItems.style.maxHeight = "0px";
        }
    }
</script>
</body>
</html>

```

Sign up page:

```
<!DOCTYPE html>
<html>
<head>
  <title>Product</title>
  <meta charset="UTF-8">
  <meta name="viewport" content="width=device-width, initial-scale=1.0">
  <meta name="viewport" content="width=device-width, initial-scale=1.0">
  <link rel="stylesheet" href="style.css">
  <link rel="preconnect" href="https://fonts.googleapis.com">
  <link rel="preconnect" href="https://fonts.gstatic.com" crossorigin>
  <link
href="https://fonts.googleapis.com/css2?family=Poppins:wght@300;400;500;600;700&display=swap"
rel="stylesheet">
</head>
<body style="background-color: rgb(0, 0, 0);">

  <!-- <div class="header">----->
  <div class="container">
    <div class="navbar">
      <div class="logo">
        <a href="Login.html"></a> &nbsp; &nbsp; &nbsp;
&nbsp; &nbsp; &nbsp;
        
      </div>
      <nav>
        <ul id="MenuItems">
          <li><a href="main.html">Home</a></li>
          <li><a href="contact.html">Contact</a></li>
          <li><a href="about.html">About</a></li>
        </ul>
      </nav>
      
    </div>
  </div>
  <!-- </div>----->
```


BKWS%7CONSEM_kwid_43700065205026415_creativeid_535350509927_device_c&gclid=Cj0KCQiA6LyfBhC3ARIsAG4gkF9d_yNGSOeO-NXf1LtXQmB9xshFwRCxfF_cLhhH6v9vLuEP17ncJDoaAuHDEALw_wcB&gclsrc=aw.ds">

</div>

</div>

<div class="footer-col-2">

<p>Our Purpose is to Sustainably make Others Happy.</p>

</div>

<div class="footer-col-3">

<h3>Useful Links</h3>

Coupons

Blog Post

Return Policy

</div>

<div class="footer-col-4">

<h3>Useful Links</h3>

Facebook

Instagram

Twitter

</div>

</div>

<hr>

<p class="copyright">Copyright 2016 - By Indian Market Organisation.</p>

<marquee><p style="color:rgb(255, 255, 255)">^{*}All Terms and Conditions are reserved by ITN (Indian Trading Network)</p></marquee>

</div>

</div>

<!-----js for menu----->

<script>

var MenuItems = document.getElementById("MenuItems");

MenuItems.style.maxHeight = "0px";

function menutoggle(){

if(MenuItems.style.maxHeight == "0px")

{

```

        MenuItems.style.maxHeight = "200px";
    }
    else
    {
        MenuItems.style.maxHeight = "0px";
    }
}
</script>
</body>
</html>

```

Explore page:

```

<!DOCTYPE html>
<html>
<head>
  <title>Product</title>
  <meta charset="UTF-8">
  <meta name="viewport" content="width=device-width, initial-scale=1.0">
  <meta name="viewport" content="width=device-width, initial-scale=1.0">
  <link rel="stylesheet" href="style.css">
  <link rel="preconnect" href="https://fonts.googleapis.com">
  <link rel="preconnect" href="https://fonts.gstatic.com" crossorigin>
  <link
href="https://fonts.googleapis.com/css2?family=Poppins:wght@300;400;500;600;700&display=swap"
rel="stylesheet">
</head>
<body style="background-color: rgb(0, 0, 0);">

  <!-- <div class="header">----->
  <div class="container">
    <div class="navbar">
      <div class="logo">
        <a href="main.html"></a> &nbsp; &nbsp;
&nbsp; &nbsp; &nbsp;
        
      </div>
      <nav>
        <ul id="MenuItems">
          <li><a href="main.html">Home</a></li>
          <li><a href="contact.html">Contact</a></li>
          <li><a href="about.html">About</a></li>
        </ul>
      </nav>
      

```

```

</div>
</div>
<!--</div>-->
<br><br><br>

<video autoplay="" controls="" loop="" width="50%">
  <source src="images/video.mp4" type="video/mp4">
</video>

<br><br><br><br>

<br><br><br><br>
<br><br><br><br><br><br><br><br>
<br><br><br><br><br>

<!--<-----footer-->

<div class="footer">
  <div class="container">
    <div class="row">
      <div class="footer-col-1">
        <h3>Download Our App</h3>
        <p>Download App for Android and ios Devices.</p>
        <div class="app-logo">
          <a
href="https://play.google.com/store/games?utm_source=apac_med&utm_medium=hasem&utm_content=Oct0121&utm_campaign=Evergreen&pcampaignid=MKT-EDR-apac-in-1003227-med-hasem-py-Evergreen-Oct0121-Text_Search_BKWS-BKWS%7CONSEM_kwid_43700065205026415_creativeid_535350509927_device_c&gclid=Cj0KCQiA6LyfBhC3ARIsAG4gkF9d_yNGSOeO-NXf1LtXQmB9xshFwRCxF_cLhhH6v9vLuEP17ncJDoaAuHDEALw_wcB&gclsrc=aw.ds"></a>
          <a href="https://www.apple.com/in/app-store/"></a>
        </div>
      </div>
      <div class="footer-col-2">
        
        <p>Our Purpose is to Sustainably make Others Happy.</p>
      </div>
      <div class="footer-col-3">
        <h3>Useful Links</h3>
        <ul>
          <li>Coupons</li>
          <li>Blog Post</li>
          <li>Return Policy</li>

```

```

    </ul>
</div>
<div class="footer-col-4">
    <h3>Useful Links</h3>
    <ul>
        <a href="https://www.facebook.com/login/"><li>Facebook</li></a>
        <a href="https://www.instagram.com/"><li>Instagram</li></a>
        <a
href="https://twitter.com/i/flow/login?input_flow_data=%7B%22requested_variant%22%3A%22eyJzYW5nIjoiZW4ifQ%3D%3D%22%7D"><li>Twitter</li></a>
    </ul>
</div>
</div>
<hr>
<p class="copyright">Copyright 2016 - By Indian Market Organisation.</p> <br>
<marquee><p style="color:rgb(255, 255, 255)"><sup style="color:red">*</sup>All Terms and
Conditions are reserved by ITN (Indian Trading Network)</p></marquee><br>
</div>
</div>

<!-------js for menu----->
<script>
    var MenuItems = document.getElementById("MenuItems");

    MenuItems.style.maxHeight = "0px";

    function menutoggle(){
        if(MenuItems.style.maxHeight == "0px")
        {
            MenuItems.style.maxHeight = "200px";
        }
        else
        {
            MenuItems.style.maxHeight = "0px";
        }
    }
</script>
</body>
</html>

```

Product Page:

```
<!DOCTYPE html>
<html>
<head>
  <title>Product 1</title>
  <meta charset="UTF-8">
  <meta name="viewport" content="width=device-width, initial-scale=1.0">
  <meta name="viewport" content="width=device-width, initial-scale=1.0">
  <link rel="stylesheet" href="style.css">
  <link rel="preconnect" href="https://fonts.googleapis.com">
  <link rel="preconnect" href="https://fonts.gstatic.com" crossorigin>
  <link
href="https://fonts.googleapis.com/css2?family=Poppins:wght@300;400;500;600;700&display=swap"
  " rel="stylesheet">
</head>

<body>
  <div class="header">
    <div class="container">
      <div class="navbar">
        <div class="logo">
          <a href="main.html"></a> &nbsp; &nbsp; &nbsp;
&nbsp;
          
        </div>
        <nav>
          <ul id="MenuItems">
            <li><a href="main.html">Home</a></li>
            <li><a href="contact.html">Contact</a></li>
            <li><a href="about.html">About</a></li>
          </ul>
        </nav>
        
      </div>
    </div>
  </div>

  <!-------single product----->
  <div class="small-container single-product">
    <div class="row">
```

```

<div class="col-2">
  

  <div class="small-img-row">
    <div class="small-img-col">
      
    </div>
    <div class="small-img-col">
      
    </div>
    <div class="small-img-col">
      
    </div>
    <div class="small-img-col">
      
    </div>
  </div>
</div>
<div class="col-2">
  <p>Home / Oneplus 11 5G</p>
  <h1>Oneplus 11 5G</h1>
  <p><span>₹1,24,456</span></p>
  <h4>Rs.65,000</h4>
  <a href="Login.html" class="btn">Buy Now</a>
  <p>₹755; Free Delivery 🚚 <br><br> ₹755; 7 Days Replacement ₹851;
<br><br> ₹755; One Year Warranty ✖</p>
</div>
</div>
<br><br><br><br>
<div class="info">
  <h2 class="title">Product Details</h2>
  <p>Brand    OnePlus <br>
  <span style="color: rgba(255, 68, 0, 0.836);">Model Name :   OnePlus 11
5G<br>
  <span style="color: rgba(255, 68, 0, 0.836);">Network Service Provider :
  Unlocked for All Carriers<br>
  <span style="color: rgba(255, 68, 0, 0.836);">OS : OxygenOS<br>
  <span style="color: rgba(255, 68, 0, 0.836);">Cellular Technology : 5G, 4G
LTE<br>
  <span style="color: rgba(255, 68, 0, 0.836);">Camera: 50MP Main Camera with
Sony IMX890 (OIS supported), 48MP Ultrawide Camera with Sony IMX581 (FOV: 115 degree) and
32MP Telephoto lens with Sony IMX709 (2X Optical Zoom); 16MP Front (Selfie) Camera with EIS
support<br>
  <span style="color: rgba(255, 68, 0, 0.836);">Display: 6.7 Inches; 120 Hz

```

AMOLED QHD Display with Corning Gorilla Glass Victus; Resolution: 3216 X 1440 pixels; HDR 10+, sRGB, 10-bit Color Depth, PWM + DC dimming

 #10172; Operating System: OxygenOS based on Android 13

 #10172; Processor: Snapdragon 8 Gen 2 Mobile Platform

 #10172; Hardware Type : 16GB LPDDR5X RAM, 256GB UFS4.0 Storage

 #10172; Battery & Charging: 5000 mAh with 100W SUPERVOOC

 #10172; Fingerprint: In-Display Fingerprint Sensor</p>
</div>

<center>
Go Back
</center>
<!-------footer----->
<div class="footer">
<div class="container">
<div class="row">
<div class="footer-col-1">
<h3>Download Our App</h3>
<p>Download App for Android and ios Devices.</p>
<div class="app-logo">

</div>
</div>
<div class="footer-col-2">

<p>Our Purpose is to Sustainably make Others Happy. </p>
</div>
<div class="footer-col-3">
<h3>Useful Links</h3>

Coupons
Blog Post
Return Policy

```

    </ul>
</div>
<div class="footer-col-4">
    <h3>Useful Links</h3>
    <ul>
        <a href="https://www.facebook.com/login/"><li>Facebook</li></a>
        <a href="https://www.instagram.com/"><li>Instagram</li></a>
        <a
href="https://twitter.com/i/flow/login?input_flow_data=%7B%22requested_variant%22%3A%22eyJzYW5nIjoizW4ifQ%3D%3D%22%7D"><li>Twitter</li></a>
    </ul>
</div>
</div>
<hr>
<p class="copyright">Copyright @ 2016 - By Indian Market Organisation.</p> <br>
<marquee><p style="color:rgb(255, 255, 255)"><sup style="color:red">*</sup>All Terms and
Conditions are reserved by ITN (Indian Trading Network)</p></marquee><br>
</div>
</div>

<!-------js for menu----->
<script>
    var MenuItems = document.getElementById("MenuItems");

    MenuItems.style.maxHeight = "0px";

    function menutoggle(){
        if(MenuItems.style.maxHeight == "0px")
        {
            MenuItems.style.maxHeight = "200px";
        }
        else
        {
            MenuItems.style.maxHeight = "0px";
        }
    }
</script>

<!-------js for sub image----->
<script>
    var ProductImg = document.getElementById("ProductImg");
    var SmallImg = document.getElementsByClassName("small-img");

    SmallImg[0].onclick = function()
    {

```



```
        ProductImg.src = SmallImg[0].src;
    }
    SmallImg[1].onclick = function()
    {
        ProductImg.src = SmallImg[1].src;
    }
    SmallImg[2].onclick = function()
    {
        ProductImg.src = SmallImg[2].src;
    }
    SmallImg[3].onclick = function()
    {
        ProductImg.src = SmallImg[3].src;
    }
</script>
</body>
</html>
```

Payment Page:

```
<!DOCTYPE html>
<html lang="en">
<head>
  <meta charset="UTF-8">
  <meta http-equiv="X-UA-Compatible" content="IE=edge">
  <meta name="viewport" content="width=device-width, initial-scale=1.0">
  <link rel="stylesheet" href="payment-style.css">
</head>
<body>
  <div class="margin-top">
    <a href="main.html"></a>
  </div>
  <div class="container">
    <form action="ordered.html">
      <div class="row">
        <div class="col">
          <h3 class="title">billing address</h3>
          <div class="inputBox">
            <span>full name :</span>
            <input type="text" placeholder="eg : Senthil Kumar" required>
          </div>
          <div class="inputBox">
            <span>email :</span>
            <input type="email" placeholder="example@gmail.com" required>
          </div>
          <div class="inputBox">
            <span>address :</span>
            <input type="text" placeholder="Door - Street - Locality" required>
          </div>
          <div class="inputBox">
            <span>city :</span>
            <input type="text" placeholder="eg : Chennai" required>
          </div>
          <div class="flex">
            <div class="inputBox">
```

```

        <span>state :</span>
        <input type="text" placeholder="eg : India" required>
    </div>
    <div class="inputBox">
        <span>zip code :</span>
        <input type="text" placeholder="123 456" required>
    </div>
</div>
<div class="col">
    <h3 class="title">payment</h3>
    <div class="inputBox">
        <span>cards accepted :</span>
        
    </div>
    <div class="inputBox">
        <span>name on card :</span>
        <input type="text" placeholder="eg : Mr . Senthil" required>
    </div>
    <div class="inputBox">
        <span>credit card number :</span>
        <input type="number" placeholder="1111-2222-3333-4444" required>
    </div>
    <div class="inputBox">
        <span>exp month :</span>
        <input type="text" placeholder="Exp month of the card" required>
    </div>

    <div class="flex">
        <div class="inputBox">
            <span>exp year :</span>
            <input type="number" placeholder="2023" required>
        </div>
        <div class="inputBox">
            <span>CVV :</span>
            <input type="text" placeholder="1234" required>
        </div>
    </div>

</div>

</div>

<input type="submit" value="proceed to checkout" class="submit-btn">

```

```
</form>

</div>

</body>
</html>
```

Payment Successful page:

```
<!DOCTYPE html>
<html>
<head>
  <title>Product</title>
  <meta charset="UTF-8">
  <meta name="viewport" content="width=device-width, initial-scale=1.0">
  <meta name="viewport" content="width=device-width, initial-scale=1.0">
  <link rel="stylesheet" href="style.css">
  <link rel="preconnect" href="https://fonts.googleapis.com">
  <link rel="preconnect" href="https://fonts.gstatic.com" crossorigin>
  <link
href="https://fonts.googleapis.com/css2?family=Poppins:wght@300;400;500;600;700&display=swap"
rel="stylesheet">
</head>

<body style="background-color: #9470db9a">
  <!-- <div class="header">----->
  <div class="container">
    <div class="navbar">
      <div class="logo">
        
      </div>
      <nav>
        <ul id="MenuItems">
          <li><a href="main.html">Home</a></li>
          <li><a href="contact.html">Contact</a></li>
          <li><a href="about.html">About</a></li>
        </ul>
      </nav>
      
    </div>
  </div>
  <!--</div>----->
```

```

<br><br><br>
<!--sign in-->
<center>
<div class="datacontainer">
  
  <p>Your Order has been placed.<br>Delivery Details has been sent to your E-mail.</p>
  <a href="payment.html" class="btn">Go To Home</a>
</div>
</center>
<br><br><br>
<!--footer-->
<div class="footer">
  <div class="container">
    <div class="row">
      <div class="footer-col-1">
        <h3>Download Our App</h3>
        <p>Download App for Android and ios Devices.</p>
        <div class="app-logo">
          <a
href="https://play.google.com/store/games?utm_source=apac_med&utm_medium=hasem&utm_content=Oct0121&utm_campaign=Evergreen&pcampaignid=MKT-EDR-apac-in-1003227-med-hasem-py-Evergreen-Oct0121-Text_Search_BKWS-BKWS%7CONSEM_kwid_43700065205026415_creativeid_535350509927_device_c&gclid=Cj0KCQiA6LyfBhC3ARIsAG4gkF9d_yNGSOeO-NXf1LtXQmB9xshFwRCxF_cLhhH6v9vLuEP17ncJDoaAuHDEALw_wcB&gclsrc=aw.ds"></a>
          <a href="https://www.apple.com/in/app-store/"></a>
        </div>
      </div>
      <div class="footer-col-2">
        
        <p>Our Purpose is to Sustainably make Others Happy.</p>
      </div>
      <div class="footer-col-3">
        <h3>Useful Links</h3>
        <ul>
          <li>Coupons</li>
          <li>Blog Post</li>
          <li>Return Policy</li>
        </ul>
      </div>
      <div class="footer-col-4">
        <h3>Useful Links</h3>
        <ul>
          <a href="https://www.facebook.com/login/"><li>Facebook</li></a>

```

```

        <a href="https://www.instagram.com/"><li>Instagram</li></a>
    <a
href="https://twitter.com/i/flow/login?input_flow_data=%7B%22requested_variant%22%3A%22eyJhbnIjoiZW4ifQ%3D%3D%22%7D"><li>Twitter</li></a>
    </ul>
</div>
</div>
<hr>
<p class="copyright">Copyright 2016 - By Indian Market Organisation.</p> <br>
<marquee><p style="color:rgb(255, 255, 255)"><sup style="color:red">*</sup>All Terms and
Conditions are reserved by ITN (Indian Trading Network)</p></marquee><br>
</div>
</div>

<!--js for menu-->
<script>
    var MenuItems = document.getElementById("MenuItems");

    MenuItems.style.maxHeight = "0px";

    function menutoggle(){
        if(MenuItems.style.maxHeight == "0px")
        {
            MenuItems.style.maxHeight = "200px";
        }
        else
        {
            MenuItems.style.maxHeight = "0px";
        }
    }
</script>
</body>
</html>

```

Contact page:

```
<!DOCTYPE html>
<html lang="en">
<head>
  <meta charset="UTF-8">
  <meta http-equiv="X-UA-Compatible" content="IE=edge">
  <meta name="viewport" content="width=device-width, initial-scale=1.0">
  <title>Contact</title>
  <link rel="preconnect" href="https://fonts.googleapis.com">
  <link rel="preconnect" href="https://fonts.gstatic.com" crossorigin>
  <link
href="https://fonts.googleapis.com/css2?family=Poppins:wght@300;400;500;600;700&display=swap"
rel="stylesheet">
  <link rel="stylesheet" href="contact-style.css">
</head>
<body>
  <section class="contact">
    <div class="back">
      <a href="main.html"></a>
    </div>
    <div class="content">
      <h2 class="title">Contact Us</h2>
      <p></p>
    </div>
    <div class="container">
      <div class="contactInfo">
        <div class="box">
          <div class="icon">📍</div>
          <div class="text">
            <h3>Address</h3>
            <p><a href="https://goo.gl/maps/ZtZ6ZFJ7RckGX6et6">Purple Tradders <br> 100
Feet Road, <br>Gandhipuram, <br>Coimbatore-641012.</a></p>
          </div>
        </div>
        <div class="box">
          <div class="icon">☎️</div>
          <div class="text">
            <h3>Phone</h3>
            <p><a href="tel:+91">044-4040-41113</a></p>
          </div>
        </div>
        <div class="box">
          <div class="icon">✉️</div>

```

```

        <div class="text">
            <h3>Email</h3>
            <p><a
href="mailto:22eee.jeevanprasath.d@skct.edu.in">supportus@gmail.com</a></p>
        </div>
    </div>
</div>
<div class="contactForm">
    <form style = "color:rgba(244, 255, 234, 0.962);" action ="contact2.html" target =
"_blank" autocomplete="on">
        <h2>Send Message</h2>
        <div class="inputBox">
            <input type="text" name="" required>
            <span>Full Name</span>
        </div>
        <div class="inputBox">
            <input type="text" name="" required>
            <span>Email</span>
        </div>
        <div class="inputBox">
            <textarea required></textarea>
            <span>Type your Message...</span>
        </div>
        <div class="inputBox">
            <button style="color:rgb(3, 3, 3);" onclick="document.location="">SEND
&#10146;</button>
        </div>
    </form>
</div>
</div>
</section>
</body>
</html>

```


About page:

```
<!DOCTYPE html>
<html lang="en">
<head>
  <meta charset="UTF-8">
  <meta http-equiv="X-UA-Compatible" content="IE=edge">
  <meta name="viewport" content="width=device-width, initial-scale=1.0">
  <title>About</title>
  <link rel="stylesheet" href="about-style.css">
  <link rel="preconnect" href="https://fonts.googleapis.com">
  <link rel="preconnect" href="https://fonts.gstatic.com" crossorigin>
  <link href="https://fonts.googleapis.com/css2?family=Poppins:wght@300;400;500;600;700&display=swap"
rel="stylesheet">
</head>
<body>
  <section class="about">
    <div class="main">
      
      <div class="about-text">
        <h1>About Us</h1>
        <h5>Trusted <span> Agents</span></h5>
        <p>&#10023; Online shopping is a great way to shop for products and services from the comfort of your own
home. With the convenience of the internet, customers can browse a wide selection of items, compare prices, and make
purchases quickly and securely. Online shopping has become increasingly popular over the years because of its
convenience and affordability. Shopping online allows customers to access a larger selection of products than is
available in stores and often at discounted prices. Additionally, customers can often find better deals and discounts
online than they would in a physical store. With the increased selection, convenience and affordability, online shopping
is an excellent way to purchase the items you need and want.</p>
        <a href="main.html" class="btn">Go Back</a>
      </div>
    </div>
  </section>

  <!-------footer----->
<div class="footer">
  <div class="container">
    <div class="row">
      <div class="footer-col-1">
        <h3>Download Our App</h3>
        <p>Download App for Android and ios Devices.</p>
        <div class="app-logo">
          <a
href="https://play.google.com/store/games?utm_source=apac_med&utm_medium=hasem&utm_content=Oct0121&utm
_campaign=Evergreen&pcampaignid=MKT-EDR-apac-in-1003227-med-hasem-py-Evergreen-Oct0121-
Text_Search_BKWS-
BKWS%7CONSEM_kwid_43700065205026415_creativeid_535350509927_device_c&gclid=Cj0KCQiA6LyfBhC3AR
IsAG4gkF9d_yNGSOeO-
NXf1LtXQmB9xshFwRCxF_cLhhH6v9vLuEPI7ncJDoaAuHDEALw_wcB&gclsrc=aw.ds"></a>
          <a href="https://www.apple.com/in/app-store/"></a>
        </div>
```

```

</div>
<div class="footer-col-2">
  
  <p>Our Purpose is to Sustainably make Others Happy.</p>
</div>
<div class="footer-col-3">
  <h3>Useful Links</h3>
  <ul>
    <li>Coupons</li>
    <li>Blog Post</li>
    <li>Return Policy</li>
  </ul>
</div>
<div class="footer-col-4">
  <h3>Useful Links</h3>
  <ul>
    <a href="https://www.facebook.com/login/"><li>Facebook</li></a>
    <a href="https://www.instagram.com/"><li>Instagram</li></a>
    <a
href="https://twitter.com/i/flow/login?input_flow_data=%7B%22requested_variant%22%3A%22eyJY5nIjoiZW4ifQ%3D%3D%22%7D"><li>Twitter</li></a>
  </ul>
</div>
</div>
<hr>
<p class="copyright">Copyright @ 2016 - By Indian Market Organisation.</p> <br>
<marquee><p style="color:rgb(255, 255, 255)"><sup style="color:red">*</sup>All Terms and Conditions are
reserved by ITN (Indian Trading Network)</p></marquee><br>
</div>
</div>
</body>
</html>

```

CONCLUSION

CHAPTER 6

CONCLUSION

This chapter talks about the conclusion that anyone can drive from the project and the learning we learnt by taking over this project.

6.1 CONCLUSION

The completion of the “**SHOPPING**” website project is an important milestone for me. I have worked hard to build a website that is easy to use, secure, and fulfills the needs of my customers. I have provided my customers with a fast, reliable, and secured delivery. I am proud of the website I have created. I have been able to make the website user-friendly. Overall, I am proud of the work I have done on the “**SHOPPING**” website project.

6.2 FUTURE SCOPE

With digitation, the customer behavior is modified from trusting their local bakery shops to the mouth-watering, beautiful flavors available and every day created by the professional chefs. Consumers have learned to extravagant their taste buds and ‘sweet’ is no longer just sweet and ‘bakery’ is no longer just loaves of bread anymore! Bakery products are food products that involve several ingredients, but more importantly, the food products involve baking in the oven.

Invest in your own bakery shop: Entrepreneur opportunities is one of the best career prospects for a bakery professional and investing in a bakery benefit a community and can prove to be a boon for your pockets.

REFERENCES

REFERENCES

- ❖ <https://www.w3schools.com/>
- ❖ <https://www.geeksforgeeks.org/>
- ❖ <https://getbootstrap.com/>
- ❖ <https://fonts.google.com/>
- ❖ <https://www.youtube.com/watch?v=yQimoqo0-7g>
- ❖ https://www.youtube.com/watch?v=cce_70pxbqw
- ❖ <https://github.com/>

