

Sales Dashboard

Total Sales

1.04M

Average Sales

64.75K

Total Marketing Spend

126K

Average Marketing Spend

7.86K

Total Operations

16

May

238,237.34

Sum of SalesAmount

June

254,473.51

Sum of SalesAmount

July

543,263.07

Sum of SalesAmount

May

27000

Sum of MarketingSpend

June

30500

Sum of MarketingSpend

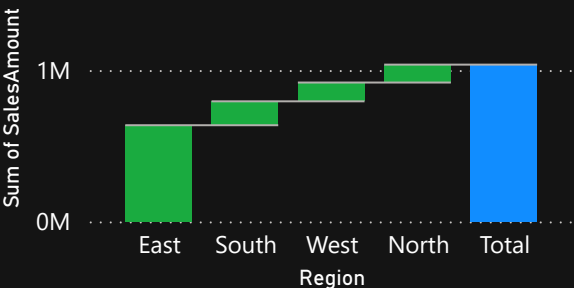
July

68200

Sum of MarketingSpend

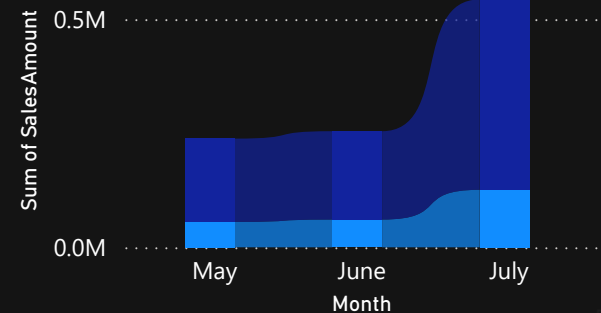
Sales By Region

● Increase ● Decrease ● Total



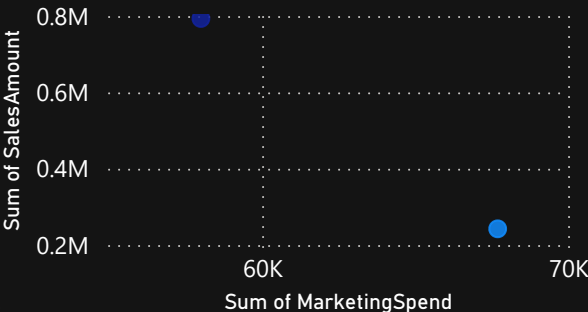
Sales over time by sales teams

● Team A ● Team B



Correlation Between Sales and Amount of money spent in Advertising

SalesTeam ● Team A ● Team B



Sales Over Time By Regions

Region ● East ● North ● South ● West

