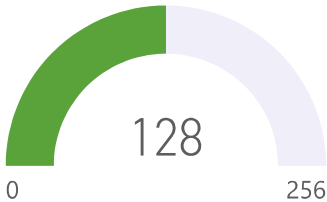
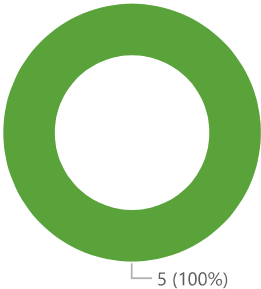


Weather	Time_of_Day	Traffic_Density	Speed_Limit	Number_of_Vehicle
	Morning	0	60	
Clear	Afternoon	0	100	
Clear	Afternoon	1	60	
Clear	Afternoon	2	60	
Clear	Evening	1	30	
Clear	Evening	1	60	
Clear	Evening	2	50	
Clear	Morning		100	
Clear	Morning	0	30	
Clear	Morning	0	30	
Clear	Morning	0	60	
Clear	Morning	1	100	
Clear	Morning	1	120	
Clear	Morning	2	60	
Clear	Morning	2	100	
Foggy	Afternoon	0	60	
Foggy	Afternoon	1	50	
Foggy	Afternoon	1	80	

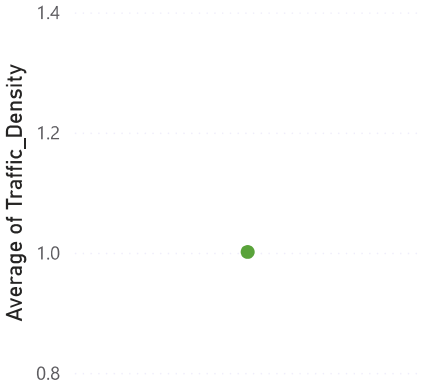
Sum of Driver_Alcohol



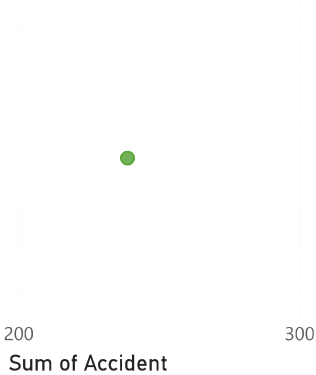
Count of Time_of_Day



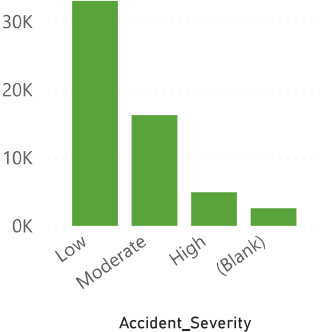
Average of Traffic_Density



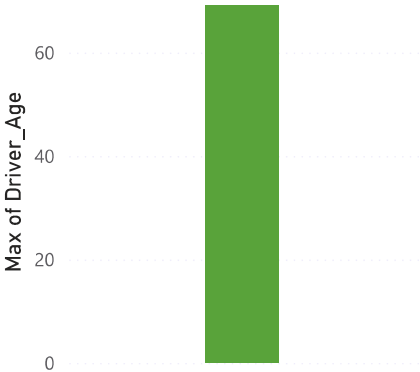
Sum of Accident



Sum of Speed_Limit by Accident_Severity



Max of Driver_Age



Sum of Accident

