

# Credit Card Transaction Report

Total Revenue

57M

Total Interest

8M

Transaction  
Amount

46M

Transaction  
Count

667K

Q4

Q3

Q2

Q1

week\_start\_date

All

Gold

Silver

Blue

Platinum

F

M

card_category	Sum of Revenue	Sum of interest_earned	Sum of total_trans_amt
---------------	----------------	------------------------	------------------------

Platinum	1135608	161629	953314
----------	---------	--------	--------

Gold	2533682	384755	2091362
------	---------	--------	---------

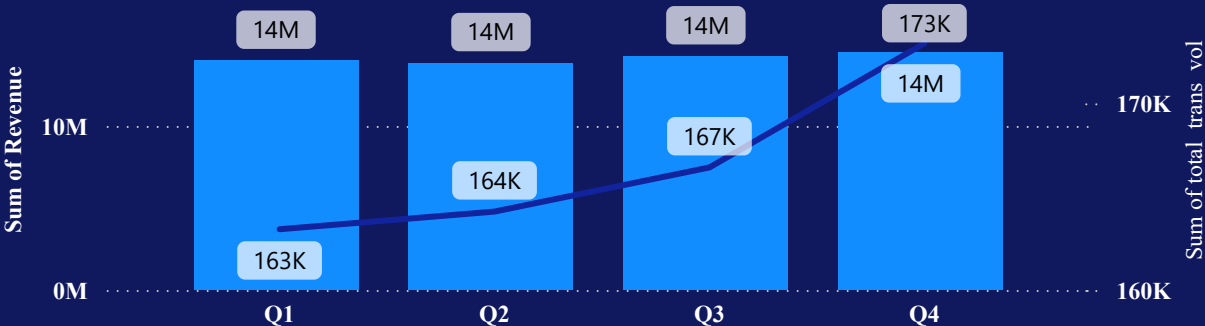
Silver	5659109	821923	4647596
--------	---------	--------	---------

Blue	47188612	6614173	37840749
------	----------	---------	----------

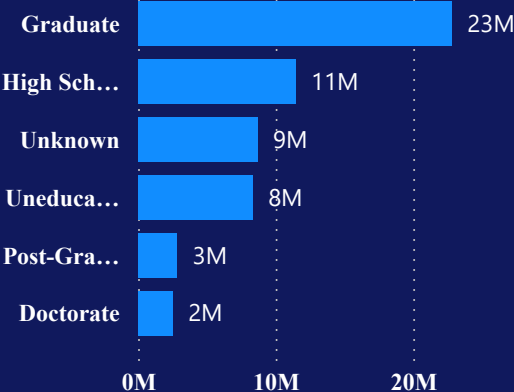
Total	56517011	7982480	45533021
-------	----------	---------	----------

## QTR Revenue and Total Transaction Count

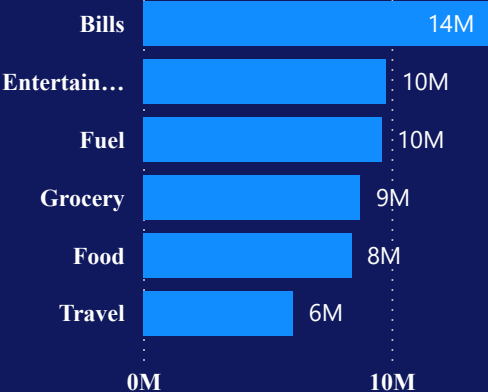
Sum of Revenue Sum of total\_trans\_vol



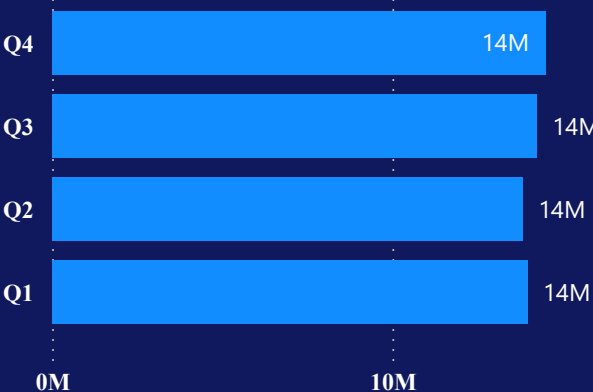
## Revenue by Education



## Revenue by Expenditure Type



## Revenue by Quater



## Revenue by Use Chip

