

COVID-19 Global Analysis & Prediction

Kushagra Srivastava

Month - Year

Multiple selections

Date

All

Country / Region

All

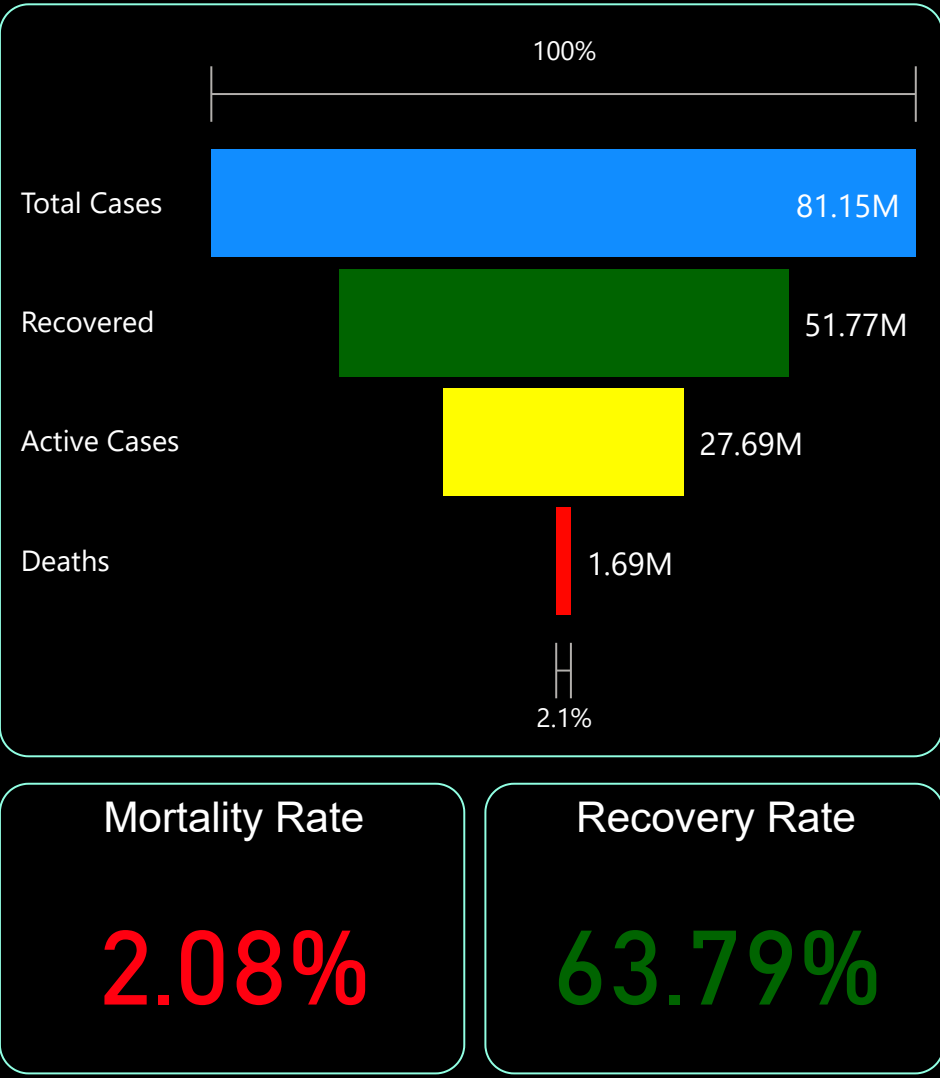

Province / State

All

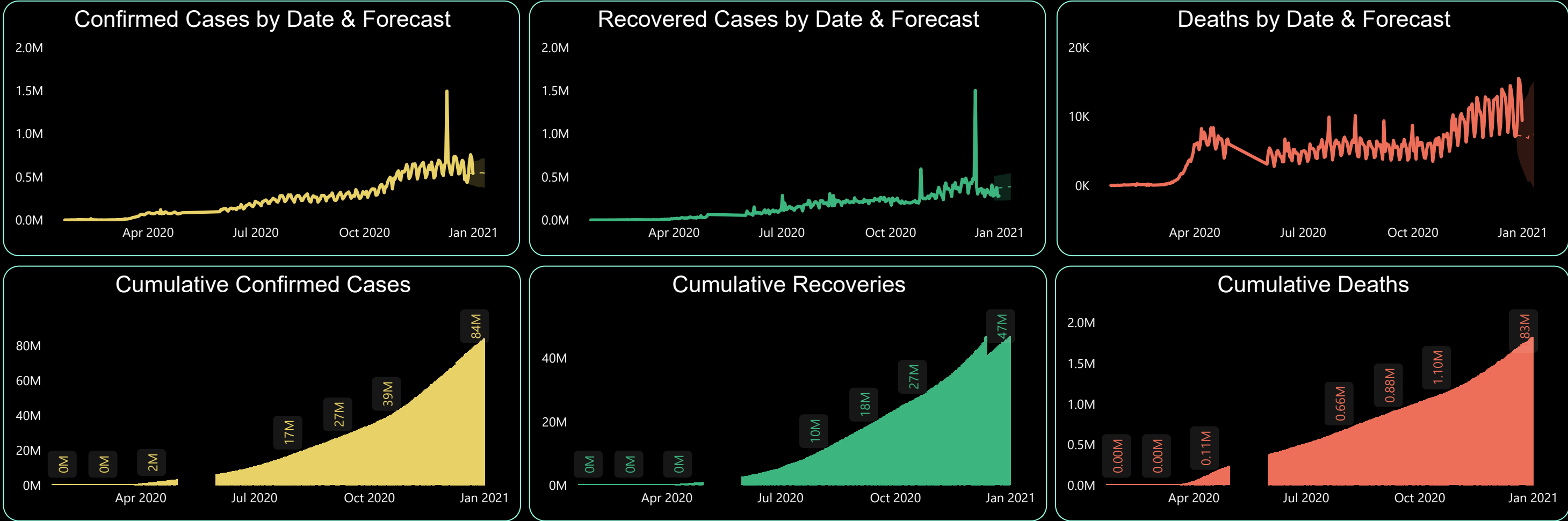
Number of days

315

1. Main Summary & Global Map



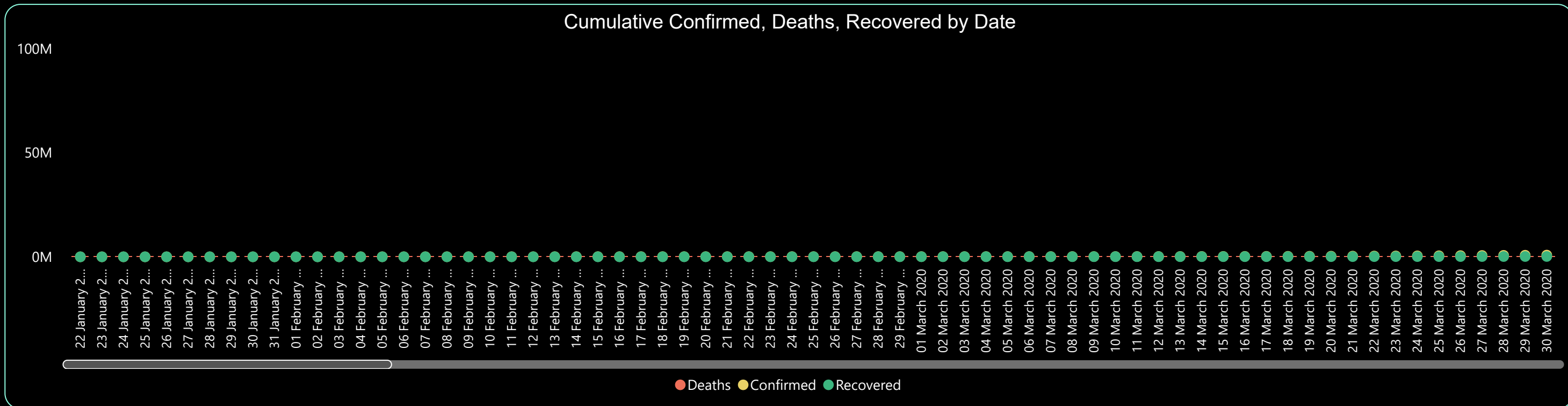
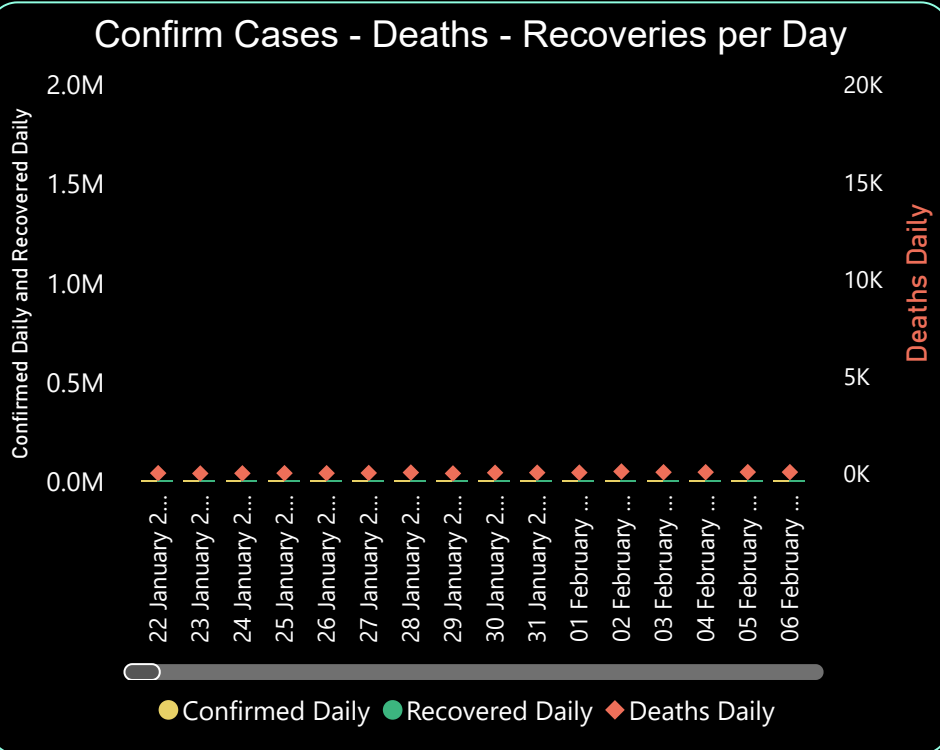
2. Trends & Forecasting

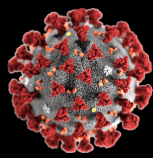


3. Country / Region Breakdown Analysis

Country / Region Breakdown									
Country/Region	Total Confirmed	Total Deaths	Mortality Rate	Total Recoveries	Recovery Rate	Average Confirm daily	Average Recoveries daily	Average Deaths daily	
US	1,94,11,477	3,06,085	1.58%	60,10,458	30.96%	61,624	19,081	972	<div><div>Average Conf. Cases per Day</div><div>2,57,623</div><div>Average Recoveries per Day</div><div>1,64,346</div><div>Average Deaths per Day</div><div>5,367</div></div> <div><div>Confirmed Cases by Country / Region</div></div>
Brazil	72,72,916	1,72,103	2.37%	66,84,752	91.91%	23,089	21,221	546	
India	1,01,30,963	1,44,741	1.43%	98,00,677	96.74%	32,162	31,113	459	
Mexico	13,65,745	1,18,436	8.67%	11,35,875	83.17%	4,336	3,606	376	
Italy	21,01,990	69,204	3.29%	13,99,310	66.57%	6,673	4,442	220	
United Kingdom	24,70,927	63,465	2.57%	5,710	0.23%	7,844	18	201	
France	27,50,536	60,537	2.20%	1,87,072	6.80%	8,732	594	192	
Iran	11,74,603	53,568	4.56%	9,51,825	81.03%	3,729	3,022	170	
Russia	28,54,615	53,178	1.86%	23,93,203	83.84%	9,062	7,597	169	
Total	8,11,51,301	16,90,651	2.08%	5,17,68,928	63.79%	2,57,623	1,64,346	5,367	

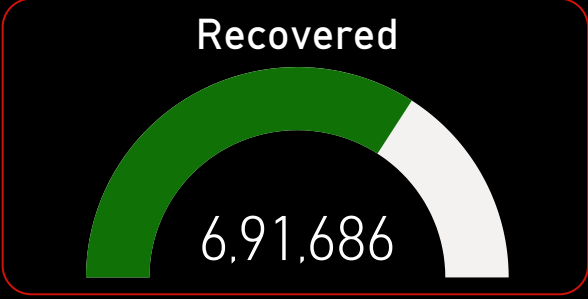
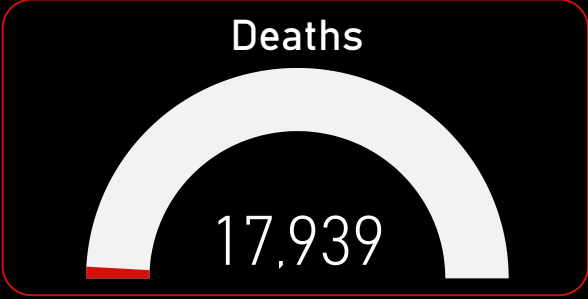
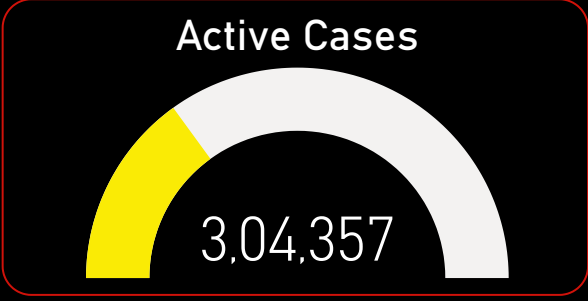
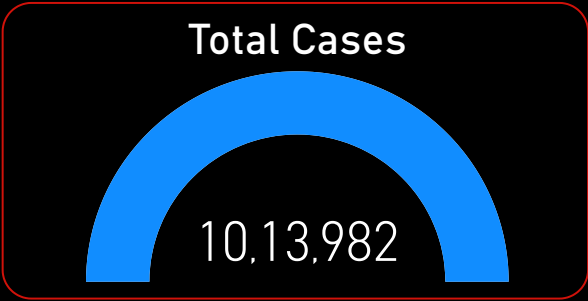
Province / State Breakdown									
Province/State	Total Confirmed	Confirmed % of Total	Total Deaths	Mortality Rate	Total Recoveries	Recovery Rate	Average Confirm daily	Average Recoveries daily	Average Deaths daily
US	1,94,11,477	23.92%	3,06,085	1.58%	60,10,458	30.96%	61,624	19,081	972
India	1,01,30,963	12.48%	1,44,741	1.43%	98,00,677	96.74%	32,162	31,113	459
Brazil	72,72,916	8.96%	1,72,103	2.37%	66,84,752	91.91%	23,089	21,221	546
Russia	28,54,615	3.52%	53,178	1.86%	23,93,203	83.84%	9,062	7,597	169
France	26,91,184	3.32%	60,059	2.23%	1,58,592	5.89%	8,543	503	191
United Kingdom	24,63,463	3.04%	63,363	2.57%	344	0.01%	7,821	1	201
Turkey	21,77,117	2.68%	19,727	0.91%	20,35,673	93.50%	6,911	6,462	63
Italy	21,01,990	2.59%	69,204	3.29%	13,99,310	66.57%	6,673	4,442	220
Spain	18,12,255	2.23%	48,255	2.52%	1,12,050	5.86%	6,071	256	152
Total	8,11,51,301	100.00%	16,90,651	2.08%	5,17,68,928	63.79%	2,57,623	1,64,346	5,367





COVID-19 INDIA Analysis & Prediction

Kushagra Srivastava



Month-Year

Jul-20

Date

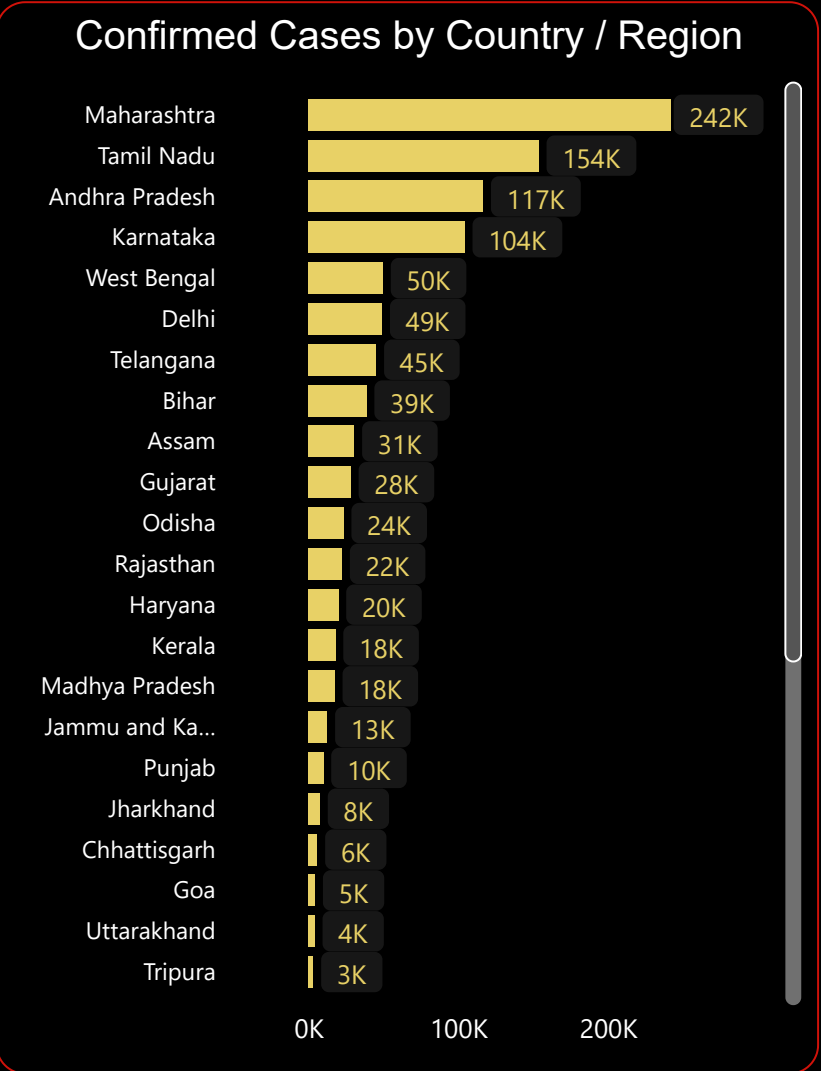

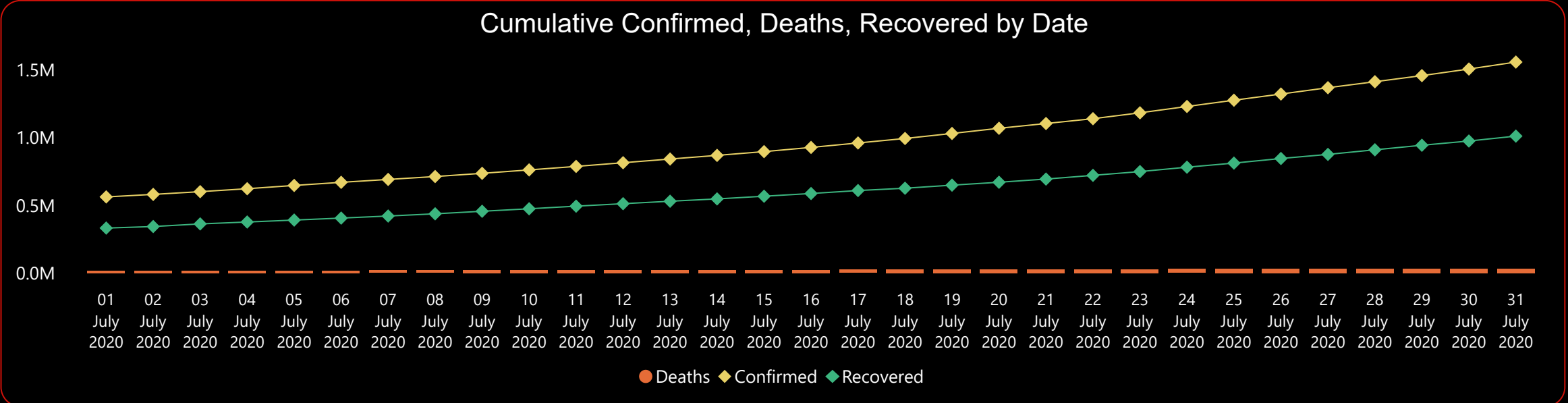
Multiple selections

Province / State

Multiple selections

Number of days

31



Province / State Breakdown									
State/UnionTerritory	Total Confirmed	Confirmed % of Total	Total Deaths	Mortality Rate	Total Recovered	Recovery Rate	Average Confirm Daily	Average Recoveries Daily	Average Deaths Daily
Maharashtra	2,41,915	23.86%	7,119	2.94%	1,59,655	66.00%	7,804	5,150	230
Tamil Nadu	1,53,754	5.16%	2,697	1.75%	1,30,429	84.83%	4,960	4,207	87
Andhra Pradesh	1,16,666	11.51%	1,101	0.94%	53,792	46.11%	3,763	1,735	36
Karnataka	1,04,337	10.29%	2,004	1.92%	39,011	37.39%	3,366	1,258	65
West Bengal	49,785	4.91%	883	1.77%	34,537	69.37%	1,606	1,114	28
Delhi	49,242	4.86%	1,256	2.55%	63,489	128.93%	1,588	2,048	41
Telangana	45,323	4.47%	252	0.56%	38,990	86.03%	1,462	1,258	8
Bihar	38,837	3.83%	220	0.57%	23,960	61.69%	1,253	773	7
Assam	30,655	3.02%	83	0.27%	23,747	77.47%	989	766	3
Gujarat	28,347	2.80%	591	2.08%	20,834	73.50%	914	672	19
Odisha	23,519	2.32%	146	0.62%	14,800	62.93%	759	477	5
Rajasthan	22,485	2.22%	258	1.15%	14,767	65.67%	725	476	8
Haryana	20,044	1.98%	185	0.92%	17,838	88.99%	647	575	6
Total	10,13,982	100.00%	17,939	1.77%	6,91,686	68.21%	32,709	22,312	579

