



Hiring Challenge

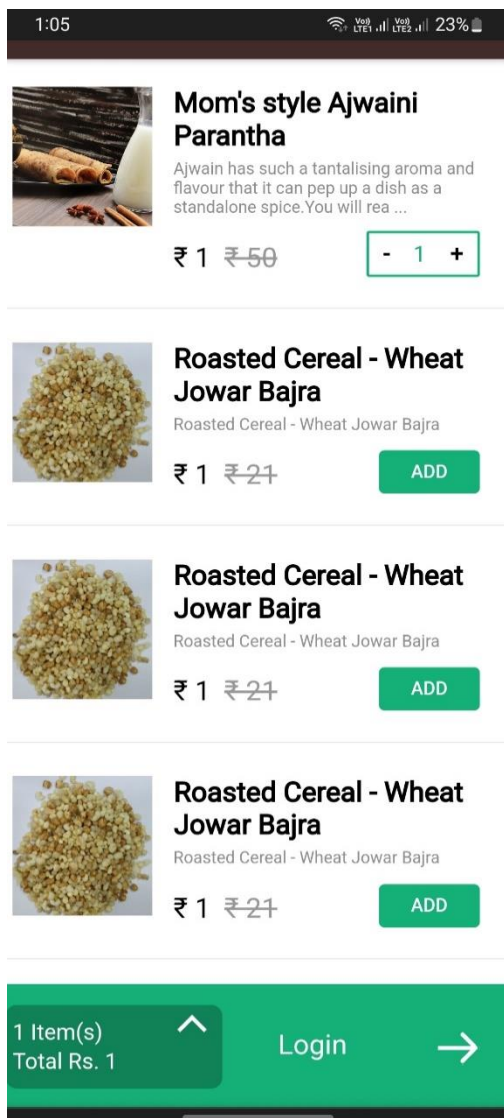
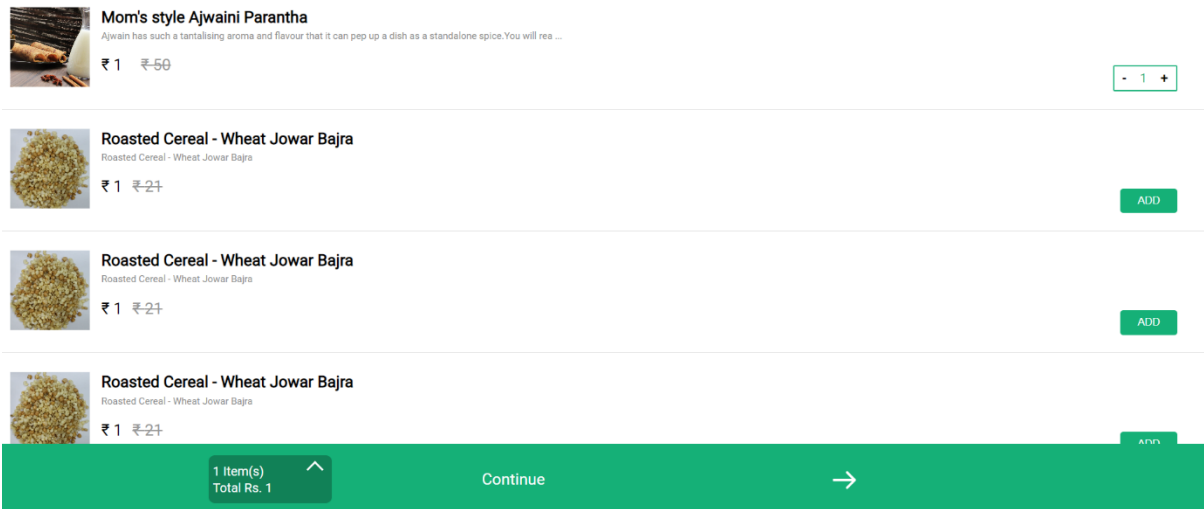
Role : Frontend Developer

### Round 1

Build the **front-end of an e-commerce App** using **React.js**. The website should be **responsive** with a clean and attractive UI.

You can refer to the below screens for the necessary requirements and user actions

## Screen 1 – Product Listing



### Necessary Components:

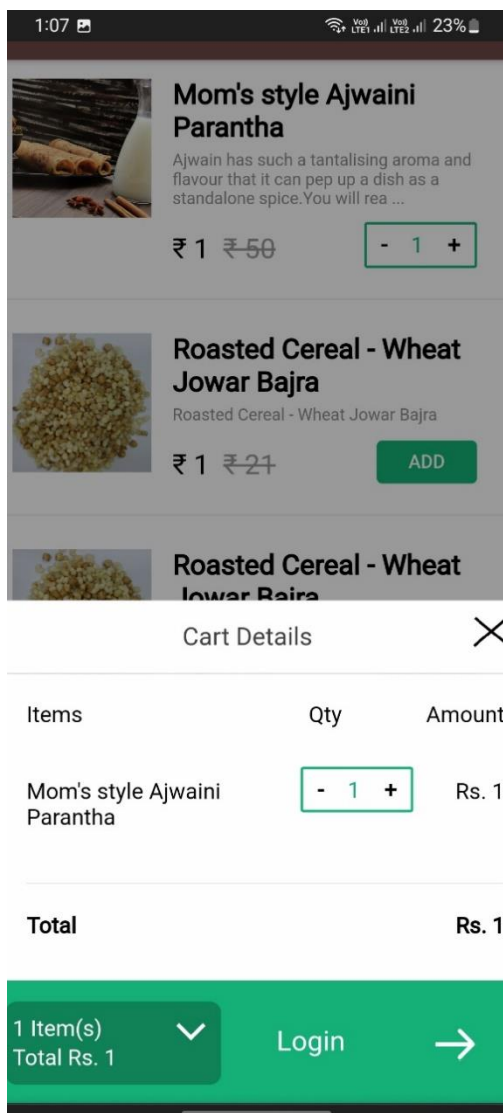
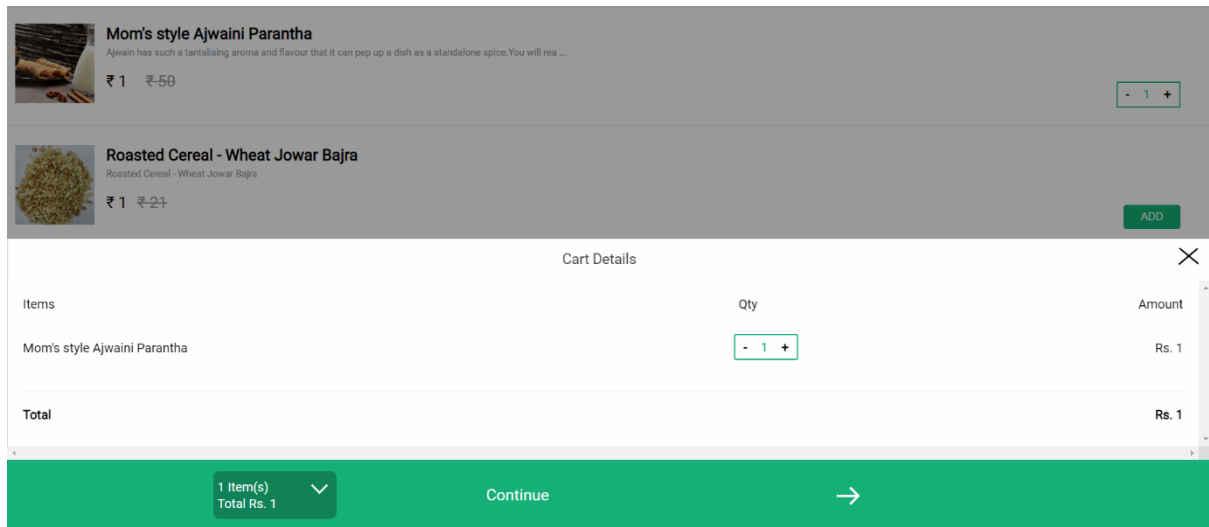
1. Product list
  - a) Name
  - b) Image
  - c) Description
  - d) Price
  - e) Add / Quantity increment and decrement button
2. Bottom Nav bar
  - a) Cart Button
  - b) Login / Continue Button

### Actions :

User can -

1. scroll through multiple products
2. add products to the cart.
3. increase and decrease product quantity.
4. open cart (Screen 2)
5. proceed to Checkout (screen 4) if logged in, else can proceed to auth(screen 3).

## Screen 2 - Cart



### Necessary Components:

#### Bottom sheet

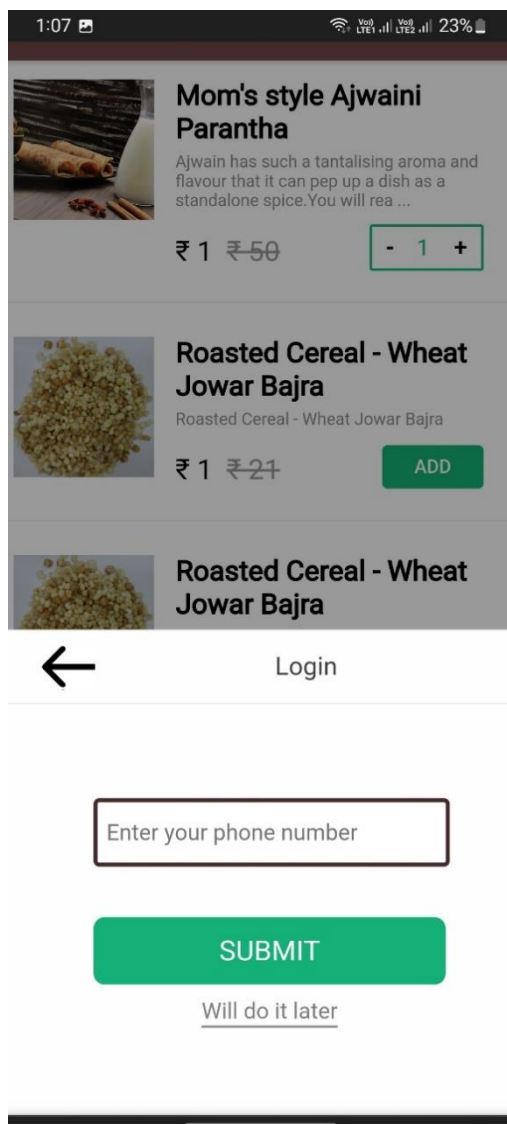
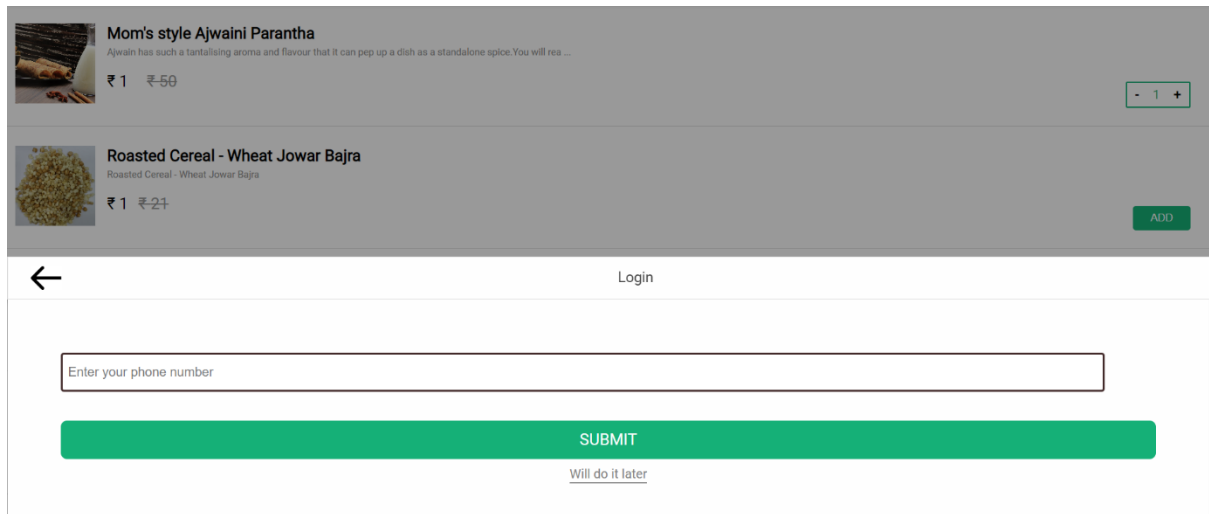
1. Product name
2. Quantity
  - a. Increment Button
  - b. Decrement button
3. Amount
4. Total Amount

#### Actions :

#### User can -

1. increase and decrease product quantity.
2. Go back to the product listing (Screen 1)
3. proceed to Checkout(screen 4) if logged in, else can proceed to auth(screen 3).

## Screen 3 – Auth



### Necessary Components:

Bottom sheet

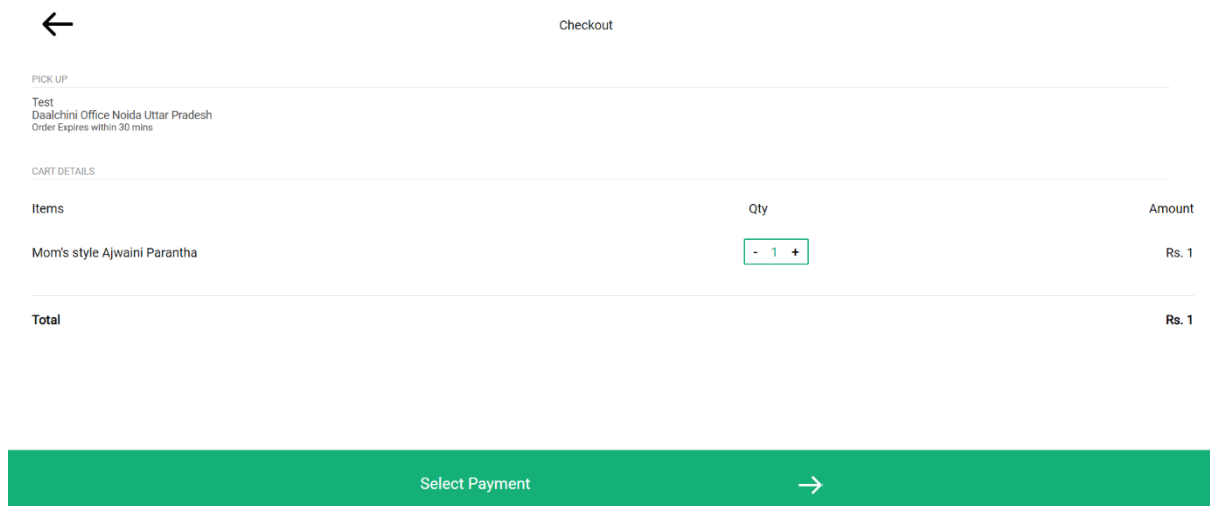
1. TextField
2. submit button

### Actions :

User can –

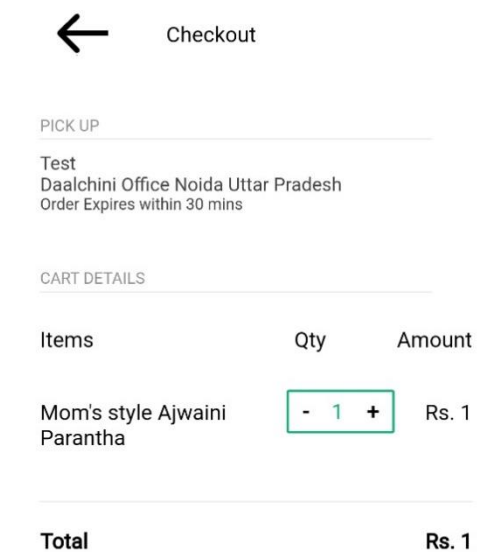
1. Enter phone number.
2. Go back to the product listing (Screen 1)
3. Submit phone number and proceed to checkout(screen 4).

## Screen 4 - Checkout



### Necessary Components:

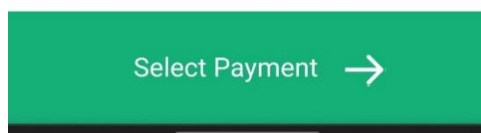
1. Product name
2. Product Quantity
3. Amount
4. Total Amount
5. Place Order Button
6. Back button



### Actions :

#### User can –

1. Place the order and go to the Order confirmation page (Screen 5).
2. Go back to the product listing (Screen 1)



Screen 5 – order confirmation  
Success msg – “ Order Confirmed”

### **Submission Guidelines:**

Submission Link: <https://forms.gle/TFuTmYcyVDcZThGPA>

You need to –

1. Submit your contact details
2. host the website on the server of your choice and submit the link.
3. Share the GitHub repo (Preferred).

Alternatively, you can submit the pdf of the code.

Deadline: 07/08/2022 till 11pm

If you face any issues then you can contact us at [hr.team@daalchini.co.in](mailto:hr.team@daalchini.co.in)