

Contact

GET IN TOUCH WITH US



9876543210



BCI browser



harshita@gmail.com

CAN'T WAIT TO GET INVOLVED

CONNECT WITH US NOW



P300 SPELLER INTERFACE

A	B	C	D	E
F	G	H	I	J
K	L	M	N	O
P	Q	R	S	T
U	V	W	X	Y

Enter the number of trials, please!

Choose the value of stimulation frequency, please!

Choose the color of stimulus, please!

[First Protocol](#) [Second Protocol](#)

For random order use the protocols below

[Third Protocol](#) [Fourth Protocol](#)

For background flashing use the protocols below

[fifth Protocol](#) [sixth Protocol](#)

[seventh Protocol](#) [eighth Protocol](#)

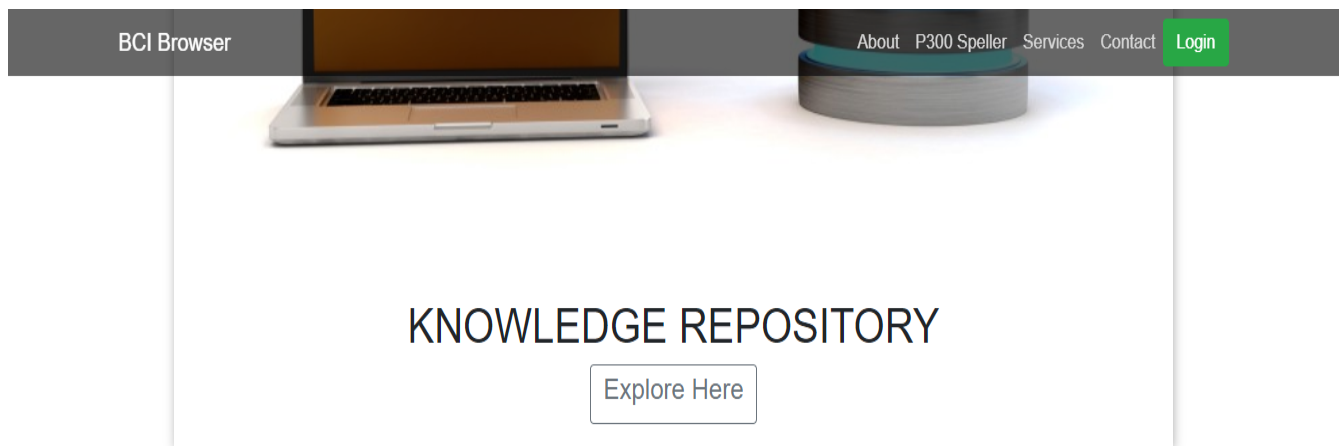
Start Time:

[Show selected numbers](#) [Show time of stimuli](#)

[Show documentation](#)

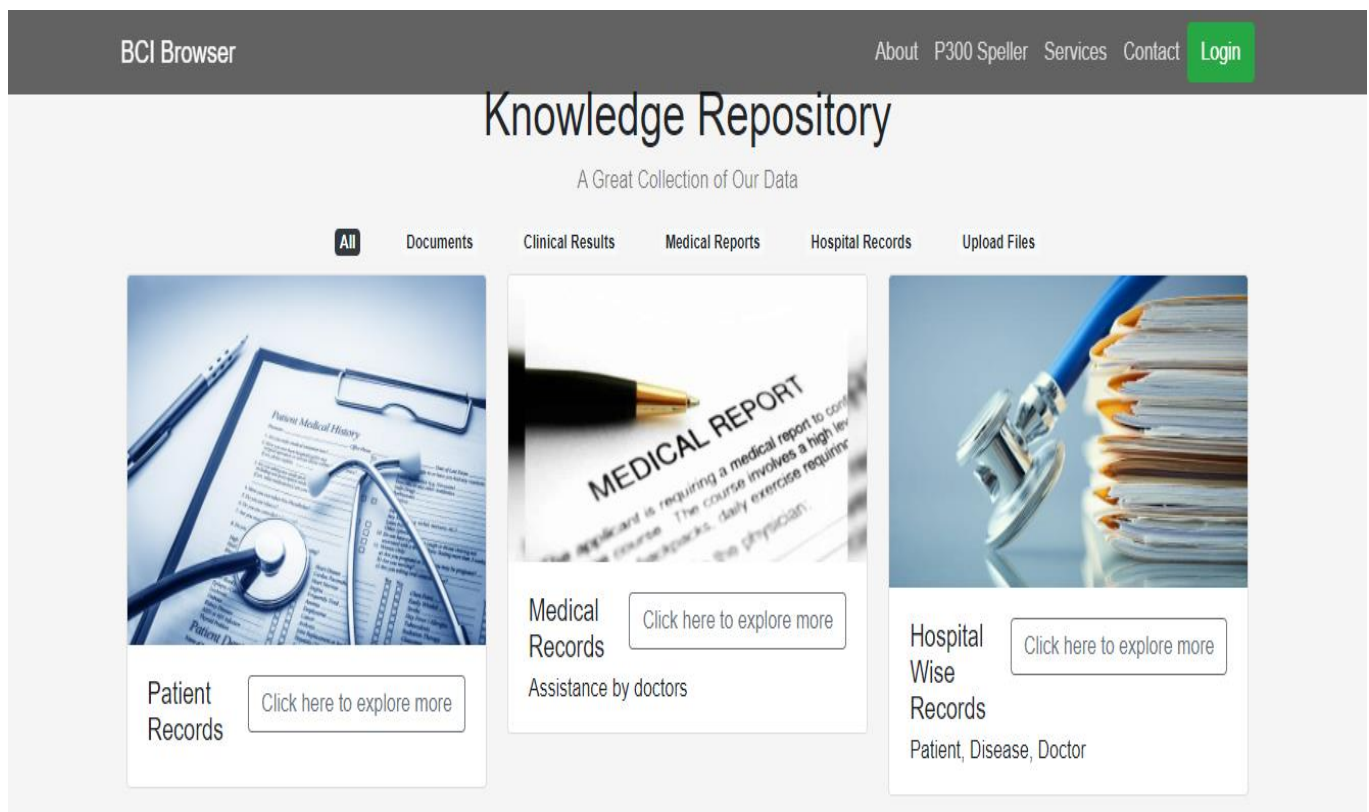
क	ख	ग	घ	च
छ	ज	झ	ट	ठ
ड	ढ	ण	त	थ
द	ध	न	प	फ
ब	भ	म	य	र

KNOWLEDGE REPOSITORY INTERFACE




Welcome to the Knowledge Repository of Brain Computer Interface Browser. The Knowledge Repository is a portal bringing together all tools, links and files related to accelerators, from the community and to its benefits. Please click on the links on the left for individual repositories. You can access these pages via the various links or the navigation menus. *We invite you to upload and share your own content on these pages. If you think that additionnal categories could be created, please send us a mail.*

BCI Browser Repository consists of various documents, reports, clinical records and data related to eeg, fmri and dti signals. Visualization of data can also be done on our separate page.




BCI Browser

About P300 Speller Services Contact [Login](#)



Patient Records


Click here to explore more



Medical Records

Assistance by doctors


Click here to explore more



Hospital Wise Records

Patient, Disease, Doctor

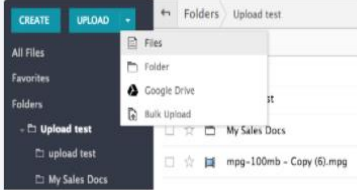
Click here to explore more



Clinical Results

Disease Records

Click here to explore more



Upload Files here

Click here to explore more

REGISTER LOGIN PAGE

Create Your Account

Enter Name :

Enter Email ID :

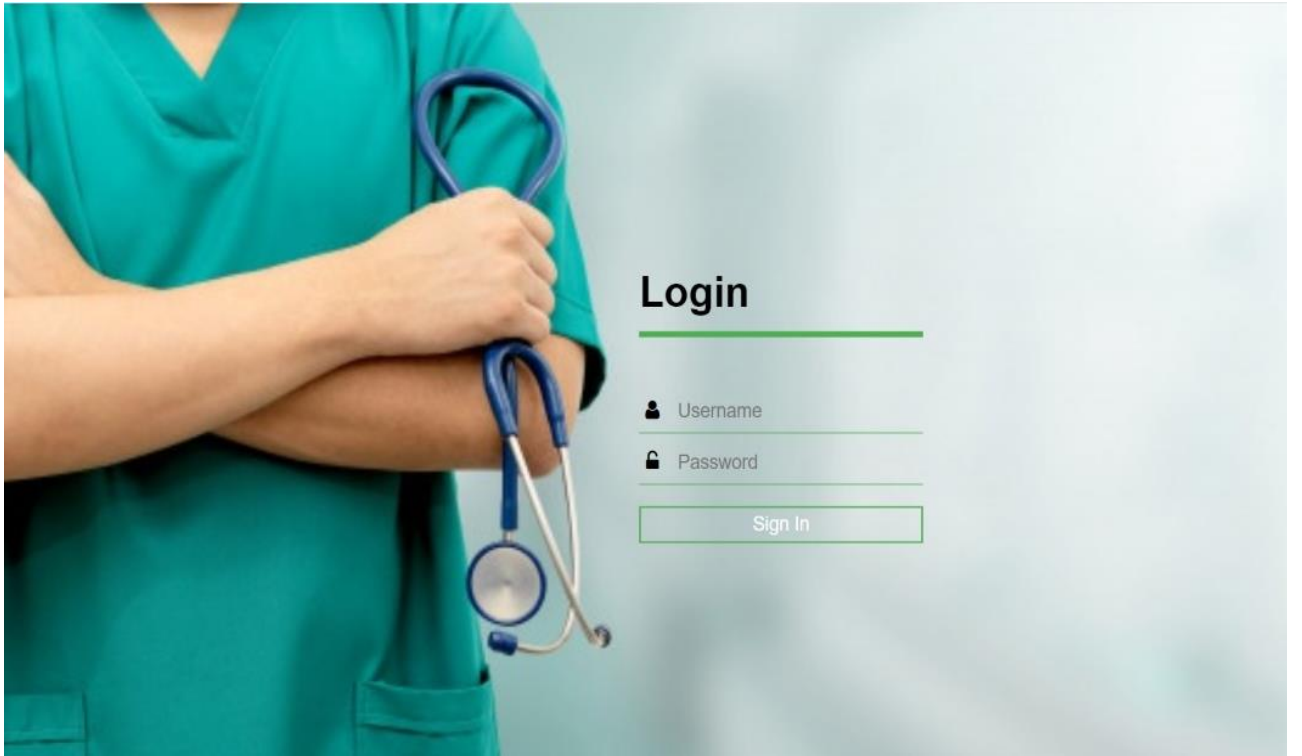
Enter Username :

Enter Password :


Enter Confirm Password :


Clear Form

Create Account



Login

 Username

 Password

Sign In