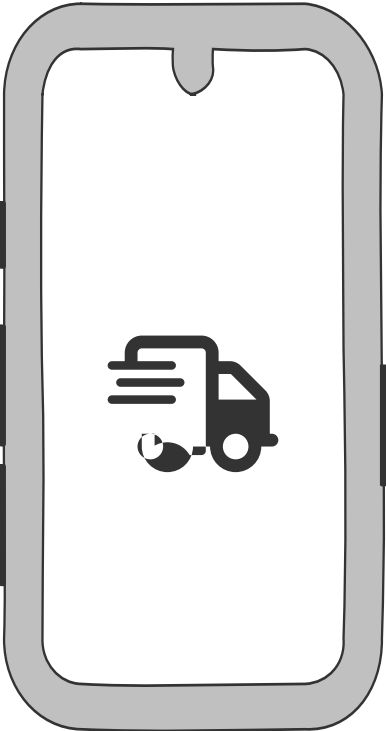


LOGIN AND REGRISTRATION SCREEN

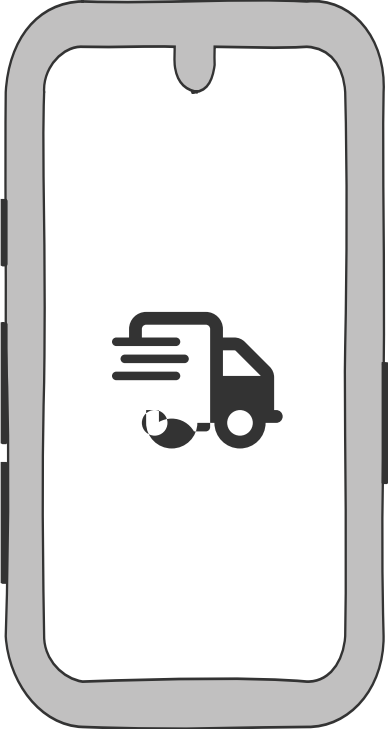
WELCOME



LOGIN

REGISTER

REGISTER

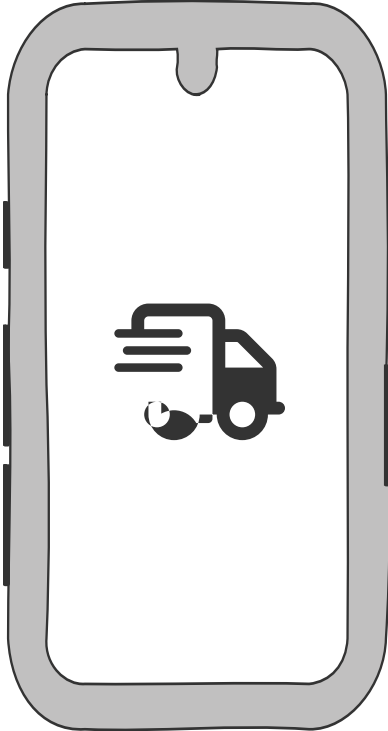


EMAIL

PHONE NUMBER

SIGNUP

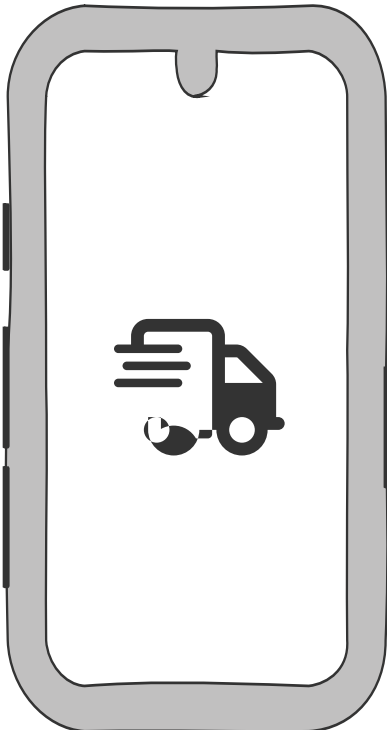
LOGIN



EMAIL

LOGIN

ROLE



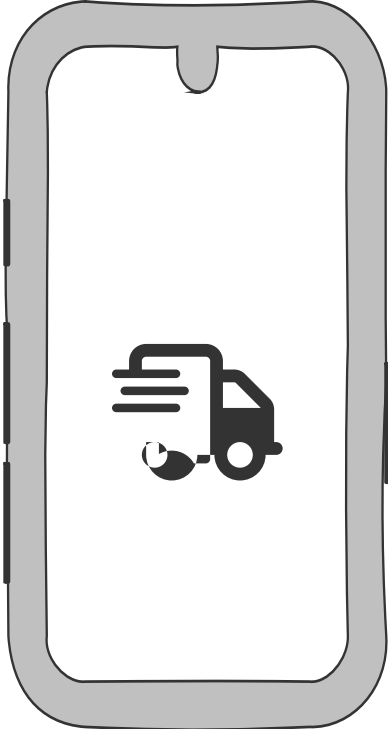
SELECT YOUR ROLE

CUSTOMER

SCHEDULER

DRIVER

DRIVER



DRIVER

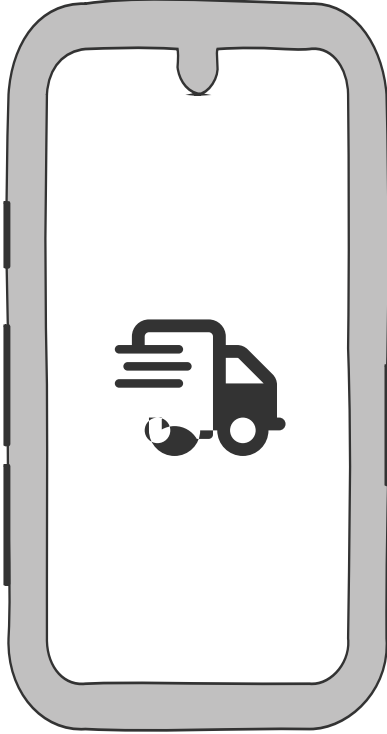
TRUCK NUMBER

CAPACITY

SUBMIT

CANCEL

CUSTOMER




P1

WEIGHT

10

KG


//



ADD ADRESS

ORDER

SCHEDULER




View Deliveries

Route Assignment

Generate Report

DELIVERY ID	CUSTOMER NAME	PRODUCT	QUANTITY	DATE	STATUS
D1	srinu	A	19kg	19/01/24	Delivered
D2	vamsi	B	100kg	10/03/24	Delivered
D3	moksha	C	78kg	07/04/24	Delivered
D4	vinay	D	67kg	06/05/24	In Progress
D5	sai	E	35kg	31/06/24	In Progress
D6	mouni	F	59kg	05/07/24	Pending

SCHEDULER



ROUTE ASSIGNMENT

Generate Report

View Deliveries

ASSIGN DRIVER

DRIVER 1
DRIVER 2
DRIVER 3
DRIVER 4
DRIVER 5


ROUTE

W.H-C1-C2-W.H
W.H-C3-C5-W.H
W.H-C4-C6-W.H
W.H-C7-W.H
W.H-C9-W.H-C8-W.H


Move Up

Move Down

SCHEDULER



Generate Report

//

Click To Download Word File

EXPORT REPORT