




ARRIVAL DATE		CYCLE		SHOP		DN NO		PT ADM - ASSY PLANT					
6-Oct-20 7:50		1 / 4		ASSY 1		DN4120100081132A		MIN	1	MAX	2		
MBE2				PART INFORMATION		PART CAT		PACKAGING TYPE					
PT DASA WINDU AGUNG 3000122						JOB NO		QTY/KBN		BIG1		PALLET	
						NX-4258		30		AREA CODE		LANE NO	
				53341-BZ091-00						B		11	
				INSULATOR, HOOD									
				 DN4120100081132ANX-4258001						PART TYPE		WH ZONE	
						PRODUCTION		CHASSIS1 LH					
						RACK NO		RACK LAYER					
						B12		1					

ARRIVAL DATE	CYCLE	SHOP	DN NO		PT ADM - ASSY PLANT				
6-Oct-20 7:50	1 / 4	ASSY 1	DN4120100081132A		MIN	2	MAX	5	
MBE2			PART INFORMATION		PART CAT		PACKAGING TYPE		
PT DASA WINDU AGUNG 3000122			JOB NO	QTY/KBN	BIG1		PALLET		
			NT-0183	30	AREA CODE		LANE NO		
		53341-BZ130-00				B		11	
		INSULATOR, HOOD							
		 DN4120100081132ANT-0183001							

ARRIVAL DATE	CYCLE	SHOP	DN NO		PT ADM - ASSY PLANT			
6-Oct-20 7:50	1 / 4	ASSY 1	DN4120100081132A		MIN	2	MAX	5
MBE2			PART INFORMATION		PART CAT		PACKAGING TYPE	
PT DASA WINDU AGUNG 3000122			JOB NO	QTY/KBN	BIG1		PALLET	
			NT-0183	30	AREA CODE		LANE NO	
		53341-BZ130-00				B	11	
		INSULATOR, HOOD						
		 DN4120100081132ANT-0183002				PART TYPE		WH ZONE
				PRODUCTION		CHASSIS1 LH		
				RACK NO		RACK LAYER		
				B12		2		

ARRIVAL DATE	CYCLE	SHOP	DN NO		PT ADM - ASSY PLANT						
6-Oct-20 7:50	1 / 4	ASSY 1	DN4120100081132A		MIN	2	MAX	4			
MBE2			PART INFORMATION		PART CAT		PACKAGING TYPE				
PT DASA WINDU AGUNG 3000122			JOB NO		QTY/KBN		BIG1		PALLET		
	NX-2841		35		AREA CODE		LANE NO				
	55223-BZ140-00						L		11		
	INSULATOR, DASH PANEL, OUTER						PART TYPE		WH ZONE		
	 DN4120100081132ANX-2841001						SPS AREA		WBS		
						RACK NO		RACK LAYER			
						L21		1			

ARRIVAL DATE	CYCLE	SHOP	DN NO		PT ADM - ASSY PLANT			
6-Oct-20 7:50	1 / 4	ASSY 1	DN4120100081132A		MIN	1	MAX	2
MBE2			PART INFORMATION		PART CAT		PACKAGING TYPE	
PT DASA WINDU AGUNG 3000122			JOB NO	QTY/KBN	BIG1		PALLET	
			NX-3797	24	AREA CODE		LANE NO	
					T		11	
			63310-BZ691-B0					
			HEADLINING ASSY, ROOF				PART TYPE	
 DN4120100081132ANX-3797001 <span style="float:right">SEQ:001/1</span>				JUNDATE AREA		HEADLINING		
				RACK NO		RACK LAYER		
				T08		1		

ARRIVAL DATE		CYCLE		SHOP		DN NO		PT ADM - ASSY PLANT					
6-Oct-20 7:50		1 / 4		ASSY 1		DN4120100081132A		MIN	2	MAX	4		
MBE2				PART INFORMATION		PART CAT		PACKAGING TYPE					
PT DASA WINDU AGUNG 3000122						JOB NO		QTY/KBN		BIG1		PALLET	
						NT-0476		24		AREA CODE		LANE NO	
				63310-BZB40-B0						T		11	
				HEADLINING ASSY, ROOF									
										JUNDATE AREA		HEADLINING	
DN4120100081132ANT-0476001						RACK NO		RACK LAYER					
SEQ:001/1						T08		1					

ARRIVAL DATE	CYCLE	SHOP	DN NO		PT ADM - ASSY PLANT			
6-Oct-20 7:50	1 / 2	ASSY 1	DN4120100081133A		MIN	2	MAX	5
MBE2			PART INFORMATION		PART CAT		PACKAGING TYPE	
PT DASA WINDU AGUNG 3000122			JOB NO	QTY/KBN	TP1		TP-331	
			AX-0205	160	AREA CODE		LANE NO	
					B		11	
		COVER, BEARING DUST		PART TYPE		WH ZONE		
		DN4120100081133AAX-0205001		PRODUCTION		CHASSIS1 RH		
		SEQ:001/2		RACK NO		RACK LAYER		
				B16		1		

ARRIVAL DATE	CYCLE	SHOP	DN NO		PT ADM - ASSY PLANT				
6-Oct-20 7:50	1 / 2	ASSY 1	DN4120100081133A		MIN	2	MAX	5	
MBE2			PART INFORMATION		PART CAT		PACKAGING TYPE		
PT DASA WINDU AGUNG 3000122			JOB NO	QTY/KBN	TP1		TP-331		
			AX-0205	160	AREA CODE		LANE NO		
					B		11		
			48684-BZ010-00		COVER, BEARING DUST		PART TYPE		WH ZONE
				DN4120100081133AAX-0205002		SEQ:002/2		PRODUCTION	
						RACK NO		RACK LAYER	
						B16		1	

ARRIVAL DATE	CYCLE	SHOP	DN NO		PT ADM - ASSY PLANT				
6-Oct-20 7:50	1 / 2	ASSY 1	DN4120100081133A		MIN	3	MAX	10	
MBE2			PART INFORMATION		PART CAT		PACKAGING TYPE		
PT DASA WINDU AGUNG 3000122			JOB NO	QTY/KBN	TP1		TP-331		
			TR-0266	80	AREA CODE		LANE NO		
					K		11		
					PART TYPE		WH ZONE		
		62671-BZ020-00		COVER, LWR BACK PANEL		SPS AREA		TRIMMING	
		DN4120100081133ATR-0266001		SEQ:001/5		RACK NO		RACK LAYER	
						K18		2	

ARRIVAL DATE	CYCLE	SHOP	DN NO		PT ADM - ASSY PLANT				
6-Oct-20 7:50	1 / 2	ASSY 1	DN4120100081133A		MIN	3	MAX	10	
MBE2			PART INFORMATION		PART CAT		PACKAGING TYPE		
PT DASA WINDU AGUNG 3000122			JOB NO	QTY/KBN	TP1		TP-331		
			TR-0266	80	AREA CODE		LANE NO		
					K		11		
				62671-BZ020-00		PART TYPE		WH ZONE	
		COVER, LWR BACK PANEL		SPS AREA		TRIMMING			
				RACK NO		RACK LAYER			
		DN4120100081133ATR-0266002		SEQ:002/5		K18		2	

ARRIVAL DATE	CYCLE	SHOP	DN NO		PT ADM - ASSY PLANT			
6-Oct-20 7:50	1 / 2	ASSY 1	DN4120100081133A		MIN	3	MAX	10
MBE2			PART INFORMATION		PART CAT		PACKAGING TYPE	
PT DASA WINDU AGUNG 3000122			JOB NO	QTY/KBN	TP1		TP-331	
			TR-0266	80	AREA CODE		LANE NO	
					K		11	
					PART TYPE		WH ZONE	
					SPS AREA		TRIMMING	
		62671-BZ020-00		RACK NO		RACK LAYER		
COVER, LWR BACK PANEL		K18		2				
		DN4120100081133ATR-0266003		SEQ:003/5				

ARRIVAL DATE	CYCLE	SHOP	DN NO		PT ADM - ASSY PLANT				
6-Oct-20 7:50	1 / 2	ASSY 1	DN4120100081133A		MIN	3	MAX	10	
MBE2			PART INFORMATION		PART CAT		PACKAGING TYPE		
PT DASA WINDU AGUNG 3000122			JOB NO	QTY/KBN	TP1		TP-331		
			TR-0266	80	AREA CODE		LANE NO		
					K		11		
			62671-BZ020-00		PART TYPE		WH ZONE		
			COVER, LWR BACK PANEL		SPS AREA		TRIMMING		
					RACK NO		RACK LAYER		
			DN4120100081133ATR-0266004		K18		2		
			SEQ:004/5						


ARRIVAL DATE		CYCLE		SHOP		DN NO		PT ADM - ASSY PLANT					
6-Oct-20 7:50		1 / 2		ASSY 1		DN4120100081133A		MIN	3	MAX	10		
PART INFORMATION						PART CAT		PACKAGING TYPE					
MBE2								TP1		TP-331			
PT DASA WINDU AGUNG 3000122								AREA CODE		LANE NO			
						JOB NO		QTY/KBN		K		11	
				TR-0266		80							
				62671-BZ020-00									
				COVER, LWR BACK PANEL									
				 DN4120100081133ATR-0266005									

ARRIVAL DATE		CYCLE		SHOP		DN NO		PT ADM - ASSY PLANT					
6-Oct-20 7:50		1 / 2		ASSY 1		DN4120100081133A		MIN	1	MAX	3		
MBE2						PART INFORMATION		PART CAT		PACKAGING TYPE			
PT DASA WINDU AGUNG 3000122						JOB NO		QTY/KBN		TP1		TP-331	
						NX-0804		200		AREA CODE		LANE NO	
				74348-BZ060-B1						A		11	
				HOLDER, VISOR (RS76)									
				 DN4120100081133ANX-0804001SEQ:001/2						PART TYPE		WH ZONE	
						PRODUCTION		TRIMMING LH					
						RACK NO		RACK LAYER					
						A15		6					

ARRIVAL DATE	CYCLE	SHOP	DN NO		PT ADM - ASSY PLANT				
6-Oct-20 7:50	1 / 2	ASSY 1	DN4120100081133A		MIN	1	MAX	3	
MBE2			PART INFORMATION		PART CAT		PACKAGING TYPE		
PT DASA WINDU AGUNG 3000122			JOB NO	QTY/KBN	TP1		TP-331		
			NX-0804	200	AREA CODE		LANE NO		
		74348-BZ060-B1				A		11	
		HOLDER, VISOR (RS76)							
		 DN4120100081133ANX-0804002SEQ:002/2				PART TYPE		WH ZONE	
				PRODUCTION		TRIMMING LH			
				RACK NO		RACK LAYER			
				A15		6			

ARRIVAL DATE	CYCLE	SHOP	DN NO		PT ADM - ASSY PLANT			
6-Oct-20 7:50	1 / 2	ASSY 1	DN4120100081133A		MIN	1	MAX	2
MBE2			PART INFORMATION		PART CAT		PACKAGING TYPE	
PT DASA WINDU AGUNG 3000122			JOB NO	QTY/KBN	TP1		TP-331	
			AX-0215	1200	AREA CODE		LANE NO	
		9004A-38021-00				M	11	
		BUSH						
						PART TYPE		WH ZONE
DN4120100081133AAX-0215001				JUNDATE AREA		PEDAL		
SEQ:001/1				RACK NO		RACK LAYER		
				M12		4		

ARRIVAL DATE		CYCLE		SHOP		DN NO		PT ADM - ASSY PLANT					
6-Oct-20 7:50		1 / 2		ASSY 1		DN4120100081133A		MIN	1	MAX	2		
MBE2				PART INFORMATION		PART CAT		PACKAGING TYPE					
PT DASA WINDU AGUNG 3000122						JOB NO		QTY/KBN		TP1		TP-331	
						AA-1576		1200		AREA CODE		LANE NO	
				9004A-46131-C1						D		11	
				CLIP									
										PART TYPE		WH ZONE	
DN4120100081133AAA-1576001						PRODUCTION		FINAL #LH					
SEQ:001/1						RACK NO		RACK LAYER					
						D01		3					

ARRIVAL DATE	CYCLE	SHOP		DN NO		PT ADM - ASSY PLANT			
6-Oct-20 7:50	1 / 2	ASSY 1	DN4120100081133A			MIN	2	MAX	5
MBE2			PART INFORMATION			PART CAT		PACKAGING TYPE	
PT DASA WINDU AGUNG 3000122			JOB NO	QTY/KBN		TP1		TP-332	
			AX-1897	1500	AREA CODE		LANE NO		
					C	11			
9004A-95048-00			PART TYPE		WH ZONE				
PLUG, HOLE			PRODUCTION		CHASSIS2 LH				
			RACK NO		RACK LAYER				
DN4120100081133AAX-1897001			SEQ:001/2		C02		1		

ARRIVAL DATE		CYCLE		SHOP		DN NO		PT ADM - ASSY PLANT					
6-Oct-20 7:50		1 / 2		ASSY 1		DN4120100081133A		MIN	2	MAX	5		
MBE2				PART INFORMATION		PART CAT		PACKAGING TYPE					
PT DASA WINDU AGUNG 3000122						JOB NO		QTY/KBN		TP1		TP-332	
						AX-1897		1500		AREA CODE		LANE NO	
				9004A-95048-00						A		11	
				PLUG, HOLE						PART TYPE		WH ZONE	
										PRODUCTION		TRIMMING LH	
DN4120100081133AAX-1897002						RACK NO		RACK LAYER					
SEQ:002/2						A05		3					

ARRIVAL DATE		CYCLE		SHOP		DN NO				PT ADM - ASSY PLANT			
6-Oct-20 12:40		2 / 4		ASSY 1		DN4120100081137A				MIN	2	MAX	5
MBE2				PART INFORMATION				PART CAT		PACKAGING TYPE			
PT DASA WINDU AGUNG 3000122						JOB NO		QTY/KBN		BIG1		PALLET	
						NT-0183		30		AREA CODE		LANE NO	
				53341-BZ130-00						B		17	
				INSULATOR, HOOD									
										PART TYPE		WH ZONE	
DN4120100081137ANT-0183001						PRODUCTION		CHASSIS1 LH					
SEQ:001/1						RACK NO		RACK LAYER					
						B12		2					



ARRIVAL DATE	CYCLE	SHOP	DN NO		PT ADM - ASSY PLANT				
6-Oct-20 12:40	2 / 4	ASSY 1	DN4120100081137A		MIN	1	MAX	2	
MBE2			PART INFORMATION		PART CAT		PACKAGING TYPE		
PT DASA WINDU AGUNG 3000122			JOB NO	QTY/KBN	BIG1		PALLET		
			NX-2840	35	AREA CODE		LANE NO		
		55223-BZ130-00				L	17		
		INSULATOR, DASH PANEL, OUTER							
						PART TYPE		WH ZONE	
		DN4120100081137ANX-2840001				SPS AREA		WBS	
		SEQ:001/1				RACK NO		RACK LAYER	
						L21		2	

ARRIVAL DATE		CYCLE		SHOP		DN NO		PT ADM - ASSY PLANT			
6-Oct-20 12:40		2 / 4		ASSY 1		DN4120100081137A		MIN	2	MAX	4
PART INFORMATION						PART CAT		PACKAGING TYPE			
MBE2								BIG1		PALLET	
PT DASA WINDU AGUNG 3000122				JOB NO		QTY/KBN		AREA CODE		LANE NO	
				NX-2841		35		L		17	
				55223-BZ140-00							
				INSULATOR, DASH PANEL, OUTER				PART TYPE		WH ZONE	
								SPS AREA		WBS	
								RACK NO		RACK LAYER	
								L21		1	

ARRIVAL DATE		CYCLE	SHOP		DN NO		PT ADM - ASSY PLANT					
6-Oct-20 12:40		2 / 4	ASSY 1		DN4120100081137A		MIN	2	MAX	4		
MBE2					PART INFORMATION		PART CAT		PACKAGING TYPE			
PT DASA WINDU AGUNG 3000122					JOB NO		QTY/KBN		BIG1		PALLET	
					NX-2841		35		AREA CODE		LANE NO	
			55223-BZ140-00						L		17	
			INSULATOR, DASH PANEL, OUTER									
			 DN4120100081137ANX-2841002						PART TYPE		WH ZONE	
						SPS AREA		WBS				
						RACK NO		RACK LAYER				
						L21		1				

ARRIVAL DATE		CYCLE		SHOP		DN NO				PT ADM - ASSY PLANT			
6-Oct-20 12:40		2 / 4		ASSY 1		DN4120100081137A				MIN	2	MAX	4
MBE2				PART INFORMATION				PART CAT		PACKAGING TYPE			
PT DASA WINDU AGUNG 3000122										JOB NO		QTY/KBN	
				NT-0476		24				AREA CODE		LANE NO	
				63310-BZB40-B0						T		17	
				HEADLINING ASSY, ROOF									
										PART TYPE		WH ZONE	
DN4120100081137ANT-0476001						JUNDATE AREA		HEADLINING					
						RACK NO		RACK LAYER					
						T08		1					

ARRIVAL DATE	CYCLE	SHOP	DN NO		PT ADM - ASSY PLANT				
6-Oct-20 12:40	2 / 4	ASSY 1	DN4120100081137A		MIN	2	MAX	4	
MBE2			PART INFORMATION		PART CAT		PACKAGING TYPE		
PT DASA WINDU AGUNG 3000122			JOB NO	QTY/KBN	BIG1		PALLET		
			NT-0476	24	AREA CODE		LANE NO		
		63310-BZB40-B0				T		17	
		HEADLINING ASSY, ROOF				PART TYPE		WH ZONE	
						JUNDATE AREA		HEADLINING	
DN4120100081137ANT-0476002				RACK NO		RACK LAYER			
SEQ:002/2				T08		1			

ARRIVAL DATE	CYCLE	SHOP	DN NO		PT ADM - ASSY PLANT				
6-Oct-20 21:20	3 / 4	ASSY 1	DN4120100081142A		MIN	1	MAX	2	
MBE2			PART INFORMATION		PART CAT		PACKAGING TYPE		
PT DASA WINDU AGUNG 3000122			JOB NO	QTY/KBN	BIG1		PALLET		
			NX-4258	30	AREA CODE		LANE NO		
		53341-BZ091-00				B		23	
		INSULATOR, HOOD							
		 DN4120100081142ANX-4258001				PART TYPE		WH ZONE	
				PRODUCTION		CHASSIS1 LH			
				RACK NO		RACK LAYER			
				B12		1			

ARRIVAL DATE		CYCLE	SHOP		DN NO		PT ADM - ASSY PLANT			
6-Oct-20 21:20		3 / 4	ASSY 1	DN4120100081142A		MIN	2	MAX	5	
MBE2				PART INFORMATION		PART CAT		PACKAGING TYPE		
PT DASA WINDU AGUNG 3000122				JOB NO	QTY/KBN	BIG1		PALLET		
				NT-0183	30	AREA CODE		LANE NO		
			53341-BZ130-00					B	23	
			INSULATOR, HOOD							
			 DN4120100081142ANT-0183001					PART TYPE		WH ZONE
					PRODUCTION		CHASSIS1 LH			
					RACK NO		RACK LAYER			
					B12		2			

ARRIVAL DATE		CYCLE		SHOP		DN NO				PT ADM - ASSY PLANT			
6-Oct-20 21:20		3 / 4		ASSY 1		DN4120100081142A				MIN	1	MAX	2
MBE2				PART INFORMATION				PART CAT		PACKAGING TYPE			
PT DASA WINDU AGUNG 3000122						JOB NO		QTY/KBN		BIG1		PALLET	
						NX-2840		35		AREA CODE		LANE NO	
				55223-BZ130-00						L		23	
				INSULATOR, DASH PANEL, OUTER									
				 DN4120100081142ANX-2840001						PART TYPE		WH ZONE	
						SPS AREA		WBS					
						RACK NO		RACK LAYER					
						L21		2					

ARRIVAL DATE		CYCLE		SHOP		DN NO		PT ADM - ASSY PLANT			
6-Oct-20 21:20		3 / 4		ASSY 1		DN4120100081142A		MIN	2	MAX	4
PART INFORMATION						PART CAT		PACKAGING TYPE			
MBE2								BIG1		PALLET	
PT DASA WINDU AGUNG 3000122				JOB NO		QTY/KBN		AREA CODE		LANE NO	
				NX-2841		35		L		23	
		55223-BZ140-00									
		INSULATOR, DASH PANEL, OUTER									
								PART TYPE		WH ZONE	
DN4120100081142ANX-2841001						SEQ:001/1		SPS AREA		WBS	
								RACK NO		RACK LAYER	
								L21		1	

ARRIVAL DATE		CYCLE		SHOP		DN NO		PT ADM - ASSY PLANT			
6-Oct-20 21:20		3 / 4		ASSY 1		DN4120100081142A		MIN	1	MAX	2
PART INFORMATION						PART CAT		PACKAGING TYPE			
MBE2								BIG1		PALLET	
PT DASA WINDU AGUNG 3000122				JOB NO		QTY/KBN		AREA CODE		LANE NO	
				NX-3797		24		T		23	
		63310-BZ691-B0									
		HEADLINING ASSY, ROOF									
		 DN4120100081142ANX-3797001SEQ:001/1						JUNDATE AREA		HEADLINING	
								RACK NO		RACK LAYER	
								T08		1	

ARRIVAL DATE		CYCLE	SHOP		DN NO		PT ADM - ASSY PLANT				
6-Oct-20 21:20		3 / 4	ASSY 1	DN4120100081142A		MIN	2	MAX	4		
MBE2				PART INFORMATION		PART CAT		PACKAGING TYPE			
PT DASA WINDU AGUNG 3000122				JOB NO	QTY/KBN	BIG1		PALLET			
				NT-0476	24	AREA CODE		LANE NO			
			63310-BZB40-B0					T		23	
			HEADLINING ASSY, ROOF					PART TYPE		WH ZONE	
								JUNDATE AREA		HEADLINING	
DN4120100081142ANT-0476001					RACK NO		RACK LAYER				
SEQ:001/1					T08		1				

ARRIVAL DATE	CYCLE	SHOP	DN NO		PT ADM - ASSY PLANT			
6-Oct-20 21:20	2 / 2	ASSY 1	DN4120100081143A		MIN	1	MAX	2
MBE2			PART INFORMATION		PART CAT		PACKAGING TYPE	
PT DASA WINDU AGUNG 3000122			JOB NO	QTY/KBN	TP1		TP-331	
			AX-0811	500	AREA CODE		LANE NO	
		17182-BZ020-00				E	23	
		ORIFICE, WATER						
		 DN4120100081143AAX-0811001						



ARRIVAL DATE	CYCLE	SHOP	DN NO		PT ADM - ASSY PLANT			
6-Oct-20 21:20	2 / 2	ASSY 1	DN4120100081143A		MIN	2	MAX	5
MBE2			PART INFORMATION		PART CAT		PACKAGING TYPE	
PT DASA WINDU AGUNG 3000122			JOB NO	QTY/KBN	TP1		TP-331	
			AX-0205	160	AREA CODE		LANE NO	
					B		23	
					PART TYPE		WH ZONE	
					PRODUCTION		CHASSIS1 RH	
		48684-BZ010-00		RACK NO		RACK LAYER		
		COVER, BEARING DUST		B16		1		
								
		DN4120100081143AAX-0205001		SEQ:001/1				

ARRIVAL DATE		CYCLE		SHOP		DN NO		PT ADM - ASSY PLANT					
6-Oct-20 21:20		2 / 2		ASSY 1		DN4120100081143A		MIN	3	MAX	10		
PART INFORMATION						PART CAT		PACKAGING TYPE					
MBE2								TP1		TP-331			
PT DASA WINDU AGUNG 3000122				JOB NO		QTY/KBN		AREA CODE		LANE NO			
				TR-0266		80		K		23			
				62671-BZ020-00						PART TYPE		WH ZONE	
				COVER, LWR BACK PANEL						SPS AREA		TRIMMING	
										RACK NO		RACK LAYER	
DN4120100081143ATR-0266001						SEQ:001/3		K18		2			

ARRIVAL DATE		CYCLE		SHOP		DN NO		PT ADM - ASSY PLANT					
6-Oct-20 21:20		2 / 2		ASSY 1		DN4120100081143A		MIN	3	MAX	10		
MBE2				PART INFORMATION		PART CAT		PACKAGING TYPE					
PT DASA WINDU AGUNG 3000122						JOB NO		QTY/KBN		TP1		TP-331	
						TR-0266		80		AREA CODE		LANE NO	
				62671-BZ020-00						K		23	
				COVER, LWR BACK PANEL						PART TYPE		WH ZONE	
				62671-BZ020-00						SPS AREA		TRIMMING	
						RACK NO		RACK LAYER					
DN4120100081143ATR-0266002						K18		2					
SEQ:002/3													

ARRIVAL DATE		CYCLE		SHOP		DN NO				PT ADM - ASSY PLANT			
6-Oct-20 21:20		2 / 2		ASSY 1		DN4120100081143A				MIN	3	MAX	10
MBE2						PART INFORMATION				PART CAT		PACKAGING TYPE	
PT DASA WINDU AGUNG 3000122						JOB NO		QTY/KBN		TP1		TP-331	
						TR-0266		80		AREA CODE		LANE NO	
										K		23	
										PART TYPE		WH ZONE	
										SPS AREA		TRIMMING	
						62671-BZ020-00		RACK NO		RACK LAYER			
						COVER, LWR BACK PANEL		K18		2			
													
						DN4120100081143ATR-0266003		SEQ:003/3					

ARRIVAL DATE		CYCLE		SHOP		DN NO		PT ADM - ASSY PLANT					
6-Oct-20 21:20		2 / 2		ASSY 1		DN4120100081143A		MIN	1	MAX	3		
PART INFORMATION						PART CAT		PACKAGING TYPE					
MBE2								TP1		TP-331			
PT DASA WINDU AGUNG 3000122				JOB NO		QTY/KBN		AREA CODE		LANE NO			
				NX-0804		200		A		23			
				74348-BZ060-B1						PART TYPE		WH ZONE	
				HOLDER, VISOR (RS76)						PRODUCTION		TRIMMING LH	
										RACK NO		RACK LAYER	
DN4120100081143ANX-0804001						SEQ:001/1		A15		6			

ARRIVAL DATE		CYCLE	SHOP		DN NO		PT ADM - ASSY PLANT			
6-Oct-20 21:20		2 / 2	ASSY 1	DN4120100081143A		MIN	1	MAX	2	
MBE2				PART INFORMATION		PART CAT		PACKAGING TYPE		
PT DASA WINDU AGUNG 3000122				JOB NO	QTY/KBN	TP1		NON TP		
				AX-2804	1000	AREA CODE		LANE NO		
			90044-68040-B0		B		23			
			CLIP (N1)		PART TYPE		WH ZONE			
			 DN4120100081143AAX-2804001		PRODUCTION		CHASSIS1 RH			
		RACK NO		RACK LAYER						
		B22		3						

ARRIVAL DATE		CYCLE		SHOP		DN NO		PT ADM - ASSY PLANT					
6-Oct-20 21:20		2 / 2		ASSY 1		DN4120100081143A		MIN	1	MAX	2		
MBE2				PART INFORMATION		PART CAT		PACKAGING TYPE					
PT DASA WINDU AGUNG 3000122						JOB NO		QTY/KBN		TP1		TP-331	
						NX-4256		500		AREA CODE		LANE NO	
				9004A-46132-C0						D		23	
				CLIP									
				 DN4120100081143ANX-4256001									

ARRIVAL DATE		CYCLE		SHOP		DN NO				PT ADM - ASSY PLANT			
6-Oct-20 21:20		2 / 2		ASSY 1		DN4120100081143A				MIN	2	MAX	5
MBE2						PART INFORMATION				PART CAT		PACKAGING TYPE	
PT DASA WINDU AGUNG 3000122						JOB NO		QTY/KBN		TP1		TP-332	
						AX-1897		1500		AREA CODE		LANE NO	
				9004A-95048-00						B		23	
				PLUG, HOLE									
				 DN4120100081143AAX-1897001									

ARRIVAL DATE		CYCLE		SHOP		DN NO		PT ADM - ASSY PLANT					
7-Oct-20 1:45		4 / 4		ASSY 1		DN4120100081146A		MIN	2	MAX	5		
PART INFORMATION						PART CAT		PACKAGING TYPE					
MBE2								BIG1		PALLET			
PT DASA WINDU AGUNG 3000122								AREA CODE		LANE NO			
						JOB NO		QTY/KBN		B		5	
				NT-0183		30							
				53341-BZ130-00									
				INSULATOR, HOOD									
													
				DN4120100081146ANT-0183001				SEQ:001/1					

PART TYPE		WH ZONE	
PRODUCTION		CHASSIS1 LH	
RACK NO		RACK LAYER	
B12		2	

ARRIVAL DATE	CYCLE	SHOP		DN NO		PT ADM - ASSY PLANT				
7-Oct-20 1:45	4 / 4	ASSY 1	DN4120100081146A			MIN	2	MAX	4	
MBE2			PART INFORMATION			PART CAT		PACKAGING TYPE		
PT DASA WINDU AGUNG 3000122			JOB NO	QTY/KBN		BIG1		PALLET		
			NX-2841	35		AREA CODE		LANE NO		
		55223-BZ140-00					L		5	
		INSULATOR, DASH PANEL, OUTER					PART TYPE		WH ZONE	
					SPS AREA		WBS			
DN4120100081146ANX-2841001					RACK NO		RACK LAYER			
SEQ:001/1					L21		1			

ARRIVAL DATE	CYCLE	SHOP		DN NO		PT ADM - ASSY PLANT			
7-Oct-20 1:45	4 / 4	ASSY 1	DN4120100081146A			MIN	1	MAX	2
MBE2			PART INFORMATION			PART CAT		PACKAGING TYPE	
PT DASA WINDU AGUNG 3000122			JOB NO	QTY/KBN		BIG1		PALLET	
			NX-3016	24		AREA CODE		LANE NO	
		63310-BZ850-B0			T		5		
		HEADLINING ASSY, ROOF			PART TYPE		WH ZONE		
					JUNDATE AREA		HEADLINING		
		DN4120100081146ANX-3016001			RACK NO		RACK LAYER		
		SEQ:001/1			T08		1		

ARRIVAL DATE	CYCLE	SHOP	DN NO		PT ADM - ASSY PLANT			
7-Oct-20 1:45	4 / 4	ASSY 1	DN4120100081146A		MIN	1	MAX	2
MBE2			PART INFORMATION		PART CAT		PACKAGING TYPE	
PT DASA WINDU AGUNG 3000122			JOB NO	QTY/KBN	BIG1		PALLET	
			NT-0475	24	AREA CODE		LANE NO	
		63310-BZB20-B0			T		5	
		HEADLINING ASSY, ROOF		PART TYPE		WH ZONE		
				JUNDATE AREA		HEADLINING		
		DN4120100081146ANT-0475001		RACK NO		RACK LAYER		
SEQ:001/1		T08		1				

ARRIVAL DATE	CYCLE	SHOP		DN NO		PT ADM - ASSY PLANT				
7-Oct-20 1:45	4 / 4	ASSY 1	DN4120100081146A			MIN	2	MAX	4	
MBE2			PART INFORMATION			PART CAT		PACKAGING TYPE		
PT DASA WINDU AGUNG 3000122			JOB NO	QTY/KBN		BIG1		PALLET		
			NT-0476	24		AREA CODE		LANE NO		
		63310-BZB40-B0					T		5	
		HEADLINING ASSY, ROOF					PART TYPE		WH ZONE	
							JUNDATE AREA		HEADLINING	
		DN4120100081146ANT-0476001					RACK NO		RACK LAYER	
		SEQ:001/1					T08		1	

ARRIVAL DATE	CYCLE	SHOP		DN NO		PT ADM - ASSY PLANT				
7-Oct-20 1:45	4 / 4	ASSY 1	DN4120100081146A			MIN	1	MAX	2	
MBE2			PART INFORMATION			PART CAT		PACKAGING TYPE		
PT DASA WINDU AGUNG 3000122			JOB NO	QTY/KBN		BIG1		PALLET		
			NT-0477		24		AREA CODE		LANE NO	
		63310-BZB60-B0								
		HEADLINING ASSY, ROOF								
		 DN4120100081146ANT-0477001 <span style="float:right">SEQ:001/1</span>								
						PART TYPE		WH ZONE		
						JUNDATE AREA		HEADLINING		
						RACK NO		RACK LAYER		
						T08		1		

ARRIVAL DATE		CYCLE		SHOP		DN NO		PT ADM - ASSY PLANT					
6-Oct-20 7:50		1 / 3		ASSY 2		DN4120100081152A		MIN	1	MAX	5		
MBE3						PART INFORMATION		PART CAT		PACKAGING TYPE			
PT DASA WINDU AGUNG 3000122						JOB NO		QTY/KBN		G5-NTP1		NON TP	
						GT-2239		25		AREA CODE		LANE NO	
				58431-BZ010-00						H		8	
				SILENCER, ENGINE ROOM SIDE, FR RH						PART TYPE		WH ZONE	
										PRODUCTION		FINAL	
DN4120100081152AGT-2239001						SEQ:001/4		RACK NO		RACK LAYER			
								H14		2			

ARRIVAL DATE	CYCLE	SHOP	DN NO		PT ADM - ASSY PLANT				
6-Oct-20 7:50	1 / 3	ASSY 2	DN4120100081152A		MIN	1	MAX	5	
MBE3			PART INFORMATION		PART CAT		PACKAGING TYPE		
PT DASA WINDU AGUNG 3000122			JOB NO	QTY/KBN	G5-NTP1		NON TP		
			GT-2239	25	AREA CODE		LANE NO		
		58431-BZ010-00				H		8	
		SILENCER, ENGINE ROOM SIDE, FR RH				PART TYPE		WH ZONE	
						PRODUCTION		FINAL	
		DN4120100081152AGT-2239002				RACK NO		RACK LAYER	
		SEQ:002/4				H14		2	

ARRIVAL DATE	CYCLE	SHOP	DN NO		PT ADM - ASSY PLANT			
6-Oct-20 7:50	1 / 3	ASSY 2	DN4120100081152A		MIN	1	MAX	5
MBE3			PART INFORMATION		PART CAT		PACKAGING TYPE	
PT DASA WINDU AGUNG 3000122			JOB NO	QTY/KBN	G5-NTP1		NON TP	
			GT-2239	25	AREA CODE		LANE NO	
		58431-BZ010-00		H		8		
		SILENCER, ENGINE ROOM SIDE, FR RH		PART TYPE		WH ZONE		
				PRODUCTION		FINAL		
		DN4120100081152AGT-2239003		RACK NO		RACK LAYER		
		SEQ:003/4		H14		2		

ARRIVAL DATE	CYCLE	SHOP	DN NO		PT ADM - ASSY PLANT			
6-Oct-20 7:50	1 / 3	ASSY 2	DN4120100081152A		MIN	1	MAX	5
MBE3			PART INFORMATION		PART CAT		PACKAGING TYPE	
PT DASA WINDU AGUNG 3000122			JOB NO	QTY/KBN	G5-NTP1		NON TP	
			GT-2239	25	AREA CODE		LANE NO	
		58431-BZ010-00		H		8		
		SILENCER, ENGINE ROOM SIDE, FR RH		PART TYPE		WH ZONE		
				PRODUCTION		FINAL		
		DN4120100081152AGT-2239004		RACK NO		RACK LAYER		
		SEQ:004/4		H14		2		



ARRIVAL DATE		CYCLE		SHOP		DN NO		PT ADM - ASSY PLANT					
6-Oct-20 7:50		1 / 3		ASSY 2		DN4120100081152A		MIN	1	MAX	5		
MBE3						PART INFORMATION		PART CAT		PACKAGING TYPE			
PT DASA WINDU AGUNG 3000122						JOB NO		QTY/KBN		G5-NTP1		NON TP	
						GT-2243		25		AREA CODE		LANE NO	
				58441-BZ020-00						H		8	
				SILENCER, ENGINE ROOM SIDE, FR LH						PART TYPE		WH ZONE	
										PRODUCTION		FINAL	
DN4120100081152AGT-2243001						RACK NO		RACK LAYER					
SEQ:001/4						H06		1					

ARRIVAL DATE	CYCLE	SHOP	DN NO		PT ADM - ASSY PLANT			
6-Oct-20 7:50	1 / 3	ASSY 2	DN4120100081152A		MIN	1	MAX	5
MBE3			PART INFORMATION		PART CAT		PACKAGING TYPE	
PT DASA WINDU AGUNG 3000122			JOB NO	QTY/KBN	G5-NTP1		NON TP	
			GT-2243	25	AREA CODE		LANE NO	
		58441-BZ020-00		H		8		
		SILENCER, ENGINE ROOM SIDE, FR LH		PART TYPE		WH ZONE		
				PRODUCTION		FINAL		
		DN4120100081152AGT-2243002		RACK NO		RACK LAYER		
		SEQ:002/4		H06		1		

ARRIVAL DATE		CYCLE		SHOP		DN NO		PT ADM - ASSY PLANT					
6-Oct-20 7:50		1 / 3		ASSY 2		DN4120100081152A		MIN	1	MAX	5		
MBE3						PART INFORMATION		PART CAT		PACKAGING TYPE			
PT DASA WINDU AGUNG 3000122						JOB NO		QTY/KBN		G5-NTP1		NON TP	
						GT-2243		25		AREA CODE		LANE NO	
				58441-BZ020-00						H		8	
				SILENCER, ENGINE ROOM SIDE, FR LH						PART TYPE		WH ZONE	
 DN4120100081152AGT-2243003						PRODUCTION		FINAL					
						RACK NO		RACK LAYER					
						H06		1					
						SEQ:003/4							

ARRIVAL DATE	CYCLE	SHOP	DN NO		PT ADM - ASSY PLANT			
6-Oct-20 7:50	1 / 3	ASSY 2	DN4120100081152A		MIN	1	MAX	5
MBE3			PART INFORMATION		PART CAT		PACKAGING TYPE	
PT DASA WINDU AGUNG 3000122			JOB NO	QTY/KBN	G5-NTP1		NON TP	
			GT-2243	25	AREA CODE		LANE NO	
		58441-BZ020-00		H		8		
		SILENCER, ENGINE ROOM SIDE, FR LH		PART TYPE		WH ZONE		
				PRODUCTION		FINAL		
		DN4120100081152AGT-2243004		RACK NO		RACK LAYER		
		SEQ:004/4		H06		1		

ARRIVAL DATE	CYCLE	SHOP	DN NO		PT ADM - ASSY PLANT				
6-Oct-20 7:50	1 / 3	ASSY 2	DN4120100081152A		MIN	1	MAX	2	
MBE3			PART INFORMATION		PART CAT		PACKAGING TYPE		
PT DASA WINDU AGUNG 3000122			JOB NO	QTY/KBN	G5-NTP1		NON TP		
			GT-5547	20	AREA CODE		LANE NO		
		58441-BZ100-00				H		8	
		SILENCER, ENGINE ROOM SIDE, FR LH				PART TYPE		WH ZONE	
						PRODUCTION		FINAL	
		DN4120100081152AGT-5547001				RACK NO		RACK LAYER	
		SEQ:001/1				H05		1	

ARRIVAL DATE	CYCLE	SHOP	DN NO		PT ADM - ASSY PLANT				
6-Oct-20 8:10	1 / 6	ASSY 2	DN4120100081153A		MIN	1	MAX	3	
MBE3			PART INFORMATION		PART CAT		PACKAGING TYPE		
PT DASA WINDU AGUNG 3000122			JOB NO	QTY/KBN	G6-BIG1		PALLET		
			NX-4258	30	AREA CODE		LANE NO		
		53341-BZ091-00				C		9	
		INSULATOR, HOOD				PART TYPE		WH ZONE	
						SPS AREA		DOOR LESS	
		DN4120100081153ANX-4258001				RACK NO		RACK LAYER	
		SEQ:001/1				C17		1	

ARRIVAL DATE	CYCLE	SHOP	DN NO		PT ADM - ASSY PLANT				
6-Oct-20 8:10	1 / 6	ASSY 2	DN4120100081153A		MIN	1	MAX	2	
MBE3			PART INFORMATION		PART CAT		PACKAGING TYPE		
PT DASA WINDU AGUNG 3000122			JOB NO	QTY/KBN	G6-BIG1		PALLET		
			NX-2840	35	AREA CODE		LANE NO		
					C		9		
					55223-BZ130-00				
		INSULATOR, DASH PANEL, OUTER		PART TYPE		WH ZONE			
		DN4120100081153ANX-2840001		SEQ:001/1		SPS AREA		DOOR LESS	
		RACK NO		RACK LAYER					
		C17		1					

ARRIVAL DATE	CYCLE	SHOP	DN NO		PT ADM - ASSY PLANT			
6-Oct-20 8:10	1 / 6	ASSY 2	DN4120100081153A		MIN	1	MAX	2
MBE3			PART INFORMATION		PART CAT		PACKAGING TYPE	
PT DASA WINDU AGUNG 3000122			JOB NO	QTY/KBN	G6-BIG1		PALLET	
			NX-2841	35	AREA CODE		LANE NO	
					C		9	
			55223-BZ140-00		PART TYPE		WH ZONE	
		INSULATOR, DASH PANEL, OUTER		SPS AREA		DOOR LESS		
		RACK NO		RACK LAYER				
		C17		3				
		DN4120100081153ANX-2841001		SEQ:001/1				

ARRIVAL DATE	CYCLE	SHOP	DN NO		PT ADM - ASSY PLANT				
6-Oct-20 8:10	1 / 6	ASSY 2	DN4120100081153A		MIN	1	MAX	3	
MBE3			PART INFORMATION		PART CAT		PACKAGING TYPE		
PT DASA WINDU AGUNG 3000122			JOB NO	QTY/KBN	G6-BIG1		PALLET		
			NX-3797	24	AREA CODE		LANE NO		
					J		9		
					63310-BZ691-B0				
		HEADLINING ASSY, ROOF		PART TYPE		WH ZONE			
		DN4120100081153ANX-3797001		SEQ:001/1		SPS AREA		TRIMMING 1	
		RACK NO		RACK LAYER					
		J23		1					

ARRIVAL DATE	CYCLE	SHOP	DN NO		PT ADM - ASSY PLANT				
6-Oct-20 8:10	1 / 6	ASSY 2	DN4120100081153A		MIN	1	MAX	2	
MBE3			PART INFORMATION		PART CAT		PACKAGING TYPE		
PT DASA WINDU AGUNG 3000122			JOB NO	QTY/KBN	G6-BIG1		PALLET		
			GT-4423	10	AREA CODE		LANE NO		
					J		9		
63311-BZ310-B0		HEADLINING, ROOF		PART TYPE		WH ZONE			
		DN4120100081153AGT-4423001		SEQ:001/1		SPS AREA		TRIMMING 1	
						RACK NO		RACK LAYER	
						J23		1	

ARRIVAL DATE		CYCLE		SHOP		DN NO		PT ADM - ASSY PLANT					
6-Oct-20 8:10		1 / 6		ASSY 2		DN4120100081154A		MIN	1	MAX	3		
PART INFORMATION						PART CAT		PACKAGING TYPE					
MBE3								G6-BIG2		PALLET			
PT DASA WINDU AGUNG 3000122						JOB NO		QTY/KBN		AREA CODE		LANE NO	
						GT-3690		24					
						63311-BZ240-B1				J		9	
						HEADLINING, ROOF, NO.1				PART TYPE		WH ZONE	
										SPS AREA		TRIMMING 1	
								RACK NO		RACK LAYER			
								J23		1			

ARRIVAL DATE	CYCLE	SHOP	DN NO		PT ADM - ASSY PLANT			
6-Oct-20 8:10	1 / 6	ASSY 2	DN4120100081154A		MIN	1	MAX	2
MBE3			PART INFORMATION		PART CAT		PACKAGING TYPE	
PT DASA WINDU AGUNG 3000122			JOB NO	QTY/KBN	G6-BIG2		PALLET	
			GT-3693	24	AREA CODE		LANE NO	
			63311-BZ270-B1		J		9	
			HEADLINING, ROOF, NO.1					
				PART TYPE		WH ZONE		
DN4120100081154AGT-3693001		SEQ:001/1		SPS AREA		TRIMMING 1		
				RACK NO		RACK LAYER		
				J23		1		

ARRIVAL DATE	CYCLE	SHOP	DN NO		PT ADM - ASSY PLANT			
6-Oct-20 8:10	1 / 6	ASSY 2	DN4120100081155A		MIN	1	MAX	3
MBE3			PART INFORMATION		PART CAT		PACKAGING TYPE	
PT DASA WINDU AGUNG 3000122			JOB NO	QTY/KBN	G6-BIG1		PALLET	
			GT-5606	10	AREA CODE		LANE NO	
			63311-BZ640-B0		J		9	
			HEADLINING, ROOF		PART TYPE		WH ZONE	
		 DN4120100081155AGT-5606001		SEQ:001/1		SPS AREA		TRIMMING 1
RACK NO						RACK LAYER		
J23						1		

ARRIVAL DATE		CYCLE		SHOP		DN NO				PT ADM - ASSY PLANT			
6-Oct-20 10:15		1 / 3		ASSY 2		DN4120100081158A				MIN	2	MAX	7
MBE3						PART INFORMATION				PART CAT		PACKAGING TYPE	
PT DASA WINDU AGUNG 3000122						JOB NO		QTY/KBN		G5-TP1		TP-331	
						GT-4247		40		AREA CODE		LANE NO	
						42638-BZ221-00				Q		12	
						ORNAMENT, WHEEL HUB							
										PART TYPE		WH ZONE	
DN4120100081158AGT-4247001				SEQ:001/7		SPS AREA		FINAL					
				RACK NO		RACK LAYER							
				Q10		2							



ARRIVAL DATE		CYCLE		SHOP		DN NO		PT ADM - ASSY PLANT					
6-Oct-20 10:15		1 / 3		ASSY 2		DN4120100081158A		MIN	2	MAX	7		
MBE3						PART INFORMATION		PART CAT		PACKAGING TYPE			
PT DASA WINDU AGUNG 3000122						JOB NO		QTY/KBN		G5-TP1		TP-331	
						GT-4247		40		AREA CODE		LANE NO	
				42638-BZ221-00		Q		12					
				ORNAMENT, WHEEL HUB		PART TYPE		WH ZONE					
						SPS AREA		FINAL					
						RACK NO		RACK LAYER					
						Q10		2					
				DN4120100081158AGT-4247002		SEQ:002/7							

ARRIVAL DATE		CYCLE		SHOP		DN NO		PT ADM - ASSY PLANT					
6-Oct-20 10:15		1 / 3		ASSY 2		DN4120100081158A		MIN	2	MAX	7		
PART INFORMATION						PART CAT		PACKAGING TYPE					
MBE3								G5-TP1		TP-331			
PT DASA WINDU AGUNG 3000122						JOB NO		QTY/KBN		AREA CODE		LANE NO	
						GT-4247		40		Q		12	
						42638-BZ221-00							
						ORNAMENT, WHEEL HUB							
										RACK NO		RACK LAYER	
DN4120100081158AGT-4247003				SEQ:003/7		Q10		2					

ARRIVAL DATE		CYCLE		SHOP		DN NO		PT ADM - ASSY PLANT					
6-Oct-20 10:15		1 / 3		ASSY 2		DN4120100081158A		MIN	2	MAX	7		
MBE3						PART INFORMATION		PART CAT		PACKAGING TYPE			
PT DASA WINDU AGUNG 3000122						JOB NO		QTY/KBN		G5-TP1		TP-331	
						GT-4247		40		AREA CODE		LANE NO	
						42638-BZ221-00				Q		12	
						ORNAMENT, WHEEL HUB				PART TYPE		WH ZONE	
										SPS AREA		FINAL	
DN4120100081158AGT-4247004				SEQ:004/7		RACK NO		RACK LAYER					
						Q10		2					

ARRIVAL DATE		CYCLE		SHOP		DN NO		PT ADM - ASSY PLANT					
6-Oct-20 10:15		1 / 3		ASSY 2		DN4120100081158A		MIN	2	MAX	7		
MBE3						PART INFORMATION		PART CAT		PACKAGING TYPE			
PT DASA WINDU AGUNG 3000122						JOB NO		QTY/KBN		G5-TP1		TP-331	
						GT-4247		40		AREA CODE		LANE NO	
						42638-BZ221-00				Q		12	
						ORNAMENT, WHEEL HUB				PART TYPE		WH ZONE	
										SPS AREA		FINAL	
DN4120100081158AGT-4247005				SEQ:005/7		RACK NO		RACK LAYER					
						Q10		2					

ARRIVAL DATE		CYCLE		SHOP		DN NO		PT ADM - ASSY PLANT					
6-Oct-20 10:15		1 / 3		ASSY 2		DN4120100081158A		MIN	2	MAX	7		
MBE3						PART INFORMATION		PART CAT		PACKAGING TYPE			
PT DASA WINDU AGUNG 3000122						JOB NO		QTY/KBN		G5-TP1		TP-331	
						GT-4247		40		AREA CODE		LANE NO	
				42638-BZ221-00		Q		12					
				ORNAMENT, WHEEL HUB		PART TYPE		WH ZONE					
						SPS AREA		FINAL					
						RACK NO		RACK LAYER		Q10		2	
						DN4120100081158AGT-4247006		SEQ:006/7					

ARRIVAL DATE		CYCLE		SHOP		DN NO		PT ADM - ASSY PLANT					
6-Oct-20 10:15		1 / 3		ASSY 2		DN4120100081158A		MIN	2	MAX	7		
PART INFORMATION						PART CAT		PACKAGING TYPE					
MBE3								G5-TP1		TP-331			
PT DASA WINDU AGUNG 3000122						JOB NO		QTY/KBN		AREA CODE		LANE NO	
						GT-4247		40		Q		12	
						42638-BZ221-00							
						ORNAMENT, WHEEL HUB							
										RACK NO		RACK LAYER	
DN4120100081158AGT-4247007				SEQ:007/7		Q10		2					

ARRIVAL DATE		CYCLE		SHOP		DN NO		PT ADM - ASSY PLANT					
6-Oct-20 10:15		1 / 3		ASSY 2		DN4120100081158A		MIN	1	MAX	4		
MBE3						PART INFORMATION		PART CAT		PACKAGING TYPE			
PT DASA WINDU AGUNG 3000122						JOB NO		QTY/KBN		G5-TP1		TP-331	
						GT-5372		40		AREA CODE		LANE NO	
						42638-BZ650-00				I		12	
						ORNAMENT, WHEEL HUB							
													
DN4120100081158AGT-5372001				SEQ:001/1				RACK NO		RACK LAYER			
								I23		1			

ARRIVAL DATE	CYCLE	SHOP	DN NO		PT ADM - ASSY PLANT			
6-Oct-20 10:15	1 / 3	ASSY 2	DN4120100081158A		MIN	1	MAX	3
MBE3			PART INFORMATION		PART CAT		PACKAGING TYPE	
PT DASA WINDU AGUNG 3000122			JOB NO	QTY/KBN	G5-TP1		TP-331	
			AX-0205	160	AREA CODE		LANE NO	
		B			12			
		48684-BZ010-00		PART TYPE		WH ZONE		
COVER, BEARING DUST		JUNDATE AREA		SUSPENSI				
		RACK NO		RACK LAYER				
DN4120100081158AAX-0205001		B03		1				
SEQ:001/3								

ARRIVAL DATE	CYCLE	SHOP	DN NO		PT ADM - ASSY PLANT					
6-Oct-20 10:15	1 / 3	ASSY 2	DN4120100081158A		MIN	1	MAX	3		
MBE3			PART INFORMATION		PART CAT		PACKAGING TYPE			
PT DASA WINDU AGUNG 3000122			JOB NO		QTY/KBN		G5-TP1		TP-331	
			AX-0205		160		AREA CODE		LANE NO	
		48684-BZ010-00								
		COVER, BEARING DUST								
		 DN4120100081158AAX-0205002 <span style="float:right">SEQ:002/3</span>								
		B 12								
		PART TYPE				WH ZONE				
		JUNDATE AREA				SUSPENSI				
		RACK NO				RACK LAYER				
		B03				1				

ARRIVAL DATE		CYCLE		SHOP		DN NO		PT ADM - ASSY PLANT				
6-Oct-20 10:15		1 / 3		ASSY 2		DN4120100081158A		MIN	1	MAX	3	
MBE3						PART INFORMATION		PART CAT		PACKAGING TYPE		
PT DASA WINDU AGUNG 3000122						JOB NO		QTY/KBN		G5-TP1		TP-331
						AX-0205		160		AREA CODE		LANE NO
				48684-BZ010-00		B		12				
				COVER, BEARING DUST		PART TYPE		WH ZONE				
						JUNDATE AREA		SUSPENSI				
						RACK NO		RACK LAYER				
						B03		1				
				DN4120100081158AAX-0205003		SEQ:003/3						

ARRIVAL DATE		CYCLE		SHOP		DN NO		PT ADM - ASSY PLANT					
6-Oct-20 10:15		1 / 3		ASSY 2		DN4120100081158A		MIN	1	MAX	2		
MBE3						PART CAT		PACKAGING TYPE					
PT DASA WINDU AGUNG 3000122						JOB NO		QTY/KBN		G5-TP1		TP-331	
						AA-2354		100		AREA CODE		LANE NO	
				55547-BZ030-C1						Q		12	
				COVER, REMOTE CONTROL MIRROR HOLE									
						SPS AREA		FINAL					
DN4120100081158AAA-2354001						RACK NO		RACK LAYER					
						Q04		2					

ARRIVAL DATE		CYCLE		SHOP		DN NO				PT ADM - ASSY PLANT			
6-Oct-20 10:15		1 / 3		ASSY 2		DN4120100081158A				MIN	1	MAX	2
MBE3						PART INFORMATION				PART CAT		PACKAGING TYPE	
PT DASA WINDU AGUNG 3000122						JOB NO		QTY/KBN		G5-TP1		TP-331	
						TR-0266		80		AREA CODE		LANE NO	
				62671-BZ020-00						G		12	
				COVER, LWR BACK PANEL						PART TYPE		WH ZONE	
				DN4120100081158ATR-0266001				SEQ:001/1		PRODUCTION		TRIMMING	
						RACK NO		RACK LAYER		G05		2	

ARRIVAL DATE		CYCLE	SHOP		DN NO		PT ADM - ASSY PLANT					
6-Oct-20 10:15		1 / 3	ASSY 2		DN4120100081158A		MIN	1	MAX	3		
MBE3					PART INFORMATION		PART CAT		PACKAGING TYPE			
PT DASA WINDU AGUNG 3000122					JOB NO	QTY/KBN	G5-TP1		TP-331			
					GT-5040		150	AREA CODE		LANE NO		
			69043-BZ011-00						G		12	
			STOPPER SUB-ASSY, SLIDE DOOR DOWN FEMALE									
					DN4120100081158AGT-5040001						SEQ:001/2	
					PART TYPE		WH ZONE					
					PRODUCTION		TRIMMING					
					RACK NO		RACK LAYER					
					G06		4					

ARRIVAL DATE		CYCLE		SHOP		DN NO		PT ADM - ASSY PLANT						
6-Oct-20 10:15		1 / 3		ASSY 2		DN4120100081158A		MIN	1	MAX	3			
MBE3						PART INFORMATION		PART CAT		PACKAGING TYPE				
PT DASA WINDU AGUNG 3000122					JOB NO		QTY/KBN		G5-TP1		TP-331			
					GT-5040		150		AREA CODE		LANE NO			
					69043-BZ011-00						G		12	
					STOPPER SUB-ASSY, SLIDE DOOR DOWN FEMALE									
											PART TYPE		WH ZONE	
DN4120100081158AGT-5040002						PRODUCTION		TRIMMING						
						RACK NO		RACK LAYER						
						G06		4						
SEQ:002/2														

ARRIVAL DATE		CYCLE		SHOP		DN NO		PT ADM - ASSY PLANT					
6-Oct-20 10:15		1 / 3		ASSY 2		DN4120100081158A		MIN	1	MAX	2		
MBE3						PART INFORMATION		PART CAT		PACKAGING TYPE			
PT DASA WINDU AGUNG 3000122						JOB NO		QTY/KBN		G5-TP1		TP-331	
						AA-2356		600		AREA CODE		LANE NO	
						69743-BZ040-C0				D		12	
						BUTTON, DOOR LOCK CONTROL KNOB							
										PART TYPE		WH ZONE	
				DN4120100081158AAA-2356001		SEQ:001/1		SPS AREA		DOOR LESS			
								RACK NO		RACK LAYER			
								D17		3			

ARRIVAL DATE	CYCLE	SHOP	DN NO		PT ADM - ASSY PLANT						
6-Oct-20 10:15	1 / 3	ASSY 2	DN4120100081158A		MIN	1	MAX	2			
MBE3			PART INFORMATION		PART CAT		PACKAGING TYPE				
PT DASA WINDU AGUNG 3000122			JOB NO	QTY/KBN	G5-TP1		TP-331				
			GT-0689	200	AREA CODE		LANE NO				
			69749-BZ050-00		D		12				
			CLAMP, DOOR LOCK LINK		PART TYPE		WH ZONE				
					DN4120100081158AGT-0689001		SEQ:001/1		SPS AREA		DOOR LESS
				RACK NO		RACK LAYER		D15		3	

ARRIVAL DATE	CYCLE	SHOP	DN NO		PT ADM - ASSY PLANT			
6-Oct-20 10:15	1 / 3	ASSY 2	DN4120100081158A		MIN	0	MAX	0
MBE3			PART INFORMATION		PART CAT		PACKAGING TYPE	
PT DASA WINDU AGUNG 3000122			JOB NO	QTY/KBN	G5-TP1		TP-331	
			TR-2197	100	AREA CODE		LANE NO	
					G		12	
					PART TYPE		WH ZONE	
					PRODUCTION		TRIMMING	
		74348-BZ060-B0		RACK NO		RACK LAYER		
		HOLDER, VISOR-105B		G05		2		
								
		DN4120100081158ATR-2197001		SEQ:001/2				

ARRIVAL DATE		CYCLE		SHOP		DN NO		PT ADM - ASSY PLANT					
6-Oct-20 10:15		1 / 3		ASSY 2		DN4120100081158A		MIN	0	MAX	0		
PART INFORMATION						PART CAT		PACKAGING TYPE					
MBE3								G5-TP1		TP-331			
PT DASA WINDU AGUNG 3000122				JOB NO		QTY/KBN		AREA CODE		LANE NO			
				TR-2197		100		G		12			
				74348-BZ060-B0						PART TYPE		WH ZONE	
				HOLDER, VISOR-105B						PRODUCTION		TRIMMING	
										RACK NO		RACK LAYER	
DN4120100081158ATR-2197002						SEQ:002/2		G05		2			

ARRIVAL DATE		CYCLE		SHOP		DN NO				PT ADM - ASSY PLANT			
6-Oct-20 10:15		1 / 3		ASSY 2		DN4120100081158A				MIN	1	MAX	2
MBE3						PART INFORMATION				PART CAT		PACKAGING TYPE	
PT DASA WINDU AGUNG 3000122						JOB NO		QTY/KBN		G5-TP1		TP-331	
						NX-0804		200		AREA CODE		LANE NO	
										G		12	
										PART TYPE		WH ZONE	
										PRODUCTION		TRIMMING	
74348-BZ060-B1		HOLDER, VISOR (RS76)				RACK NO		RACK LAYER					
						DN4120100081158ANX-0804001		SEQ:001/1		G07		3	


ARRIVAL DATE	CYCLE	SHOP	DN NO		PT ADM - ASSY PLANT			
6-Oct-20 10:15	1 / 3	ASSY 2	DN4120100081158A		MIN	1	MAX	2
MBE3			PART INFORMATION		PART CAT		PACKAGING TYPE	
PT DASA WINDU AGUNG 3000122			JOB NO	QTY/KBN	G5-TP1		TP-331	
			GT-0800	110	AREA CODE		LANE NO	
					Q		12	
					PART TYPE		WH ZONE	
					SPS AREA		FINAL	
		74451-BZ050-00		RACK NO		RACK LAYER		
		BOLT, BATTERY CLAMP		Q10		2		
								
		DN4120100081158AGT-0800001		SEQ:001/1				

ARRIVAL DATE		CYCLE		SHOP		DN NO		PT ADM - ASSY PLANT					
6-Oct-20 10:15		1 / 3		ASSY 2		DN4120100081158A		MIN	1	MAX	2		
MBE3						PART INFORMATION		PART CAT		PACKAGING TYPE			
PT DASA WINDU AGUNG 3000122					JOB NO		QTY/KBN		G5-TP1		NON TP		
					AX-2804		1000		AREA CODE		LANE NO		
				90044-68040-B0						G		12	
				CLIP (N1)									
													
				DN4120100081158AAX-2804001						SEQ:001/1		G03	

ARRIVAL DATE		CYCLE		SHOP		DN NO		PT ADM - ASSY PLANT					
6-Oct-20 10:15		1 / 3		ASSY 2		DN4120100081158A		MIN	1	MAX	4		
MBE3						PART INFORMATION		PART CAT		PACKAGING TYPE			
PT DASA WINDU AGUNG 3000122						JOB NO	QTY/KBN	G5-TP1		TP-331			
						GT-2833		1000		AREA CODE		LANE NO	
						9004A-53002-00		E		12			
						FASTENER HOOK		PART TYPE		WH ZONE			
								JUNDATE AREA		PEDAL			
						DN4120100081158AGT-2833001		RACK NO		RACK LAYER			
						SEQ:001/2		E28		2			

ARRIVAL DATE	CYCLE	SHOP	DN NO		PT ADM - ASSY PLANT				
6-Oct-20 10:15	1 / 3	ASSY 2	DN4120100081158A		MIN	1	MAX	4	
MBE3			PART INFORMATION		PART CAT		PACKAGING TYPE		
PT DASA WINDU AGUNG 3000122			JOB NO	QTY/KBN	G5-TP1		TP-331		
			GT-2833	1000	AREA CODE		LANE NO		
					A		12		
				9004A-53002-00		PART TYPE		WH ZONE	
		FASTENER HOOK		PRODUCTION		PBS			
				RACK NO		RACK LAYER			
		DN4120100081158AGT-2833002		SEQ:002/2		A04		1	

ARRIVAL DATE	CYCLE	SHOP	DN NO		PT ADM - ASSY PLANT				
6-Oct-20 10:35	2 / 6	ASSY 2	DN4120100081159A		MIN	1	MAX	3	
MBE3			PART INFORMATION		PART CAT		PACKAGING TYPE		
PT DASA WINDU AGUNG 3000122			JOB NO	QTY/KBN	G6-BIG1		PALLET		
			NX-3797	24	AREA CODE		LANE NO		
					J		13		
		63310-BZ691-B0				PART TYPE		WH ZONE	
		HEADLINING ASSY, ROOF				SPS AREA		TRIMMING 1	
						RACK NO		RACK LAYER	
DN4120100081159ANX-3797001				SEQ:001/1		J23		1	

ARRIVAL DATE		CYCLE		SHOP		DN NO		PT ADM - ASSY PLANT					
6-Oct-20 10:35		2 / 6		ASSY 2		DN4120100081159A		MIN	1	MAX	2		
PART INFORMATION						PART CAT		PACKAGING TYPE					
MBE3								G6-BIG1		PALLET			
PT DASA WINDU AGUNG 3000122						JOB NO		QTY/KBN		AREA CODE		LANE NO	
						NX-3016		24		J		13	
						63310-BZ850-B0							
						HEADLINING ASSY, ROOF				PART TYPE		WH ZONE	
										SPS AREA		TRIMMING 1	
						RACK NO		RACK LAYER					
						J23		1					

ARRIVAL DATE		CYCLE		SHOP		DN NO		PT ADM - ASSY PLANT						
6-Oct-20 10:35		2 / 6		ASSY 2		DN4120100081159A		MIN	1	MAX	2			
MBE3						PART INFORMATION		PART CAT		PACKAGING TYPE				
PT DASA WINDU AGUNG 3000122					JOB NO		QTY/KBN		G6-BIG1		PALLET			
					GT-4423		10		AREA CODE		LANE NO			
					63311-BZ310-B0						J		13	
					HEADLINING, ROOF						PART TYPE		WH ZONE	
											SPS AREA		TRIMMING 1	
DN4120100081159AGT-4423001						SEQ:001/2		RACK NO		RACK LAYER				
								J23		1				

ARRIVAL DATE		CYCLE		SHOP		DN NO		PT ADM - ASSY PLANT						
6-Oct-20 10:35		2 / 6		ASSY 2		DN4120100081159A		MIN	1	MAX	2			
MBE3						PART INFORMATION		PART CAT		PACKAGING TYPE				
PT DASA WINDU AGUNG 3000122					JOB NO		QTY/KBN		G6-BIG1		PALLET			
					GT-4423		10		AREA CODE		LANE NO			
					63311-BZ310-B0						J		13	
					HEADLINING, ROOF									
											PART TYPE		WH ZONE	
DN4120100081159AGT-4423002						SPS AREA		TRIMMING 1						
SEQ:002/2						RACK NO		RACK LAYER						
						J23		1						

ARRIVAL DATE		CYCLE		SHOP		DN NO				PT ADM - ASSY PLANT			
6-Oct-20 10:35		2 / 6		ASSY 2		DN4120100081160A				MIN	1	MAX	3
MBE3						PART INFORMATION				PART CAT		PACKAGING TYPE	
PT DASA WINDU AGUNG 3000122						JOB NO		QTY/KBN		G6-BIG2		PALLET	
						GT-3690		24		AREA CODE		LANE NO	
						63311-BZ240-B1				J		13	
						HEADLINING, ROOF, NO.1							
										DN4120100081160AGT-3690001		SEQ:001/1	
								J23		1			

ARRIVAL DATE		CYCLE		SHOP		DN NO		PT ADM - ASSY PLANT					
6-Oct-20 13:30		2 / 3		ASSY 2		DN4120100081164A		MIN	1	MAX	5		
MBE3						PART INFORMATION		PART CAT		PACKAGING TYPE			
PT DASA WINDU AGUNG 3000122						JOB NO		QTY/KBN		G5-NTP1		NON TP	
						GT-2239		25		AREA CODE		LANE NO	
				58431-BZ010-00		H		16					
				SILENCER, ENGINE ROOM SIDE, FR RH		PART TYPE		WH ZONE					
						PRODUCTION		FINAL					
						RACK NO		RACK LAYER		H14		2	
				DN4120100081164AGT-2239001		SEQ:001/4							

ARRIVAL DATE		CYCLE		SHOP		DN NO		PT ADM - ASSY PLANT					
6-Oct-20 13:30		2 / 3		ASSY 2		DN4120100081164A		MIN	1	MAX	5		
MBE3						PART INFORMATION		PART CAT		PACKAGING TYPE			
PT DASA WINDU AGUNG 3000122						JOB NO		QTY/KBN		G5-NTP1		NON TP	
						GT-2239		25		AREA CODE		LANE NO	
						58431-BZ010-00		H		16			
						SILENCER, ENGINE ROOM SIDE, FR RH		PART TYPE		WH ZONE			
								PRODUCTION		FINAL			
								RACK NO		RACK LAYER			
						DN4120100081164AGT-2239002		H14		2			
						SEQ:002/4							

ARRIVAL DATE		CYCLE	SHOP		DN NO		PT ADM - ASSY PLANT			
6-Oct-20 13:30		2 / 3	ASSY 2		DN4120100081164A		MIN	1	MAX	5
MBE3					PART INFORMATION		PART CAT		PACKAGING TYPE	
PT DASA WINDU AGUNG 3000122				JOB NO		QTY/KBN	G5-NTP1		NON TP	
				GT-2239		25	AREA CODE		LANE NO	
							H		16	
58431-BZ010-00		PART TYPE		WH ZONE						
SILENCER, ENGINE ROOM SIDE, FR RH		PRODUCTION		FINAL						
		RACK NO		RACK LAYER						
DN4120100081164AGT-2239003		H14		2						
SEQ:003/4										

ARRIVAL DATE	CYCLE	SHOP	DN NO		PT ADM - ASSY PLANT			
6-Oct-20 13:30	2 / 3	ASSY 2	DN4120100081164A		MIN	1	MAX	5
MBE3			PART INFORMATION		PART CAT		PACKAGING TYPE	
PT DASA WINDU AGUNG 3000122			JOB NO	QTY/KBN	G5-NTP1		NON TP	
			GT-2239	25	AREA CODE		LANE NO	
					H		16	
					58431-BZ010-00		PART TYPE	
		SILENCER, ENGINE ROOM SIDE, FR RH		PRODUCTION		FINAL		
		RACK NO		RACK LAYER				
DN4120100081164AGT-2239004		H14		2				
SEQ:004/4								





ARRIVAL DATE		CYCLE		SHOP		DN NO		PT ADM - ASSY PLANT					
6-Oct-20 13:30		2 / 3		ASSY 2		DN4120100081164A		MIN	1	MAX	2		
MBE3						PART INFORMATION		PART CAT		PACKAGING TYPE			
PT DASA WINDU AGUNG 3000122						JOB NO		QTY/KBN		G5-NTP1		NON TP	
						GT-5543		20		AREA CODE		LANE NO	
						58431-BZ050-00		H		16			
						SILENCER, ENGINE ROOM SIDE, FR RH		PART TYPE		WH ZONE			
								PRODUCTION		FINAL			
								RACK NO		RACK LAYER			
						DN4120100081164AGT-5543001		H14		4			
						SEQ:001/1							

ARRIVAL DATE		CYCLE		SHOP		DN NO		PT ADM - ASSY PLANT				
6-Oct-20 13:30		2 / 3		ASSY 2		DN4120100081164A		MIN	1	MAX	5	
MBE3						PART INFORMATION		PART CAT		PACKAGING TYPE		
PT DASA WINDU AGUNG 3000122					JOB NO		QTY/KBN		G5-NTP1		NON TP	
					GT-2243		25		AREA CODE		LANE NO	
					58441-BZ020-00		H		16			
					SILENCER, ENGINE ROOM SIDE, FR LH		PART TYPE		WH ZONE			
					PRODUCTION		FINAL		RACK NO		RACK LAYER	
					H06		1					
					DN4120100081164AGT-2243001		SEQ:001/4					

ARRIVAL DATE		CYCLE		SHOP		DN NO		PT ADM - ASSY PLANT							
6-Oct-20 13:30		2 / 3		ASSY 2		DN4120100081164A		MIN	1	MAX	5				
MBE3						PART INFORMATION		PART CAT		PACKAGING TYPE					
PT DASA WINDU AGUNG 3000122						JOB NO		QTY/KBN		G5-NTP1		NON TP			
						GT-2243		25		AREA CODE		LANE NO			
				58441-BZ020-00								H		16	
				SILENCER, ENGINE ROOM SIDE, FR LH											
												PART TYPE		WH ZONE	
				DN4120100081164AGT-2243002								PRODUCTION		FINAL	
SEQ:002/4								RACK NO		RACK LAYER					
								H06		1					

ARRIVAL DATE		CYCLE		SHOP		DN NO				PT ADM - ASSY PLANT			
6-Oct-20 13:30		2 / 3		ASSY 2		DN4120100081164A				MIN	1	MAX	5
MBE3						PART INFORMATION				PART CAT		PACKAGING TYPE	
PT DASA WINDU AGUNG 3000122						JOB NO		QTY/KBN		G5-NTP1		NON TP	
						GT-2243		25		AREA CODE		LANE NO	
										H		16	
				58441-BZ020-00				PART TYPE		WH ZONE			
				SILENCER, ENGINE ROOM SIDE, FR LH				PRODUCTION		FINAL			
								RACK NO		RACK LAYER			
				DN4120100081164AGT-2243003				H06		1			
				SEQ:003/4									

ARRIVAL DATE	CYCLE	SHOP	DN NO		PT ADM - ASSY PLANT			
6-Oct-20 13:30	2 / 3	ASSY 2	DN4120100081164A		MIN	1	MAX	5
MBE3			PART INFORMATION		PART CAT		PACKAGING TYPE	
PT DASA WINDU AGUNG 3000122			JOB NO	QTY/KBN	G5-NTP1		NON TP	
			GT-2243	25	AREA CODE		LANE NO	
		58441-BZ020-00				H	16	
		SILENCER, ENGINE ROOM SIDE, FR LH						
						PART TYPE		WH ZONE
DN4120100081164AGT-2243004				PRODUCTION		FINAL		
SEQ:004/4				RACK NO		RACK LAYER		
				H06		1		

ARRIVAL DATE	CYCLE	SHOP	DN NO		PT ADM - ASSY PLANT			
6-Oct-20 13:50	3 / 6	ASSY 2	DN4120100081165A		MIN	1	MAX	3
MBE3			PART INFORMATION		PART CAT		PACKAGING TYPE	
PT DASA WINDU AGUNG 3000122			JOB NO	QTY/KBN	G6-BIG1		PALLET	
			NX-4258	30	AREA CODE		LANE NO	
			53341-BZ091-00		C		17	
			INSULATOR, HOOD		PART TYPE		WH ZONE	
					SPS AREA		DOOR LESS	
		DN4120100081165ANX-4258001		RACK NO		RACK LAYER		
		SEQ:001/1		C17		1		

ARRIVAL DATE	CYCLE	SHOP	DN NO		PT ADM - ASSY PLANT				
6-Oct-20 13:50	3 / 6	ASSY 2	DN4120100081165A		MIN	1	MAX	2	
MBE3			PART INFORMATION		PART CAT		PACKAGING TYPE		
PT DASA WINDU AGUNG 3000122			JOB NO	QTY/KBN	G6-BIG1		PALLET		
			NX-2840	35	AREA CODE		LANE NO		
			55223-BZ130-00		C		17		
			INSULATOR, DASH PANEL, OUTER		PART TYPE		WH ZONE		
				DN4120100081165ANX-2840001		SEQ:001/1		SPS AREA	
						RACK NO		RACK LAYER	
						C17		1	

ARRIVAL DATE	CYCLE	SHOP	DN NO		PT ADM - ASSY PLANT				
6-Oct-20 13:50	3 / 6	ASSY 2	DN4120100081165A		MIN	1	MAX	3	
MBE3			PART INFORMATION		PART CAT		PACKAGING TYPE		
PT DASA WINDU AGUNG 3000122			JOB NO	QTY/KBN	G6-BIG1		PALLET		
			NX-3797	24	AREA CODE		LANE NO		
			63310-BZ691-B0		J		17		
			HEADLINING ASSY, ROOF		PART TYPE		WH ZONE		
				DN4120100081165ANX-3797001		SEQ:001/1		SPS AREA	
						RACK NO		RACK LAYER	
						J23		1	

ARRIVAL DATE	CYCLE	SHOP	DN NO		PT ADM - ASSY PLANT			
6-Oct-20 13:50	3 / 6	ASSY 2	DN4120100081165A		MIN	1	MAX	2
MBE3			PART INFORMATION		PART CAT		PACKAGING TYPE	
PT DASA WINDU AGUNG 3000122			JOB NO	QTY/KBN	G6-BIG1		PALLET	
			GT-4423	10	AREA CODE		LANE NO	
		63311-BZ310-B0		J		17		
		HEADLINING, ROOF		PART TYPE		WH ZONE		
				SPS AREA		TRIMMING 1		
		DN4120100081165AGT-4423001		RACK NO		RACK LAYER		
		SEQ:001/1		J23		1		

ARRIVAL DATE	CYCLE	SHOP	DN NO		PT ADM - ASSY PLANT			
6-Oct-20 13:50	3 / 6	ASSY 2	DN4120100081166A		MIN	1	MAX	2
MBE3			PART INFORMATION		PART CAT		PACKAGING TYPE	
PT DASA WINDU AGUNG 3000122			JOB NO	QTY/KBN	G6-BIG2		PALLET	
			GT-5604	24	AREA CODE		LANE NO	
					J		17	
			63311-BZ190-B0		PART TYPE		WH ZONE	
		HEADLINING, ROOF, NO.1		SPS AREA		TRIMMING 1		
		RACK NO		RACK LAYER				
		J23		1				
		DN4120100081166AGT-5604001		SEQ:001/1				

ARRIVAL DATE		CYCLE	SHOP		DN NO		PT ADM - ASSY PLANT			
6-Oct-20 21:05		2 / 3	ASSY 2		DN4120100081169A		MIN	2	MAX	7
MBE3					PART INFORMATION		PART CAT		PACKAGING TYPE	
PT DASA WINDU AGUNG 3000122				JOB NO		QTY/KBN	G5-TP1		TP-331	
				GT-4247		40	AREA CODE		LANE NO	
							Q		20	
42638-BZ221-00		PART TYPE		WH ZONE						
ORNAMENT, WHEEL HUB		SPS AREA		FINAL						
		RACK NO		RACK LAYER						
DN4120100081169AGT-4247001		Q10		2						
SEQ:001/7										

ARRIVAL DATE	CYCLE	SHOP	DN NO		PT ADM - ASSY PLANT			
6-Oct-20 21:05	2 / 3	ASSY 2	DN4120100081169A		MIN	2	MAX	7
MBE3			PART INFORMATION		PART CAT		PACKAGING TYPE	
PT DASA WINDU AGUNG 3000122			JOB NO	QTY/KBN	G5-TP1		TP-331	
			GT-4247	40	AREA CODE		LANE NO	
					Q		20	
		ORNAMENT, WHEEL HUB		PART TYPE		WH ZONE		
 DN4120100081169AGT-4247002		SPS AREA		FINAL				
		RACK NO		RACK LAYER				
		Q10		2				

ARRIVAL DATE		CYCLE		SHOP		DN NO		PT ADM - ASSY PLANT					
6-Oct-20 21:05		2 / 3		ASSY 2		DN4120100081169A		MIN	2	MAX	7		
PART INFORMATION						PART CAT		PACKAGING TYPE					
MBE3								G5-TP1		TP-331			
PT DASA WINDU AGUNG 3000122						JOB NO		QTY/KBN		AREA CODE		LANE NO	
						GT-4247		40		Q		20	
						42638-BZ221-00							
						ORNAMENT, WHEEL HUB							
										DN4120100081169AGT-4247003		SEQ:003/7	
								SPS AREA		FINAL			
								RACK NO		RACK LAYER			
								Q10		2			

ARRIVAL DATE		CYCLE		SHOP		DN NO		PT ADM - ASSY PLANT				
6-Oct-20 21:05		2 / 3		ASSY 2		DN4120100081169A		MIN	2	MAX	7	
MBE3						PART INFORMATION		PART CAT		PACKAGING TYPE		
PT DASA WINDU AGUNG 3000122					JOB NO		QTY/KBN		G5-TP1		TP-331	
					GT-4247		40		AREA CODE		LANE NO	
					42638-BZ221-00		Q		20			
					ORNAMENT, WHEEL HUB		PART TYPE		WH ZONE			
							SPS AREA		FINAL			
				DN4120100081169AGT-4247004		SEQ:004/7		RACK NO		RACK LAYER		
								Q10		2		

ARRIVAL DATE		CYCLE		SHOP		DN NO		PT ADM - ASSY PLANT					
6-Oct-20 21:05		2 / 3		ASSY 2		DN4120100081169A		MIN	2	MAX	7		
MBE3						PART INFORMATION		PART CAT		PACKAGING TYPE			
PT DASA WINDU AGUNG 3000122						JOB NO		QTY/KBN		G5-TP1		TP-331	
						GT-4247		40		AREA CODE		LANE NO	
				42638-BZ221-00						Q		20	
				ORNAMENT, WHEEL HUB									
													
DN4120100081169AGT-4247005						SEQ:005/7		RACK NO		RACK LAYER			
								Q10		2			

ARRIVAL DATE		CYCLE		SHOP		DN NO				PT ADM - ASSY PLANT			
6-Oct-20 21:05		2 / 3		ASSY 2		DN4120100081169A				MIN	2	MAX	7
MBE3						PART INFORMATION				PART CAT		PACKAGING TYPE	
PT DASA WINDU AGUNG 3000122						JOB NO		QTY/KBN		G5-TP1		TP-331	
						GT-4247		40		AREA CODE		LANE NO	
						42638-BZ221-00				Q		20	
						ORNAMENT, WHEEL HUB							
													
DN4120100081169AGT-4247006				SEQ:006/7				RACK NO		RACK LAYER			
								Q10		2			

ARRIVAL DATE		CYCLE		SHOP		DN NO		PT ADM - ASSY PLANT					
6-Oct-20 21:05		2 / 3		ASSY 2		DN4120100081169A		MIN	2	MAX	7		
PART INFORMATION						PART CAT		PACKAGING TYPE					
MBE3								G5-TP1		TP-331			
PT DASA WINDU AGUNG 3000122						JOB NO		QTY/KBN		AREA CODE		LANE NO	
						GT-4247		40					
										Q		20	
										PART TYPE		WH ZONE	
										SPS AREA		FINAL	
								RACK NO		RACK LAYER			
								Q10		2			

ARRIVAL DATE		CYCLE		SHOP		DN NO		PT ADM - ASSY PLANT					
6-Oct-20 21:05		2 / 3		ASSY 2		DN4120100081169A		MIN	1	MAX	2		
MBE3						PART INFORMATION		PART CAT		PACKAGING TYPE			
PT DASA WINDU AGUNG 3000122						JOB NO		QTY/KBN		G5-TP1		TP-331	
						GT-5370		40		AREA CODE		LANE NO	
						42638-BZ480-00		Q		20			
						ORNAMENT, WHEEL HUB		PART TYPE		WH ZONE			
						SPS AREA		FINAL					
						RACK NO		RACK LAYER		Q10		3	
						DN4120100081169AGT-5370001		SEQ:001/1					

ARRIVAL DATE		CYCLE	SHOP		DN NO		PT ADM - ASSY PLANT			
6-Oct-20 21:05		2 / 3	ASSY 2		DN4120100081169A		MIN	1	MAX	4
MBE3					PART INFORMATION		PART CAT		PACKAGING TYPE	
PT DASA WINDU AGUNG 3000122					JOB NO	QTY/KBN	G5-TP1		TP-331	
					GT-5372		40	AREA CODE		LANE NO
			42638-BZ650-00		Q		20			
			ORNAMENT, WHEEL HUB		PART TYPE		WH ZONE			
					SPS AREA		FINAL			
					RACK NO		RACK LAYER			
					Q10		3			
			DN4120100081169AGT-5372001		SEQ:001/1					

ARRIVAL DATE	CYCLE	SHOP	DN NO		PT ADM - ASSY PLANT				
6-Oct-20 21:05	2 / 3	ASSY 2	DN4120100081169A		MIN	1	MAX	3	
MBE3			PART INFORMATION		PART CAT		PACKAGING TYPE		
PT DASA WINDU AGUNG 3000122			JOB NO	QTY/KBN	G5-TP1		TP-331		
			AX-0205	160	AREA CODE		LANE NO		
					B		20		
		48684-BZ010-00				PART TYPE		WH ZONE	
		COVER, BEARING DUST				JUNDATE AREA		SUSPENSI	
						RACK NO		RACK LAYER	
DN4120100081169AAX-0205001				SEQ:001/1		B03		1	

ARRIVAL DATE		CYCLE		SHOP		DN NO		PT ADM - ASSY PLANT					
6-Oct-20 21:05		2 / 3		ASSY 2		DN4120100081169A		MIN	1	MAX	2		
PART INFORMATION						PART CAT		PACKAGING TYPE					
MBE3								G5-TP1		TP-331			
PT DASA WINDU AGUNG 3000122						JOB NO		QTY/KBN		AREA CODE		LANE NO	
						AA-2354		100		F		20	
						55547-BZ030-C1				PART TYPE		WH ZONE	
						COVER, REMOTE CONTROL MIRROR HOLE				JUNDATE AREA		IP MODULE	
										RACK NO		RACK LAYER	
						DN4120100081169AAA-2354001		SEQ:001/1		F09		1	

ARRIVAL DATE	CYCLE	SHOP	DN NO		PT ADM - ASSY PLANT			
6-Oct-20 21:05	2 / 3	ASSY 2	DN4120100081169A		MIN	1	MAX	2
MBE3			PART INFORMATION		PART CAT		PACKAGING TYPE	
PT DASA WINDU AGUNG 3000122			JOB NO	QTY/KBN	G5-TP1		TP-331	
			TR-0266	80	AREA CODE		LANE NO	
					G		20	
					PART TYPE		WH ZONE	
					PRODUCTION		TRIMMING	
		62671-BZ020-00		RACK NO		RACK LAYER		
		COVER, LWR BACK PANEL		G05		2		
								
		DN4120100081169ATR-0266001		SEQ:001/1				

ARRIVAL DATE		CYCLE	SHOP		DN NO		PT ADM - ASSY PLANT					
6-Oct-20 21:05		2 / 3	ASSY 2		DN4120100081169A		MIN	1	MAX	3		
MBE3					PART INFORMATION		PART CAT		PACKAGING TYPE			
PT DASA WINDU AGUNG 3000122					JOB NO		QTY/KBN		G5-TP1		TP-331	
					GT-5040		150		AREA CODE		LANE NO	
									G		20	
69043-BZ011-00		PART TYPE		WH ZONE								
STOPPER SUB-ASSY, SLIDE DOOR DOWN FEMALE		PRODUCTION		TRIMMING								
		RACK NO		RACK LAYER								
DN4120100081169AGT-5040001		G06		4								
SEQ:001/1												

ARRIVAL DATE		CYCLE		SHOP		DN NO				PT ADM - ASSY PLANT			
6-Oct-20 21:05		2 / 3		ASSY 2		DN4120100081169A				MIN	1	MAX	2
MBE3						PART INFORMATION				PART CAT		PACKAGING TYPE	
PT DASA WINDU AGUNG 3000122						JOB NO		QTY/KBN		G5-TP1		TP-331	
						NX-4394		40		AREA CODE		LANE NO	
										O		20	
73431-BZ010-E1		PART TYPE		WH ZONE									
COVER, RR SEAT BELT RETRACTOR		SPS AREA		CHASSIS1									
		RACK NO		RACK LAYER									
		001		4									
						DN4120100081169ANX-4394001		SEQ:001/1					

ARRIVAL DATE		CYCLE		SHOP		DN NO		PT ADM - ASSY PLANT					
6-Oct-20 21:05		2 / 3		ASSY 2		DN4120100081169A		MIN	0	MAX	0		
PART INFORMATION						PART CAT		PACKAGING TYPE					
MBE3								G5-TP1		TP-331			
PT DASA WINDU AGUNG 3000122						JOB NO		QTY/KBN		AREA CODE		LANE NO	
						TR-2197		100		G		20	
						74348-BZ060-B0							
						HOLDER, VISOR-105B							
										DN4120100081169ATR-2197001		SEQ:001/1	

ARRIVAL DATE		CYCLE		SHOP		DN NO		PT ADM - ASSY PLANT			
6-Oct-20 21:05		2 / 3		ASSY 2		DN4120100081169A		MIN	1	MAX	2
PART INFORMATION						PART CAT		PACKAGING TYPE			
MBE3								G5-TP1		TP-331	
PT DASA WINDU AGUNG 3000122				JOB NO		QTY/KBN		AREA CODE		LANE NO	
				GT-6092		200		O		20	
				74423-BZ020-00		PART TYPE		WH ZONE			
				RAIL, BATTERY CARRIER, FR		SPS AREA		CHASSIS1			
						RACK NO		RACK LAYER			
				DN4120100081169AGT-6092001		SEQ:001/1		O06		5	

ARRIVAL DATE		CYCLE		SHOP		DN NO		PT ADM - ASSY PLANT			
6-Oct-20 21:05		2 / 3		ASSY 2		DN4120100081169A		MIN	1	MAX	2
PART INFORMATION						PART CAT		PACKAGING TYPE			
MBE3								G5-TP1		TP-331	
PT DASA WINDU AGUNG 3000122				JOB NO		QTY/KBN		AREA CODE		LANE NO	
				GT-0800		110		Q		20	
				74451-BZ050-00							
				BOLT, BATTERY CLAMP							
								DN4120100081169AGT-0800001		SEQ:001/1	
								Q10		2	

ARRIVAL DATE	CYCLE	SHOP	DN NO		PT ADM - ASSY PLANT						
6-Oct-20 21:05	2 / 3	ASSY 2	DN4120100081169A		MIN	1	MAX	2			
MBE3			PART INFORMATION		PART CAT		PACKAGING TYPE				
PT DASA WINDU AGUNG 3000122			JOB NO	QTY/KBN	G5-TP1		TP-331				
			NX-1276	100	AREA CODE		LANE NO				
					M		20				
					PART TYPE		WH ZONE				
					SPS AREA		TRIMMING 0				
		85131-BZ020-00		COVER, RR WIPER MOTOR		RACK NO		RACK LAYER			
				DN4120100081169ANX-1276001		SEQ:001/1		M04		1	

ARRIVAL DATE	CYCLE	SHOP	DN NO		PT ADM - ASSY PLANT			
6-Oct-20 21:05	2 / 3	ASSY 2	DN4120100081169A		MIN	0	MAX	0
MBE3			PART INFORMATION		PART CAT		PACKAGING TYPE	
PT DASA WINDU AGUNG 3000122			JOB NO	QTY/KBN	G5-TP1		TP-331	
			GT-1102	60	AREA CODE		LANE NO	
					P		20	
			87124-BZ030-00					
			CLAMP, HEATER				PART TYPE	
				SPS AREA		ENGINE & FENDER LINE		
				RACK NO		RACK LAYER		
				P09		2		
				DN4120100081169AGT-1102001		SEQ:001/1		



ARRIVAL DATE		CYCLE	SHOP		DN NO		PT ADM - ASSY PLANT			
6-Oct-20 21:05		2 / 3	ASSY 2		DN4120100081169A		MIN	1	MAX	2
MBE3					PART INFORMATION		PART CAT		PACKAGING TYPE	
PT DASA WINDU AGUNG 3000122					JOB NO	QTY/KBN	G5-TP1		TP-331	
					AX-0215		1200		AREA CODE	
			9004A-38021-00							
									BUSH	
										
DN4120100081169AAX-0215001				SEQ:001/1		E23		4		



ARRIVAL DATE		CYCLE	SHOP		DN NO		PT ADM - ASSY PLANT				
6-Oct-20 21:05		2 / 3	ASSY 2		DN4120100081169A		MIN	1	MAX	4	
MBE3					PART INFORMATION		PART CAT		PACKAGING TYPE		
PT DASA WINDU AGUNG 3000122				JOB NO		QTY/KBN	G5-TP1		TP-331		
				GT-2833		1000	AREA CODE		LANE NO		
							A		20		
				9004A-53002-00							
				FASTENER HOOK						PART TYPE	
				DN4120100081169AGT-2833001		SEQ:001/3		PRODUCTION		PBS	
								RACK NO		RACK LAYER	
								A02		2	

ARRIVAL DATE	CYCLE	SHOP	DN NO		PT ADM - ASSY PLANT			
6-Oct-20 21:05	2 / 3	ASSY 2	DN4120100081169A		MIN	1	MAX	4
MBE3			PART INFORMATION		PART CAT		PACKAGING TYPE	
PT DASA WINDU AGUNG 3000122			JOB NO	QTY/KBN	G5-TP1		TP-331	
			GT-2833	1000	AREA CODE		LANE NO	
					A		20	
					9004A-53002-00			
				FASTENER HOOK		PART TYPE		WH ZONE
				PRODUCTION		PBS		
		DN4120100081169AGT-2833002		RACK NO		RACK LAYER		
		SEQ:002/3		A02		2		



ARRIVAL DATE		CYCLE		SHOP		DN NO		PT ADM - ASSY PLANT			
6-Oct-20 21:05		2 / 3		ASSY 2		DN4120100081169A		MIN	1	MAX	4
PART INFORMATION						PART CAT		PACKAGING TYPE			
MBE3								G5-TP1		TP-331	
PT DASA WINDU AGUNG 3000122				JOB NO		QTY/KBN		AREA CODE		LANE NO	
				GT-2833		1000		G		20	
				9004A-53002-00							
				FASTENER HOOK				PART TYPE		WH ZONE	
								PRODUCTION		TRIMMING	
						RACK NO		RACK LAYER			
						G06		2			

ARRIVAL DATE	CYCLE	SHOP	DN NO		PT ADM - ASSY PLANT			
6-Oct-20 21:05	2 / 3	ASSY 2	DN4120100081169A		MIN	1	MAX	2
MBE3			PART INFORMATION		PART CAT		PACKAGING TYPE	
PT DASA WINDU AGUNG 3000122			JOB NO	QTY/KBN	G5-TP1		TP-332	
			AX-1897	1500	AREA CODE		LANE NO	
			9004A-95048-00		A		20	
			PLUG, HOLE		PART TYPE		WH ZONE	
					PRODUCTION		PBS	
		DN4120100081169AAX-1897001		RACK NO		RACK LAYER		
		SEQ:001/1		A03		1		

ARRIVAL DATE	CYCLE	SHOP	DN NO		PT ADM - ASSY PLANT				
6-Oct-20 21:25	4 / 6	ASSY 2	DN4120100081170A		MIN	1	MAX	3	
MBE3			PART INFORMATION		PART CAT		PACKAGING TYPE		
PT DASA WINDU AGUNG 3000122			JOB NO	QTY/KBN	G6-BIG1		PALLET		
			NX-4258	30	AREA CODE		LANE NO		
			53341-BZ091-00		C		21		
			INSULATOR, HOOD		PART TYPE		WH ZONE		
				DN4120100081170ANX-4258001		SEQ:001/1		SPS AREA	
						RACK NO		RACK LAYER	
						C17		1	

ARRIVAL DATE	CYCLE	SHOP	DN NO		PT ADM - ASSY PLANT				
6-Oct-20 21:25	4 / 6	ASSY 2	DN4120100081170A		MIN	1	MAX	2	
MBE3			PART INFORMATION		PART CAT		PACKAGING TYPE		
PT DASA WINDU AGUNG 3000122			JOB NO	QTY/KBN	G6-BIG1		PALLET		
			NX-2841	35	AREA CODE		LANE NO		
			55223-BZ140-00		C		21		
			INSULATOR, DASH PANEL, OUTER		PART TYPE		WH ZONE		
				DN4120100081170ANX-2841001		SEQ:001/1		SPS AREA	
						RACK NO		RACK LAYER	
						C17		10	

ARRIVAL DATE		CYCLE		SHOP		DN NO		PT ADM - ASSY PLANT					
6-Oct-20 21:25		4 / 6		ASSY 2		DN4120100081170A		MIN	1	MAX	2		
PART INFORMATION						PART CAT		PACKAGING TYPE					
MBE3								G6-BIG1		PALLET			
PT DASA WINDU AGUNG 3000122						JOB NO		QTY/KBN		AREA CODE		LANE NO	
						GT-3904		10		J		21	
						63310-BZ200-B0							
						HEADLINING ASSY, ROOF							
						DN4120100081170AGT-3904001		SEQ:001/1		PART TYPE		WH ZONE	
										SPS AREA		TRIMMING 1	
										RACK NO		RACK LAYER	
								J23		1			

ARRIVAL DATE		CYCLE		SHOP		DN NO		PT ADM - ASSY PLANT					
6-Oct-20 21:25		4 / 6		ASSY 2		DN4120100081170A		MIN	1	MAX	2		
PART INFORMATION						PART CAT		PACKAGING TYPE					
MBE3								G6-BIG1		PALLET			
PT DASA WINDU AGUNG 3000122						JOB NO		QTY/KBN		AREA CODE		LANE NO	
						NX-0599		24		J		21	
						63310-BZ370-B0							
						HEADLINING ASSY, ROOF (FSJ5)							
										DN4120100081170ANX-0599001		SEQ:001/1	
								RACK NO		RACK LAYER			
								J23		1			

ARRIVAL DATE		CYCLE		SHOP		DN NO		PT ADM - ASSY PLANT					
6-Oct-20 21:25		4 / 6		ASSY 2		DN4120100081171A		MIN	1	MAX	3		
PART INFORMATION						PART CAT		PACKAGING TYPE					
MBE3								G6-BIG2		PALLET			
PT DASA WINDU AGUNG 3000122								AREA CODE		LANE NO			
						JOB NO		QTY/KBN		J		21	
						GT-3690		24					
						63311-BZ240-B1							
						HEADLINING, ROOF, NO.1							
													
				DN4120100081171AGT-3690001				SEQ:001/1					

ARRIVAL DATE		CYCLE		SHOP		DN NO				PT ADM - ASSY PLANT					
6-Oct-20 21:25		4 / 6		ASSY 2		DN4120100081171A				MIN	1	MAX	2		
MBE3						PART INFORMATION				PART CAT		PACKAGING TYPE			
PT DASA WINDU AGUNG 3000122						JOB NO		QTY/KBN		G6-BIG2		PALLET			
						GT-3693		24		AREA CODE		LANE NO			
										J		21			
						63311-BZ270-B1						PART TYPE		WH ZONE	
						HEADLINING, ROOF, NO.1						SPS AREA		TRIMMING 1	
						RACK NO		RACK LAYER							
DN4120100081171AGT-3693001						SEQ:001/1		J23		1					

ARRIVAL DATE	CYCLE	SHOP	DN NO		PT ADM - ASSY PLANT			
6-Oct-20 23:30	3 / 3	ASSY 2	DN4120100081174A		MIN	1	MAX	5
MBE3			PART INFORMATION		PART CAT		PACKAGING TYPE	
PT DASA WINDU AGUNG 3000122			JOB NO	QTY/KBN	G5-NTP1		NON TP	
			GT-2239	25	AREA CODE		LANE NO	
					H		24	
					PART TYPE		WH ZONE	
					PRODUCTION		FINAL	
				RACK NO		RACK LAYER		
				H14		2		

58431-BZ010-00	
SILENCER, ENGINE ROOM SIDE, FR RH	
	
DN4120100081174AGT-2239001	SEQ:001/3

ARRIVAL DATE		CYCLE		SHOP		DN NO		PT ADM - ASSY PLANT					
6-Oct-20 23:30		3 / 3		ASSY 2		DN4120100081174A		MIN	1	MAX	5		
PART INFORMATION						PART CAT		PACKAGING TYPE					
MBE3								G5-NTP1		NON TP			
PT DASA WINDU AGUNG 3000122						JOB NO		QTY/KBN		AREA CODE		LANE NO	
						GT-2239		25		H		24	
						58431-BZ010-00							
						SILENCER, ENGINE ROOM SIDE, FR RH							
													
				DN4120100081174AGT-2239002		SEQ:002/3							

ARRIVAL DATE		CYCLE	SHOP		DN NO		PT ADM - ASSY PLANT					
6-Oct-20 23:30		3 / 3	ASSY 2		DN4120100081174A		MIN	1	MAX	5		
MBE3					PART INFORMATION		PART CAT		PACKAGING TYPE			
PT DASA WINDU AGUNG 3000122					JOB NO	QTY/KBN	G5-NTP1		NON TP			
					GT-2239		25	AREA CODE		LANE NO		
			58431-BZ010-00						H		24	
			SILENCER, ENGINE ROOM SIDE, FR RH						PART TYPE		WH ZONE	
									PRODUCTION		FINAL	
DN4120100081174AGT-2239003						RACK NO		RACK LAYER				
SEQ:003/3						H14		2				

ARRIVAL DATE		CYCLE		SHOP		DN NO				PT ADM - ASSY PLANT			
6-Oct-20 23:30		3 / 3		ASSY 2		DN4120100081174A				MIN	1	MAX	2
MBE3						PART INFORMATION				PART CAT		PACKAGING TYPE	
PT DASA WINDU AGUNG 3000122						JOB NO		QTY/KBN		G5-NTP1		NON TP	
						GT-5543		20		AREA CODE		LANE NO	
										H		24	
				58431-BZ050-00				PART TYPE		WH ZONE			
				SILENCER, ENGINE ROOM SIDE, FR RH				PRODUCTION		FINAL			
								RACK NO		RACK LAYER			
				DN4120100081174AGT-5543001				H14		4			
				SEQ:001/1									

ARRIVAL DATE	CYCLE	SHOP	DN NO		PT ADM - ASSY PLANT			
6-Oct-20 23:30	3 / 3	ASSY 2	DN4120100081174A		MIN	1	MAX	5
MBE3			PART INFORMATION		PART CAT		PACKAGING TYPE	
PT DASA WINDU AGUNG 3000122			JOB NO	QTY/KBN	G5-NTP1		NON TP	
			GT-2243	25	AREA CODE		LANE NO	
					H		24	
					PART TYPE		WH ZONE	
					PRODUCTION		FINAL	
				RACK NO		RACK LAYER		
				H06		1		

ARRIVAL DATE		CYCLE		SHOP		DN NO		PT ADM - ASSY PLANT					
6-Oct-20 23:30		3 / 3		ASSY 2		DN4120100081174A		MIN	1	MAX	5		
MBE3						PART INFORMATION		PART CAT		PACKAGING TYPE			
PT DASA WINDU AGUNG 3000122						JOB NO		QTY/KBN		G5-NTP1		NON TP	
						GT-2243		25		AREA CODE		LANE NO	
										H		24	
58441-BZ020-00		PART TYPE		WH ZONE									
SILENCER, ENGINE ROOM SIDE, FR LH		PRODUCTION		FINAL									
		RACK NO		RACK LAYER									
DN4120100081174AGT-2243002		H06		1									
SEQ:002/3													

ARRIVAL DATE		CYCLE	SHOP		DN NO		PT ADM - ASSY PLANT			
6-Oct-20 23:30		3 / 3	ASSY 2		DN4120100081174A		MIN	1	MAX	5
MBE3					PART INFORMATION		PART CAT		PACKAGING TYPE	
PT DASA WINDU AGUNG 3000122					JOB NO	QTY/KBN	G5-NTP1		NON TP	
					GT-2243		25	AREA CODE		LANE NO
			58441-BZ020-00		H		24			
			SILENCER, ENGINE ROOM SIDE, FR LH		PART TYPE		WH ZONE			
					PRODUCTION		FINAL			
			DN4120100081174AGT-2243003		SEQ:003/3		RACK NO		RACK LAYER	
							H06		1	

ARRIVAL DATE		CYCLE		SHOP		DN NO				PT ADM - ASSY PLANT			
6-Oct-20 23:30		3 / 3		ASSY 2		DN4120100081174A				MIN	1	MAX	2
MBE3						PART INFORMATION				PART CAT		PACKAGING TYPE	
PT DASA WINDU AGUNG 3000122						JOB NO		QTY/KBN		G5-NTP1		NON TP	
						GT-5547		20		AREA CODE		LANE NO	
										H		24	
				58441-BZ100-00				PART TYPE		WH ZONE			
				SILENCER, ENGINE ROOM SIDE, FR LH				PRODUCTION		FINAL			
				DN4120100081174AGT-5547001				RACK NO		RACK LAYER			
								H05		1			
				SEQ:001/1									

ARRIVAL DATE	CYCLE	SHOP	DN NO		PT ADM - ASSY PLANT			
6-Oct-20 23:50	5 / 6	ASSY 2	DN4120100081175A		MIN	1	MAX	2
MBE3			PART INFORMATION		PART CAT		PACKAGING TYPE	
PT DASA WINDU AGUNG 3000122			JOB NO	QTY/KBN	G6-BIG1		PALLET	
			NX-2840	35	AREA CODE		LANE NO	
					C		1	
			55223-BZ130-00					
			INSULATOR, DASH PANEL, OUTER				PART TYPE	
				SPS AREA		DOOR LESS		
				RACK NO		RACK LAYER		
				C17		1		
				DN4120100081175ANX-2840001		SEQ:001/1		

ARRIVAL DATE	CYCLE	SHOP	DN NO		PT ADM - ASSY PLANT			
6-Oct-20 23:50	5 / 6	ASSY 2	DN4120100081175A		MIN	1	MAX	3
MBE3			PART INFORMATION		PART CAT		PACKAGING TYPE	
PT DASA WINDU AGUNG 3000122			JOB NO	QTY/KBN	G6-BIG1		PALLET	
			NX-3797	24	AREA CODE		LANE NO	
					J		1	
			63310-BZ691-B0					
			HEADLINING ASSY, ROOF				PART TYPE	
				SPS AREA		TRIMMING 1		
				RACK NO		RACK LAYER		
				J23		1		

ARRIVAL DATE		CYCLE		SHOP		DN NO		PT ADM - ASSY PLANT				
6-Oct-20 23:50		5 / 6		ASSY 2		DN4120100081175A		MIN	1	MAX	3	
MBE3						PART INFORMATION		PART CAT		PACKAGING TYPE		
PT DASA WINDU AGUNG 3000122					JOB NO		QTY/KBN		G6-BIG1		PALLET	
					NX-3797		24		AREA CODE		LANE NO	
									J		1	
63310-BZ691-B0						PART TYPE		WH ZONE				
HEADLINING ASSY, ROOF						SPS AREA		TRIMMING 1				
						RACK NO		RACK LAYER				
DN4120100081175ANX-3797002						SEQ:002/2		J23		1		

ARRIVAL DATE		CYCLE	SHOP		DN NO		PT ADM - ASSY PLANT						
6-Oct-20 23:50		5 / 6	ASSY 2	DN4120100081175A			MIN	1	MAX	2			
MBE3				PART INFORMATION			PART CAT		PACKAGING TYPE				
PT DASA WINDU AGUNG 3000122				JOB NO		QTY/KBN		G6-BIG1		PALLET			
				GT-4423		10		AREA CODE		LANE NO			
				63311-BZ310-B0						J		1	
				HEADLINING, ROOF						PART TYPE		WH ZONE	
										SPS AREA		TRIMMING 1	
DN4120100081175AGT-4423001						SEQ:001/1		RACK NO		RACK LAYER			
								J23		1			

ARRIVAL DATE		CYCLE		SHOP		DN NO		PT ADM - ASSY PLANT					
6-Oct-20 23:50		5 / 6		ASSY 2		DN4120100081176A		MIN	1	MAX	3		
PART INFORMATION						PART CAT		PACKAGING TYPE					
MBE3								G6-BIG2		PALLET			
PT DASA WINDU AGUNG 3000122						JOB NO		QTY/KBN		AREA CODE		LANE NO	
						GT-3690		24		J		1	
				63311-BZ240-B1									
				HEADLINING, ROOF, NO.1									
										PART TYPE		WH ZONE	
						DN4120100081176AGT-3690001		SPS AREA		TRIMMING 1			
						SEQ:001/1		RACK NO		RACK LAYER			
								J23		1			

ARRIVAL DATE	CYCLE	SHOP	DN NO		PT ADM - ASSY PLANT			
7-Oct-20 2:25	3 / 3	ASSY 2	DN4120100081180A		MIN	2	MAX	7
MBE3			PART INFORMATION		PART CAT		PACKAGING TYPE	
PT DASA WINDU AGUNG 3000122			JOB NO	QTY/KBN	G5-TP1		TP-331	
			GT-4247	40	AREA CODE		LANE NO	
			42638-BZ221-00		Q		4	
			ORNAMENT, WHEEL HUB		PART TYPE		WH ZONE	
					SPS AREA		FINAL	
		DN4120100081180AGT-4247001		RACK NO		RACK LAYER		
		SEQ:001/6		Q10		2		

ARRIVAL DATE	CYCLE	SHOP	DN NO		PT ADM - ASSY PLANT			
7-Oct-20 2:25	3 / 3	ASSY 2	DN4120100081180A		MIN	2	MAX	7
MBE3			PART INFORMATION		PART CAT		PACKAGING TYPE	
PT DASA WINDU AGUNG 3000122			JOB NO	QTY/KBN	G5-TP1		TP-331	
			GT-4247	40	AREA CODE		LANE NO	
			42638-BZ221-00		Q		4	
			ORNAMENT, WHEEL HUB		PART TYPE		WH ZONE	
					SPS AREA		FINAL	
		DN4120100081180AGT-4247002		RACK NO		RACK LAYER		
		SEQ:002/6		Q10		2		

ARRIVAL DATE	CYCLE	SHOP	DN NO		PT ADM - ASSY PLANT				
7-Oct-20 2:25	3 / 3	ASSY 2	DN4120100081180A		MIN	2	MAX	7	
MBE3			PART INFORMATION		PART CAT		PACKAGING TYPE		
PT DASA WINDU AGUNG 3000122			JOB NO	QTY/KBN	G5-TP1		TP-331		
			GT-4247	40	AREA CODE		LANE NO		
					Q		4		
					PART TYPE		WH ZONE		
					SPS AREA		FINAL		
		ORNAMENT, WHEEL HUB		RACK NO		RACK LAYER			
		DN4120100081180AGT-4247003		SEQ:003/6		Q10		2	

ARRIVAL DATE		CYCLE		SHOP		DN NO		PT ADM - ASSY PLANT			
7-Oct-20 2:25		3 / 3		ASSY 2		DN4120100081180A		MIN	2	MAX	7
PART INFORMATION						PART CAT		PACKAGING TYPE			
MBE3								G5-TP1		TP-331	
PT DASA WINDU AGUNG 3000122						JOB NO		QTY/KBN		AREA CODE	
						GT-4247		40		LANE NO	
				42638-BZ221-00		Q		4			
				ORNAMENT, WHEEL HUB		PART TYPE		WH ZONE			
						SPS AREA		FINAL			
						RACK NO		RACK LAYER			
				DN4120100081180AGT-4247004		Q10		2			
						SEQ:004/6					

ARRIVAL DATE	CYCLE	SHOP	DN NO		PT ADM - ASSY PLANT			
7-Oct-20 2:25	3 / 3	ASSY 2	DN4120100081180A		MIN	2	MAX	7
MBE3			PART INFORMATION		PART CAT		PACKAGING TYPE	
PT DASA WINDU AGUNG 3000122			JOB NO	QTY/KBN	G5-TP1		TP-331	
			GT-4247	40	AREA CODE		LANE NO	
		42638-BZ221-00		Q		4		
		ORNAMENT, WHEEL HUB		PART TYPE		WH ZONE		
				SPS AREA		FINAL		
		DN4120100081180AGT-4247005		RACK NO		RACK LAYER		
		SEQ:005/6		Q10		2		

ARRIVAL DATE	CYCLE	SHOP	DN NO		PT ADM - ASSY PLANT			
7-Oct-20 2:25	3 / 3	ASSY 2	DN4120100081180A		MIN	2	MAX	7
MBE3			PART INFORMATION		PART CAT		PACKAGING TYPE	
PT DASA WINDU AGUNG 3000122				G5-TP1		TP-331		
			JOB NO	QTY/KBN	AREA CODE		LANE NO	
			GT-4247	40	Q		4	
		42638-BZ221-00				PART TYPE		WH ZONE
		ORNAMENT, WHEEL HUB				SPS AREA		FINAL
						RACK NO		RACK LAYER
		DN4120100081180AGT-4247006				Q10		2
		SEQ:006/6						

ARRIVAL DATE	CYCLE	SHOP	DN NO		PT ADM - ASSY PLANT			
7-Oct-20 2:25	3 / 3	ASSY 2	DN4120100081180A		MIN	1	MAX	2
MBE3			PART INFORMATION		PART CAT		PACKAGING TYPE	
PT DASA WINDU AGUNG 3000122			JOB NO	QTY/KBN	G5-TP1		TP-331	
			GT-5370	40	AREA CODE		LANE NO	
		42638-BZ480-00		I		4		
		ORNAMENT, WHEEL HUB		PART TYPE		WH ZONE		
				PRODUCTION		CHASSIS2		
		DN4120100081180AGT-5370001		RACK NO		RACK LAYER		
		SEQ:001/1		I23		1		

ARRIVAL DATE		CYCLE		SHOP		DN NO		PT ADM - ASSY PLANT					
7-Oct-20 2:25		3 / 3		ASSY 2		DN4120100081180A		MIN	1	MAX	3		
PART INFORMATION						PART CAT		PACKAGING TYPE					
MBE3								G5-TP1		TP-331			
PT DASA WINDU AGUNG 3000122						JOB NO		QTY/KBN		AREA CODE		LANE NO	
						AX-0205		160					
										B		4	
						48684-BZ010-00		PART TYPE		WH ZONE			
						COVER, BEARING DUST		JUNDATE AREA		SUSPENSI			
								RACK NO		RACK LAYER			
						DN4120100081180AAX-0205001		B03		1			
						SEQ:001/2							

ARRIVAL DATE	CYCLE	SHOP	DN NO		PT ADM - ASSY PLANT			
7-Oct-20 2:25	3 / 3	ASSY 2	DN4120100081180A		MIN	1	MAX	3
MBE3			PART INFORMATION		PART CAT		PACKAGING TYPE	
PT DASA WINDU AGUNG 3000122			JOB NO	QTY/KBN	G5-TP1		TP-331	
			AX-0205	160	AREA CODE		LANE NO	
					B		4	
			48684-BZ010-00		PART TYPE		WH ZONE	
		COVER, BEARING DUST		JUNDATE AREA		SUSPENSI		
				RACK NO		RACK LAYER		
				B03		1		
		DN4120100081180AAX-0205002		SEQ:002/2				

ARRIVAL DATE	CYCLE	SHOP	DN NO		PT ADM - ASSY PLANT			
7-Oct-20 2:25	3 / 3	ASSY 2	DN4120100081180A		MIN	1	MAX	2
MBE3			PART INFORMATION		PART CAT		PACKAGING TYPE	
PT DASA WINDU AGUNG 3000122			JOB NO	QTY/KBN	G5-TP1		TP-331	
			AA-2354	100	AREA CODE		LANE NO	
					Q		4	
		55547-BZ030-C1					PART TYPE	
COVER, REMOTE CONTROL MIRROR HOLE					SPS AREA		FINAL	
					RACK NO		RACK LAYER	
DN4120100081180AAA-2354001					Q04		2	
SEQ:001/1								

ARRIVAL DATE	CYCLE	SHOP	DN NO		PT ADM - ASSY PLANT			
7-Oct-20 2:25	3 / 3	ASSY 2	DN4120100081180A		MIN	1	MAX	2
MBE3			PART INFORMATION		PART CAT		PACKAGING TYPE	
PT DASA WINDU AGUNG 3000122			JOB NO	QTY/KBN	G5-TP1		TP-331	
			ZL-0372	200	AREA CODE		LANE NO	
					A		4	
			61726-87Z01-00					
			PLATE, FUEL INLET BOX COVER				PART TYPE	
 DN4120100081180AZL-0372001								



ARRIVAL DATE		CYCLE		SHOP		DN NO		PT ADM - ASSY PLANT					
7-Oct-20 2:25		3 / 3		ASSY 2		DN4120100081180A		MIN	1	MAX	3		
PART INFORMATION						PART CAT		PACKAGING TYPE					
MBE3								G5-TP1		TP-331			
PT DASA WINDU AGUNG 3000122						JOB NO		QTY/KBN		AREA CODE		LANE NO	
						GT-5040		150		G		4	
				69043-BZ011-00									
				STOPPER SUB-ASSY, SLIDE DOOR DOWN FEMALE									
										PART TYPE		WH ZONE	
DN4120100081180AGT-5040001						PRODUCTION		TRIMMING					
						RACK NO		RACK LAYER					
						G06		4					
SEQ:001/1													

ARRIVAL DATE	CYCLE	SHOP	DN NO		PT ADM - ASSY PLANT			
7-Oct-20 2:25	3 / 3	ASSY 2	DN4120100081180A		MIN	1	MAX	2
MBE3			PART INFORMATION		PART CAT		PACKAGING TYPE	
PT DASA WINDU AGUNG 3000122			JOB NO	QTY/KBN	G5-TP1		TP-331	
			AA-2356	600	AREA CODE		LANE NO	
			69743-BZ040-C0		D		4	
			BUTTON, DOOR LOCK CONTROL KNOB		PART TYPE		WH ZONE	
					SPS AREA		DOOR LESS	
		DN4120100081180AAA-2356001		RACK NO		RACK LAYER		
		SEQ:001/1		D17		3		

ARRIVAL DATE	CYCLE	SHOP	DN NO		PT ADM - ASSY PLANT			
7-Oct-20 2:25	3 / 3	ASSY 2	DN4120100081180A		MIN	1	MAX	2
MBE3			PART INFORMATION		PART CAT		PACKAGING TYPE	
PT DASA WINDU AGUNG 3000122			JOB NO	QTY/KBN	G5-TP1		TP-331	
			GT-0689	200	AREA CODE		LANE NO	
			69749-BZ050-00		D		4	
			CLAMP, DOOR LOCK LINK		PART TYPE		WH ZONE	
					SPS AREA		DOOR LESS	
		DN4120100081180AGT-0689001		RACK NO		RACK LAYER		
		SEQ:001/1		D15		3		

ARRIVAL DATE	CYCLE	SHOP	DN NO		PT ADM - ASSY PLANT			
7-Oct-20 2:25	3 / 3	ASSY 2	DN4120100081180A		MIN	0	MAX	0
MBE3			PART INFORMATION		PART CAT		PACKAGING TYPE	
PT DASA WINDU AGUNG 3000122			JOB NO	QTY/KBN	G5-TP1		TP-331	
			TR-2197	100	AREA CODE		LANE NO	
					G		4	
					PART TYPE		WH ZONE	
					PRODUCTION		TRIMMING	
		RACK NO		RACK LAYER				
		G05		2				

74348-BZ060-B0	
HOLDER, VISOR-105B	
 DN4120100081180ATR-2197001	

ARRIVAL DATE		CYCLE		SHOP		DN NO		PT ADM - ASSY PLANT							
7-Oct-20 2:25		3 / 3		ASSY 2		DN4120100081180A		MIN	0	MAX	0				
PART INFORMATION						PART CAT		PACKAGING TYPE							
MBE3								G5-TP1		TP-331					
PT DASA WINDU AGUNG 3000122						JOB NO		QTY/KBN		AREA CODE		LANE NO			
						TR-2197		100		G		4			
						74348-BZ060-B0						PART TYPE		WH ZONE	
						HOLDER, VISOR-105B						PRODUCTION		TRIMMING	
												RACK NO		RACK LAYER	
DN4120100081180ATR-2197002						SEQ:002/2		G05		2					

ARRIVAL DATE		CYCLE		SHOP		DN NO		PT ADM - ASSY PLANT			
7-Oct-20 2:25		3 / 3		ASSY 2		DN4120100081180A		MIN	1	MAX	2
PART INFORMATION						PART CAT		PACKAGING TYPE			
MBE3								G5-TP1		TP-331	
PT DASA WINDU AGUNG 3000122								AREA CODE		LANE NO	
				JOB NO		QTY/KBN		G		4	
		NX-0804		200							
		74348-BZ060-B1						PART TYPE		WH ZONE	
		HOLDER, VISOR (RS76)						PRODUCTION		TRIMMING	
								RACK NO		RACK LAYER	
						DN4120100081180ANX-0804001		G07		3	
						SEQ:001/1					

ARRIVAL DATE	CYCLE	SHOP	DN NO		PT ADM - ASSY PLANT			
7-Oct-20 2:25	3 / 3	ASSY 2	DN4120100081180A		MIN	1	MAX	2
MBE3			PART INFORMATION		PART CAT		PACKAGING TYPE	
PT DASA WINDU AGUNG 3000122			JOB NO	QTY/KBN	G5-TP1		TP-331	
			GT-0800	110	AREA CODE		LANE NO	
					Q		4	
					PART TYPE		WH ZONE	
					SPS AREA		FINAL	
		74451-BZ050-00		RACK NO		RACK LAYER		
		BOLT, BATTERY CLAMP		Q10		2		
								
		DN4120100081180AGT-0800001		SEQ:001/1				



ARRIVAL DATE	CYCLE	SHOP	DN NO		PT ADM - ASSY PLANT			
7-Oct-20 2:25	3 / 3	ASSY 2	DN4120100081180A		MIN	1	MAX	2
MBE3			PART INFORMATION		PART CAT		PACKAGING TYPE	
PT DASA WINDU AGUNG 3000122			JOB NO	QTY/KBN	G5-TP1		TP-331	
			GT-2123	100	AREA CODE		LANE NO	
					A		4	
					PART TYPE		WH ZONE	
					PRODUCTION		PBS	
		75775-BZ010-00		RACK NO		RACK LAYER		
		COVER, HOOD FR MOULDING END, RH		A05		1		
								
		DN4120100081180AGT-2123001		SEQ:001/1				


ARRIVAL DATE	CYCLE	SHOP	DN NO		PT ADM - ASSY PLANT				
7-Oct-20 2:25	3 / 3	ASSY 2	DN4120100081180A		MIN	1	MAX	2	
MBE3			PART INFORMATION		PART CAT		PACKAGING TYPE		
PT DASA WINDU AGUNG 3000122			JOB NO	QTY/KBN	G5-TP1		TP-331		
			GT-4129	100	AREA CODE		LANE NO		
					A		4		
					PART TYPE		WH ZONE		
		75775-BZ021-00		COVER, HOOD FR MOULDING END, RH		PRODUCTION		PBS	
		DN4120100081180AGT-4129001		SEQ:001/1		RACK NO		RACK LAYER	
						A05		1	

ARRIVAL DATE	CYCLE	SHOP	DN NO		PT ADM - ASSY PLANT			
7-Oct-20 2:25	3 / 3	ASSY 2	DN4120100081180A		MIN	1	MAX	4
MBE3			PART INFORMATION		PART CAT		PACKAGING TYPE	
PT DASA WINDU AGUNG 3000122			JOB NO	QTY/KBN	G5-TP1		TP-331	
			GT-2833	1000	AREA CODE		LANE NO	
					E		4	
					PART TYPE		WH ZONE	
					JUNDATE AREA		PEDAL	
		9004A-53002-00		RACK NO		RACK LAYER		
FASTENER HOOK		E28		2				
		DN4120100081180AGT-2833001		SEQ:001/3				

ARRIVAL DATE	CYCLE	SHOP	DN NO		PT ADM - ASSY PLANT			
7-Oct-20 2:25	3 / 3	ASSY 2	DN4120100081180A		MIN	1	MAX	4
MBE3			PART INFORMATION		PART CAT		PACKAGING TYPE	
PT DASA WINDU AGUNG 3000122			JOB NO	QTY/KBN	G5-TP1		TP-331	
			GT-2833	1000	AREA CODE		LANE NO	
					A		4	
					9004A-53002-00		PART TYPE	
		FASTENER HOOK		PRODUCTION		PBS		
		DN4120100081180AGT-2833002		RACK NO		RACK LAYER		
		SEQ:002/3		A04		1		

ARRIVAL DATE	CYCLE	SHOP	DN NO		PT ADM - ASSY PLANT				
7-Oct-20 2:25	3 / 3	ASSY 2	DN4120100081180A		MIN	1	MAX	4	
MBE3			PART INFORMATION		PART CAT		PACKAGING TYPE		
PT DASA WINDU AGUNG 3000122			JOB NO	QTY/KBN	G5-TP1		TP-331		
			GT-2833	1000	AREA CODE		LANE NO		
					G		4		
					PART TYPE		WH ZONE		
		9004A-53002-00		FASTENER HOOK		PRODUCTION		TRIMMING	
		DN4120100081180AGT-2833003		SEQ:003/3		RACK NO		RACK LAYER	
				G06		2			

ARRIVAL DATE		CYCLE		SHOP		DN NO		PT ADM - ASSY PLANT							
7-Oct-20 2:25		3 / 3		ASSY 2		DN4120100081180A		MIN	1	MAX	2				
PART INFORMATION						PART CAT		PACKAGING TYPE							
MBE3								G5-TP1		TP-332					
PT DASA WINDU AGUNG 3000122						JOB NO		QTY/KBN		AREA CODE		LANE NO			
						AX-1897		1500		R		4			
						9004A-95048-00						PART TYPE		WH ZONE	
						PLUG, HOLE						SPS AREA		FINAL	
												RACK NO		RACK LAYER	
						DN4120100081180AAX-1897001		SEQ:001/1		R10		1			

ARRIVAL DATE	CYCLE	SHOP	DN NO		PT ADM - ASSY PLANT			
7-Oct-20 2:45	6 / 6	ASSY 2	DN4120100081181A		MIN	1	MAX	3
MBE3			PART INFORMATION		PART CAT		PACKAGING TYPE	
PT DASA WINDU AGUNG 3000122			JOB NO	QTY/KBN	G6-BIG1		PALLET	
			NX-4258	30	AREA CODE		LANE NO	
					C		5	
					53341-BZ091-00			
		INSULATOR, HOOD		PART TYPE		WH ZONE		
		SPS AREA		DOOR LESS				
		RACK NO		RACK LAYER				
		C17		1				

ARRIVAL DATE	CYCLE	SHOP	DN NO		PT ADM - ASSY PLANT			
7-Oct-20 2:45	6 / 6	ASSY 2	DN4120100081181A		MIN	1	MAX	2
MBE3			PART INFORMATION		PART CAT		PACKAGING TYPE	
PT DASA WINDU AGUNG 3000122			JOB NO	QTY/KBN	G6-BIG1		PALLET	
			NX-3016	24	AREA CODE		LANE NO	
					J		5	
			63310-BZ850-B0		PART TYPE		WH ZONE	
		HEADLINING ASSY, ROOF		SPS AREA		TRIMMING 1		
				RACK NO		RACK LAYER		
				J23		1		
				DN4120100081181ANX-3016001		SEQ:001/1		

ARRIVAL DATE	CYCLE	SHOP	DN NO		PT ADM - ASSY PLANT			
7-Oct-20 2:45	6 / 6	ASSY 2	DN4120100081181A		MIN	1	MAX	2
MBE3			PART INFORMATION		PART CAT		PACKAGING TYPE	
PT DASA WINDU AGUNG 3000122			JOB NO	QTY/KBN	G6-BIG1		PALLET	
			GT-4423	10	AREA CODE		LANE NO	
					J		5	
			63311-BZ310-B0		PART TYPE		WH ZONE	
		HEADLINING, ROOF		SPS AREA		TRIMMING 1		
		DN4120100081181AGT-4423001		RACK NO		RACK LAYER		
		SEQ:001/2		J23		1		

ARRIVAL DATE		CYCLE		SHOP		DN NO		PT ADM - ASSY PLANT					
7-Oct-20 2:45		6 / 6		ASSY 2		DN4120100081181A		MIN	1	MAX	2		
MBE3						PART INFORMATION		PART CAT		PACKAGING TYPE			
PT DASA WINDU AGUNG 3000122						JOB NO		QTY/KBN		G6-BIG1		PALLET	
						GT-4423		10		AREA CODE		LANE NO	
				63311-BZ310-B0						J		5	
				HEADLINING, ROOF									
										PART TYPE		WH ZONE	
DN4120100081181AGT-4423002						SPS AREA		TRIMMING 1					
						RACK NO		RACK LAYER					
						J23		1					
SEQ:002/2													

ARRIVAL DATE	CYCLE	SHOP	DN NO		PT ADM - ASSY PLANT			
7-Oct-20 2:45	6 / 6	ASSY 2	DN4120100081182A		MIN	1	MAX	3
MBE3			PART INFORMATION		PART CAT		PACKAGING TYPE	
PT DASA WINDU AGUNG 3000122			JOB NO	QTY/KBN	G6-BIG2		PALLET	
			GT-3690	24	AREA CODE		LANE NO	
			63311-BZ240-B1		J		5	
			HEADLINING, ROOF, NO.1					
					PART TYPE		WH ZONE	
		DN4120100081182AGT-3690001		SPS AREA		TRIMMING 1		
				RACK NO		RACK LAYER		
				J23		1		