

1st KPI's

TOTAL WINNERS
539

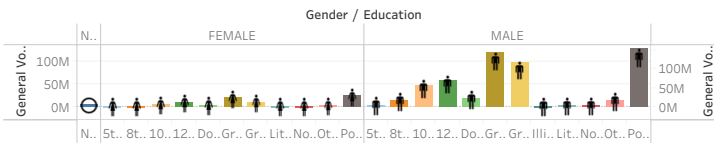
2nd KPI's

TOTAL CRIMINAL CASES
2,018

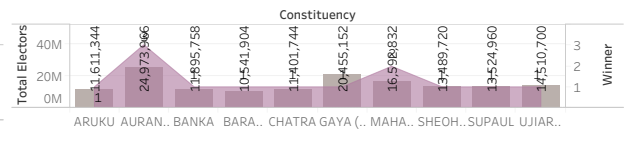
3rd KPI's

TOTAL VOTES
594,240,703

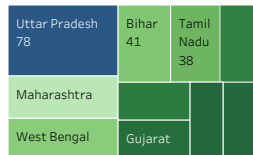
Sheet 1



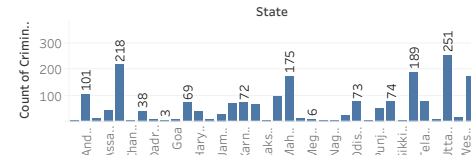
Sheet 2




State wise Winner



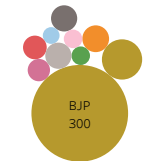
State wise Criminal Cases



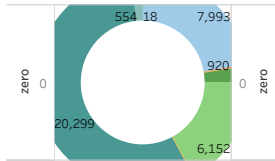
State wise General Votes and Postal Votes.



Sheet 8



Sheet 3



Winners by Education and Category.

Category	Education											Not Available	Others
	Null	5th Pass	8th Pass	10th Pass	12th Pass	Doctora..	Gradua..	Graduat e Profe..	Illiterate	Literate			
Null	0												
GENERAL		2	8	35	49	17	103	73	1	1	0	14	
SC		1	3	8	10	6	18	12	0	1	0	1	
ST		1	1	2	10	0	11	14	0	0		2	