

# Insert Title Here


Kostas Vasilopoulos

Department of Economics, Lancaster University Management School

January 25, 2019

# Outline


- 1 First Main Section
  - First Subsection
  - Second Subsection
- 2 Second Main Section
  - Another Subsection



# First Slide Title

Optional Subtitle

- My first point.
- My second point.



Text

## Second Slide Title

- First item.




## Second Slide Title

- First item.
- Second item.




## Second Slide Title

- First item.
- Second item.
- Third item.



## Second Slide Title


- First item.
- Second item.
- Third item.
- Fourth item.






## Second Slide Title

- First item.
- Second item.
- Third item.
- Fourth item.
- Fifth item.



## Second Slide Title

- First item.
- Second item.
- Third item.
- Fourth item.
- Fifth item. Extra text in the fifth item.



# Blocks

## Block Title

You can also highlight sections of your presentation in a block, with it's own title

## Theorem

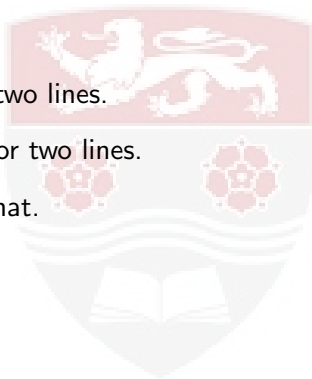
*There are separate environments for theorems, examples, definitions and proofs.*

## Example

Here is an example of an example block.

# Summary

- The **first main message** of your talk in one or two lines.
- The **second main message** of your talk in one or two lines.
- Perhaps a **third message**, but not more than that.
- Outlook
  - Something you haven't solved.
  - Something else you haven't solved.



# For Further Reading I

- [1] A. Author. *Handbook of Everything*. Some Press, 1990.
- [2] S. Someone. On this and that. *Journal of This and That*, 2(1):50–100, 2000.

