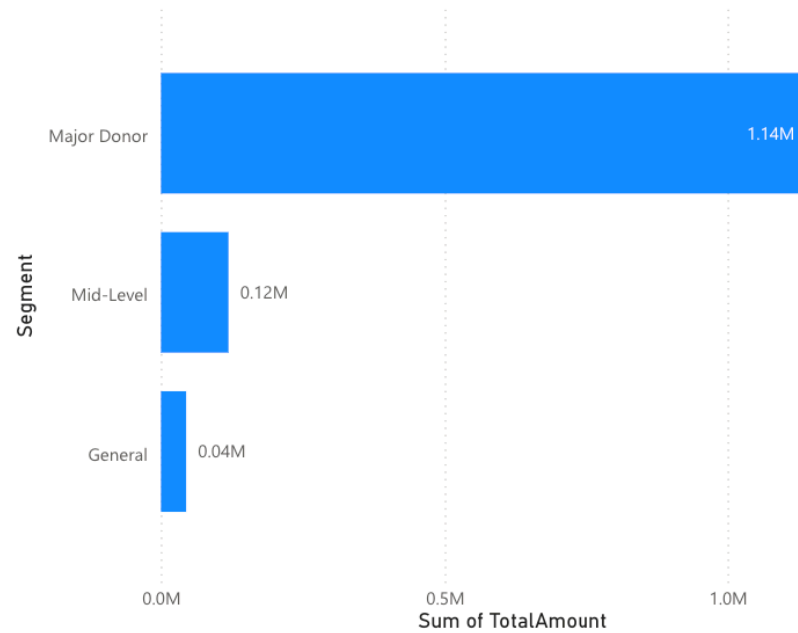


## Donor Segmentation Summary

Table

1,302,628.99  
Sum of TotalAmount100  
Sum of DonorCount3  
Count of Table

Sum of TotalAmount by Segment

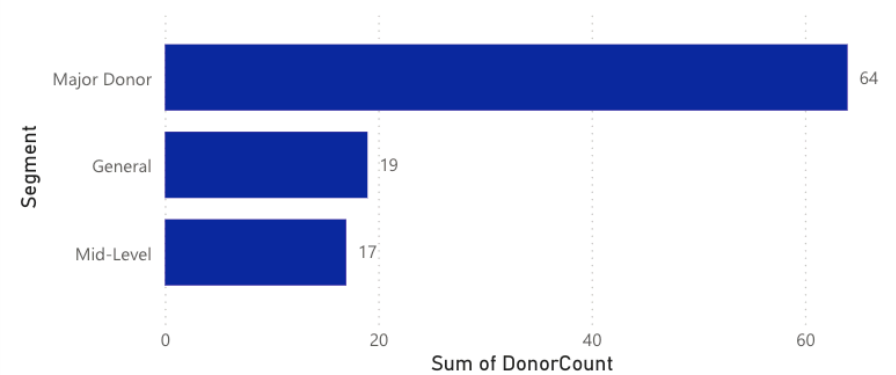


At 1,138,967.36, Major Donor had the highest Sum of TotalAmount and was 2,459.96% higher than General, which had the lowest Sum of TotalAmount at 44,491.64.

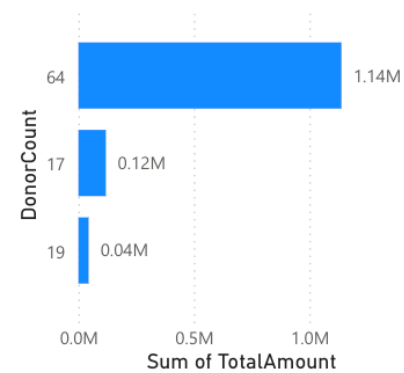
Major Donor had the highest Sum of TotalAmount at 1,138,967.36, followed by Mid-Level at 119,169.99 and General at 44,491.64.

Major Donor accounted for 87.44% of Sum of TotalAmount.

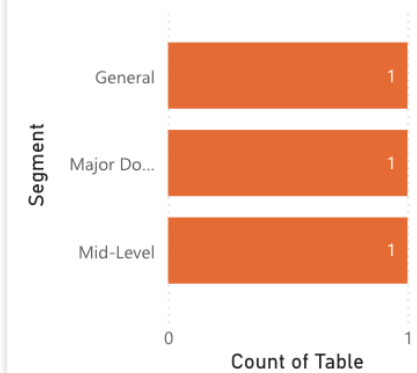
Sum of DonorCount by Segment



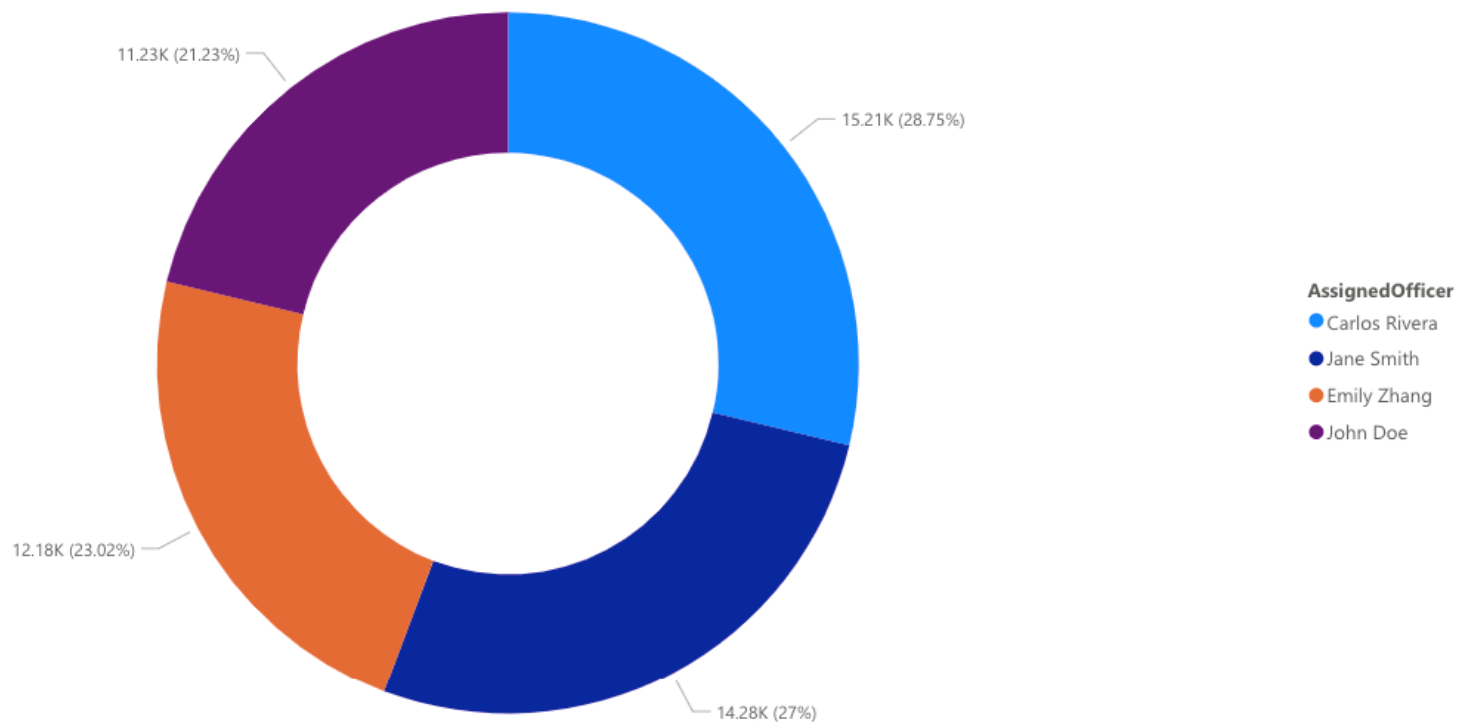
Sum of TotalAmount by DonorCount



Count of Table by Segment



## Sum of AvgGift by AssignedOfficer



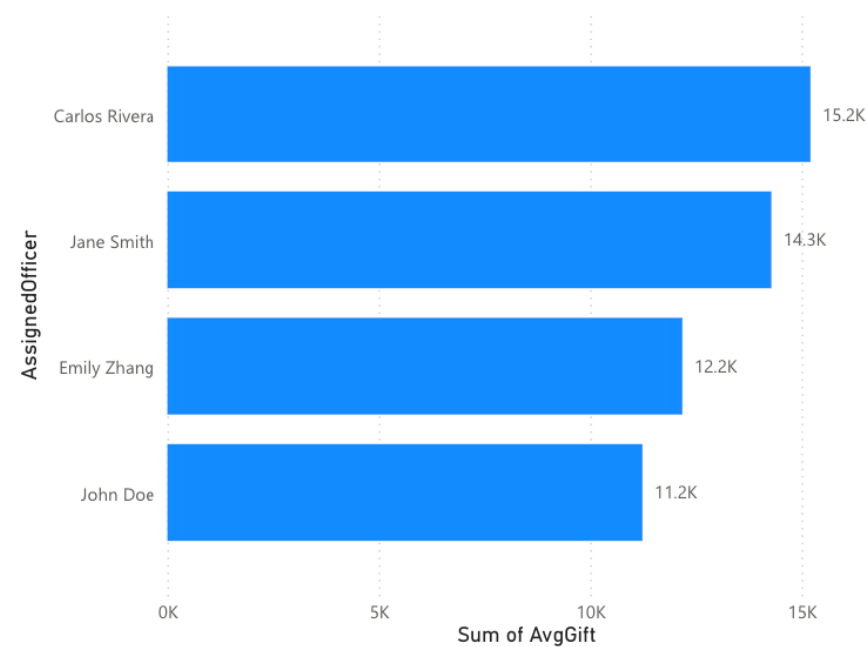
# Average Gift By Officer Summary

Table

52,900.70  
Sum of AvgGift

4  
Count of Table

Sum of AvgGift by AssignedOfficer

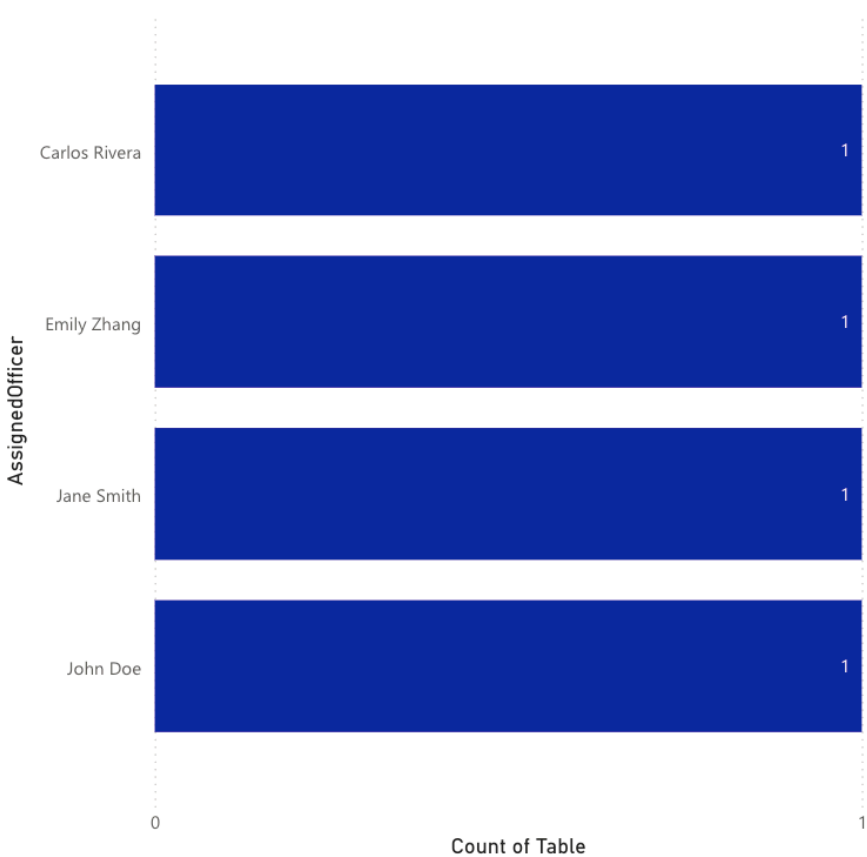


At 15,206.92, Carlos Rivera had the highest Sum of AvgGift and was 35.37% higher than John Doe, which had the lowest Sum of AvgGift at 11,233.28.

Carlos Rivera had the highest Sum of AvgGift at 15,206.92, followed by Jane Smith, Emily Zhang, and John Doe.

Carlos Rivera accounted for 28.75% of Sum of AvgGift.

Count of Table by AssignedOfficer



## Annual Giving Trend Summary

Table

2  
Count of Table1,302,628.99  
Sum of AnnualDonations

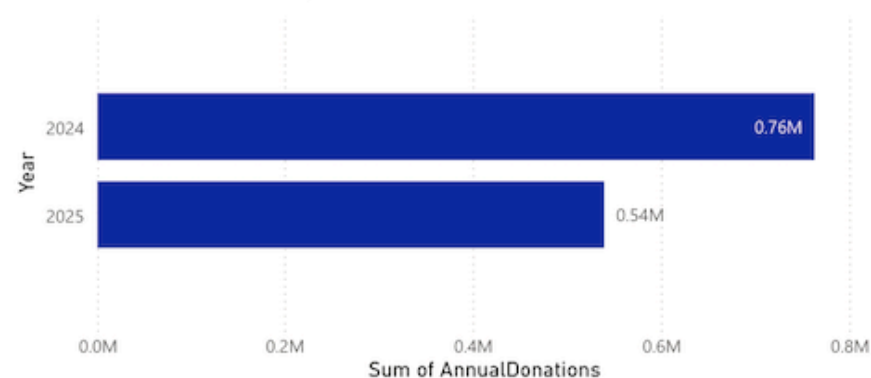
Count of Table by Year



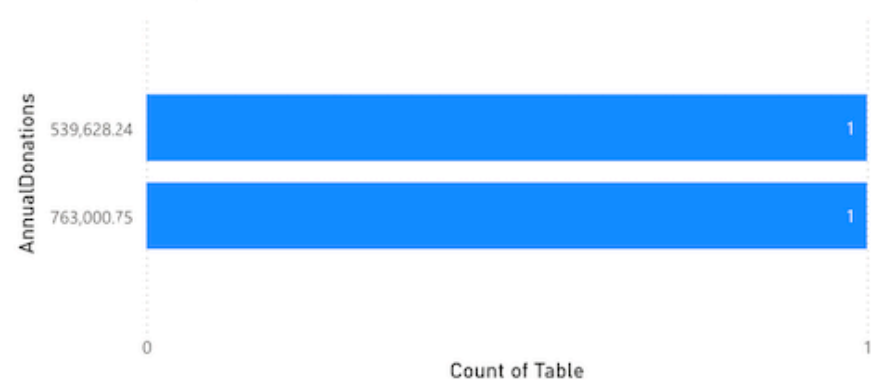
Count of Table for both 2024 and 2025 was 1.

2024 had 1 Count of Table and 2025 had 1.

Sum of AnnualDonations by Year



Count of Table by AnnualDonations



## Contact Summary

Table

100

Sum of TotalDonors

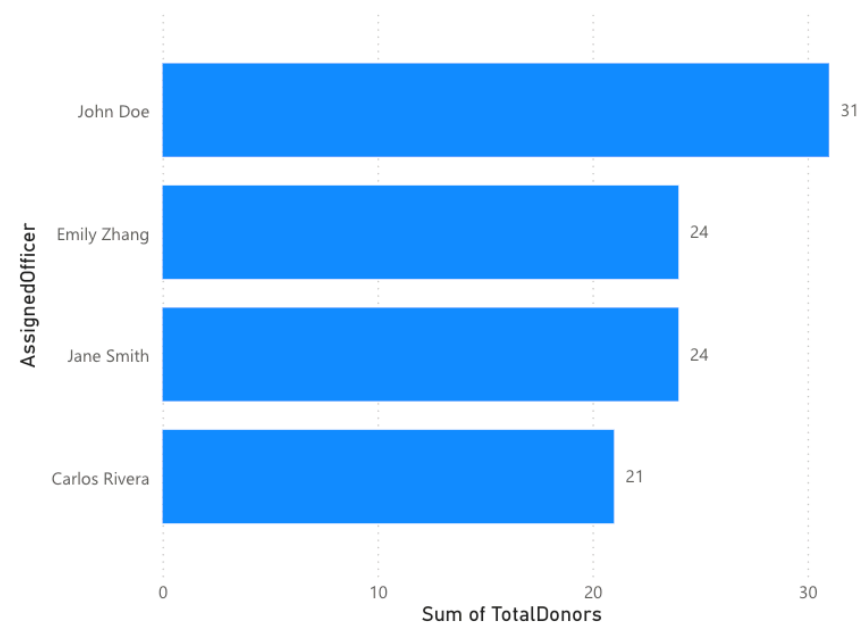
22

Sum of ContactedLast90

87.71

Sum of PercentContacted

Sum of TotalDonors by AssignedOfficer

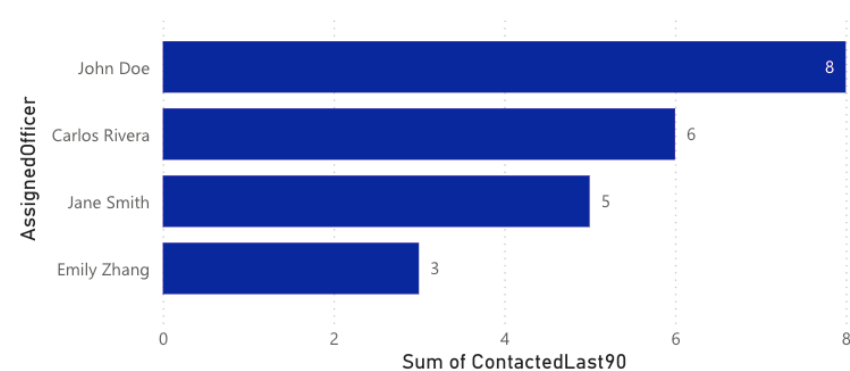


At 31, John Doe had the highest Sum of TotalDonors and was 47.62% higher than Carlos Rivera, which had the lowest Sum of TotalDonors at 21.

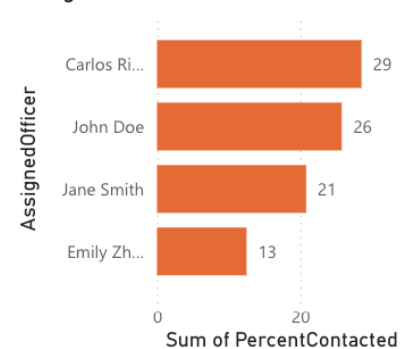
John Doe had the highest Sum of TotalDonors at 31 and Carlos Rivera had the lowest at 21.

John Doe accounted for 31.00% of Sum of TotalDonors.

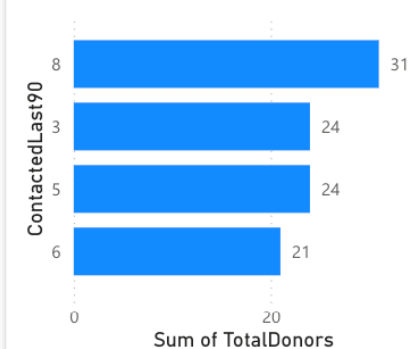
Sum of ContactedLast90 by AssignedOfficer



Sum of PercentContacted by AssignedOfficer



Sum of TotalDonors by ContactedLast90



## Total Gifts by Donors Summary

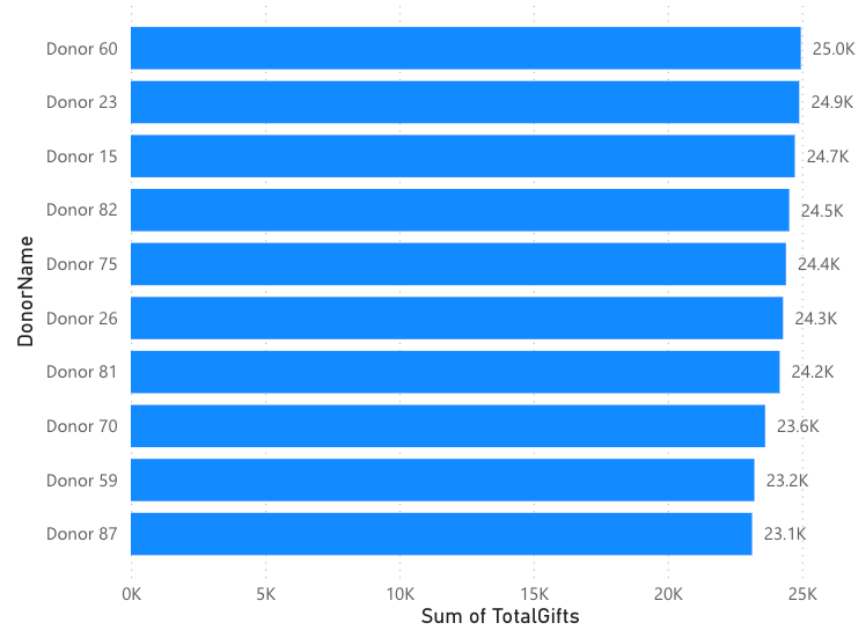
Table

242,028.80  
Sum of TotalGifts

10  
Count of Table

Filters

### Sum of TotalGifts by DonorName



At 24,961.50, Donor 60 had the highest Sum of TotalGifts and was 7.84% higher than Donor 87, which had the lowest Sum of TotalGifts at 23,146.80.

Donor 60 accounted for 10.31% of Sum of TotalGifts.

Across all 10 DonorName, Sum of TotalGifts ranged from 23,146.80 to 24,961.50.

### Count of Table by DonorName

