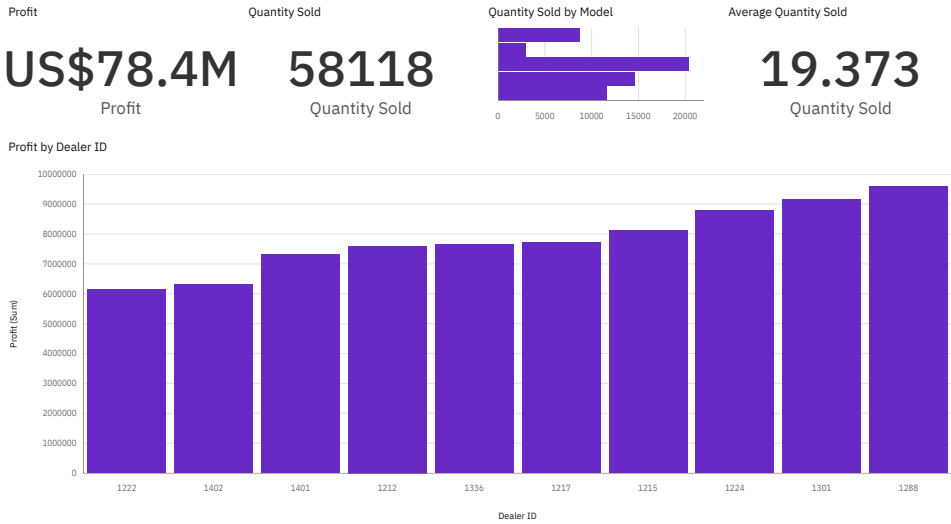


Sales

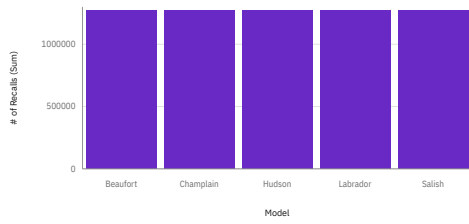


Profit by Dealer ID

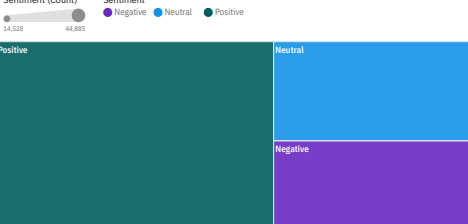
Dealer ID	Profit (\$m)
1222	6200000
1402	6400000
1401	7300000
1212	7600000
1336	7700000
1217	7800000
1215	8100000
1224	8800000
1301	9200000
1288	9600000

Service

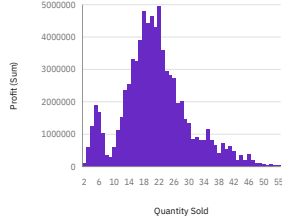
of Recalls by Model



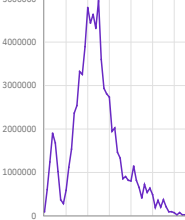
Sentiment for Sentiment hierarchy



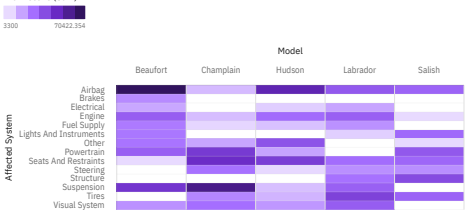
Profit by Quantity Sold



Profit by Quantity Sold



of Recalls by Affected System and Model



Filter(s) applied to the visualization(s):

Widget 1

Sentiment Includes: Negative, Neutral, Positive