

Purpose

Use this procedure to %s.

Trigger

Perform this procedure when %s.

Prerequisites

- XXXX
- XXXX

Menu Path

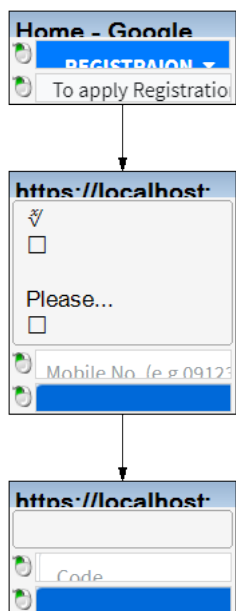
Use the following menu path(s) to begin this transaction:

- XXXX
- XXXX

Transaction Code**Helpful Hints**

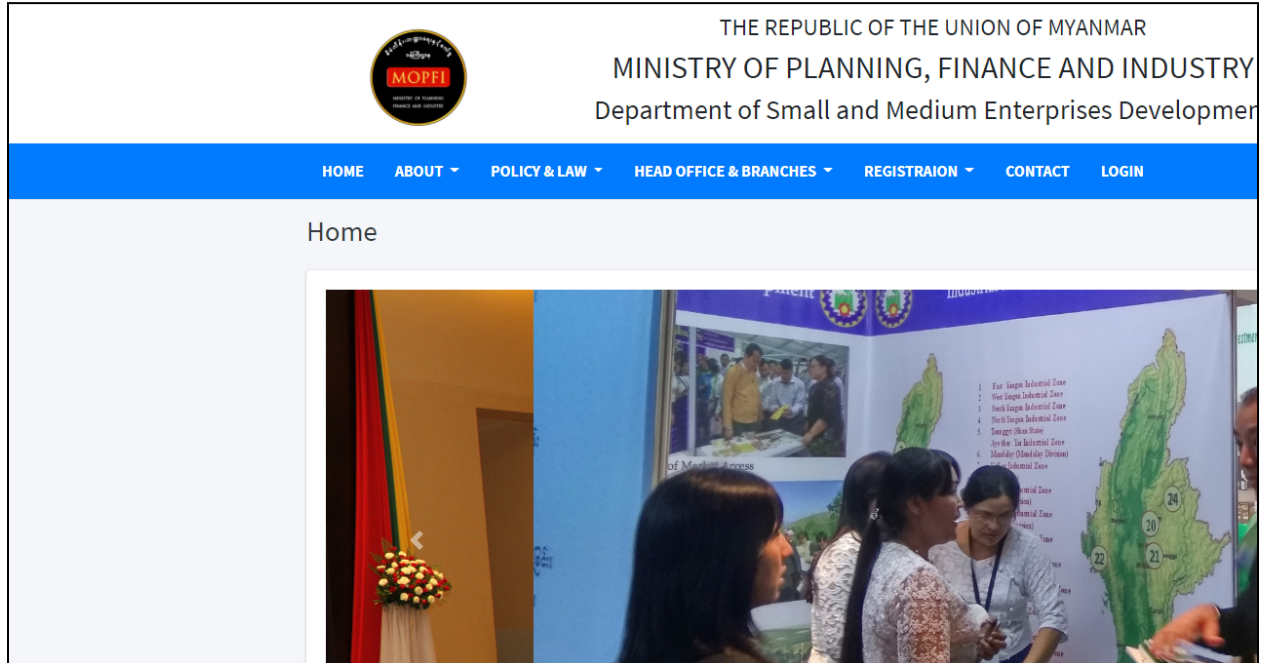
- XXXX
- XXXX

Screen Flow



Procedure

1. Start the transaction using the menu path or transaction code.

Home - Google Chrome

2. Click Registration at Menu
3. Click To apply registration

https://localhost:44305/Users/Register - Google ChromeThe screenshot shows the registration page of the MOPFI website. The header is identical to the home page. The main content area features a 'Create Your Account' form. The form includes the following fields: 'Full name' (with a person icon), 'Email (Optional)' (with an envelope icon), '+95 Mobile No. (e.g 0912345678)' (with a mobile phone icon), 'Password' (with a lock icon), and 'Retype password' (with a lock icon). Below the fields, there is a red text prompt: 'Please remember this mobile number to sign in'. At the bottom of the form is a blue 'Register' button.

4. As required, complete/review the following fields:

Field	R/O/C	Description
<input type="checkbox"/>	R	Example: Thant Sin Aung
<input type="checkbox"/>	R	Example: galles.cs@gmail.com

5. Click mobile number text box.

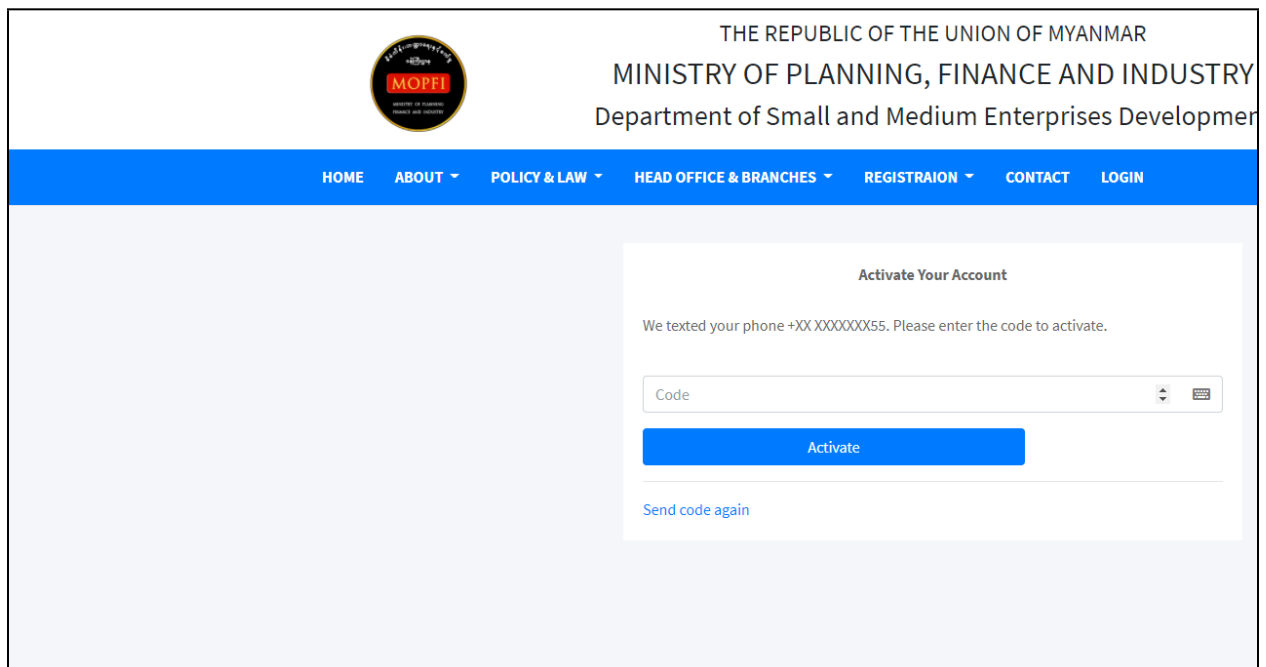
6. As required, complete/review the following fields:

Field	R/O/C	Description
	R	Example: 09402758055
Please remember this mobile number to sign in	R	Example: *****
<input type="checkbox"/>	R	Example: *****

7. Click Register button

Register

https://localhost:44305/Users/Activate - Google Chrome



THE REPUBLIC OF THE UNION OF MYANMAR
MINISTRY OF PLANNING, FINANCE AND INDUSTRY
Department of Small and Medium Enterprises Development

HOME ABOUT POLICY & LAW HEAD OFFICE & BRANCHES REGISTRAION CONTACT LOGIN

Activate Your Account


We texted your phone +XX XXXXXX55. Please enter the code to activate.

Code

Activate

[Send code again](#)

- 8.** Click text box and type the received code from SMS



9. As required, complete/review the following fields:

Field	R/O/C	Description
	R	Example: 123456

10. Click Activate button

Activate

Result

You have %s.