



Keyboard	crkbd/rev1
Layout	LAYOUT_split_3x6_3
Author	lcyou
Date	2024/5/13 23:12:06
Source	<a href="https://github.com/qmk/qmk_firmware/tree/master/keyboards/crkbd/rev1">https://github.com/qmk/qmk_firmware/tree/master/keyboards/crkbd/rev1</a>
Notes	最高のキーマップ


Layer 0



Layer 1



Layer 2



### Layer 3

Diagram illustrating a custom keyboard layout for a Raspberry Pi 4, showing various function keys and their arrangement.

**Left Section:**

- Reset
- Hue +
- Sat +
- Bright +
- BL Toggle
- BL +
- RGB Toggle
- Hue -
- Sat -
- Bright -
- BL -
- Left OS
- Down Arrow
- Space

**Right Section:**

- Mute
- Vol -
- Vol +
- Brightness Up
- Brightness Down
- Enter
- Down Arrow
- Right Alt