



Title:

Financial dataset dashboard in power BI Dashboard

	ABC Segment	ABC Country	ABC Product	\$ Sale Price	\$ Gross Sales	\$ Sales	1.2 Profit	Date	ABC Month Name	Alt
1	Government	Canada	Carretera	20.00	32,370.00	32,370.00	16185	01-01-2014	January	
2	Government	Germany	Carretera	20.00	26,420.00	26,420.00	13210	01-01-2014	January	
3	Midmarket	France	Carretera	15.00	32,670.00	32,670.00	10890	01-06-2014	June	
4	Midmarket	Germany	Carretera	15.00	13,320.00	13,320.00	4440	01-06-2014	June	
5	Midmarket	Mexico	Carretera	15.00	37,050.00	37,050.00	12350	01-06-2014	June	
6	Government	Germany	Carretera	350.00	5,29,550.00	5,29,550.00	136170	01-12-2014	December	
7	Midmarket	Germany	Montana	15.00	13,815.00	13,815.00	4605	01-03-2014	March	
8	Channel Partners	Canada	Montana	12.00	30,216.00	30,216.00	22662	01-06-2014	June	
9	Government	France	Montana	20.00	37,980.00	37,980.00	18990	01-06-2014	June	
10	Channel Partners	Germany	Montana	12.00	18,540.00	18,540.00	13905	01-06-2014	June	
11	Midmarket	Mexico	Montana	15.00	37,050.00	37,050.00	12350	01-06-2014	June	
12	Enterprise	Canada	Montana	125.00	3,33,187.50	3,33,187.50	13327.5	01-07-2014	July	
13	Small Business	Mexico	Montana	300.00	2,87,400.00	2,87,400.00	47900	01-08-2014	August	
14	Government	Germany	Montana	7.00	15,022.00	15,022.00	4292	01-09-2014	September	
15	Enterprise	Canada	Montana	125.00	43,125.00	43,125.00	1725	01-10-2013	October	
16	Midmarket	United States of America	Montana	15.00	9,225.00	9,225.00	3075	01-12-2014	December	
17	Government	Canada	Paseo	20.00	5,840.00	5,840.00	2920	01-02-2014	February	
18	Midmarket	Mexico	Paseo	15.00	14,610.00	14,610.00	4870	01-02-2014	February	
19	Channel Partners	Canada	Paseo	12.00	30,216.00	30,216.00	22662	01-06-2014	June	
20	Government	Germany	Paseo	350.00	3,52,100.00	3,52,100.00	90540	01-06-2014	June	
21	Channel Partners	Germany	Paseo	12.00	4,404.00	4,404.00	3303	01-07-2014	July	
22	Government	Mexico	Paseo	7.00	6,181.00	6,181.00	1766	01-08-2014	August	
23	Midmarket	France	Paseo	15.00	8,235.00	8,235.00	2745	01-09-2013	September	
24	Small Business	Mexico	Paseo	300.00	2,36,400.00	2,36,400.00	39400	01-09-2013	September	
25	Midmarket	Mexico	Paseo	15.00	37,080.00	37,080.00	12360	01-09-2014	September	
26	Government	United States of America	Paseo	7.00	8,001.00	8,001.00	2286	01-10-2014	October	
27	Government	Canada	Paseo	350.00	6,03,750.00	6,03,750.00	155250	01-11-2013	November	

Financial Sample dataset dashboard

₹ 13.13M

Sum of Sales

₹ 1.56M

Sum of Profit

Sum of Sales by Month Name

₹ 7.3M

November

Sum of Profit by Day Name

₹ 1.6M

Friday

Day Name

Friday

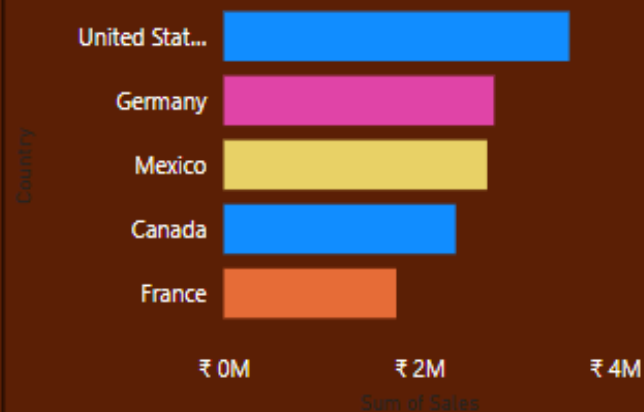
Monday

Saturday

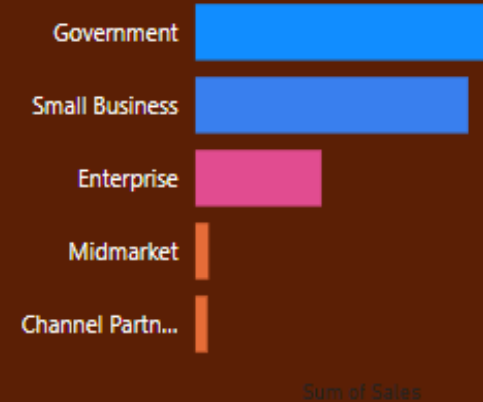
Sunday

Thursday

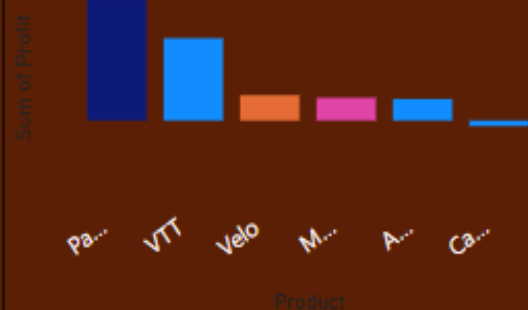
Sales by Country



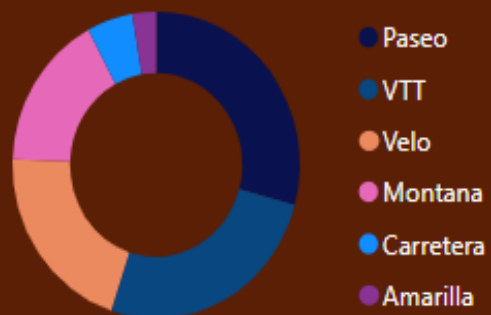
Sales by Segment



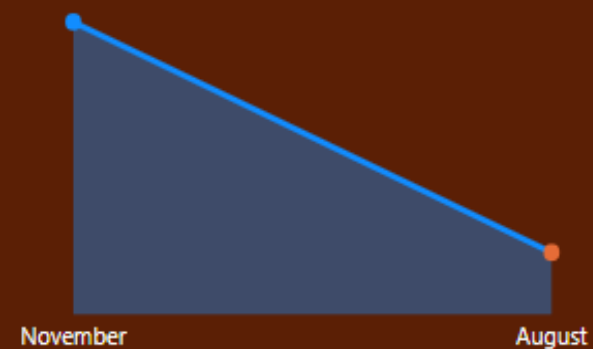
Sum of Profit by Product



Sales by Product



Sales by Month Name



Add this Visuals:

A. Clustered Bar Chart:

1. Sales by Country
2. Sales by Segment

B. Donut Chart

1. Sales by Product

C. Slicer:

1. Day name

D. Clustered column chart:

1. Profit by product

E. Card:

- 1.Sales
- 2.Profit

F. KPI Card:

1. Sum of sales by month name
2. Sum of sales by day name

Summary:

The financial sales has achieved 13.13M with profit of 1.56M this period.

And sum of sales 7.3M in November and profit 1.6M in Friday.