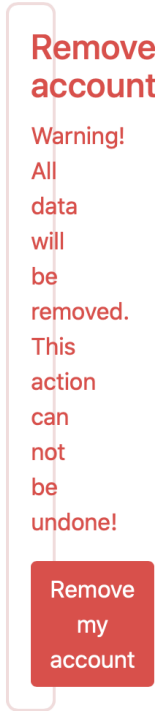


Web Project bug report 1	
Project	https://qauto2.forstudy.space
Summary	Dropdown list - Settings. 404 Error
Severity	Medium
Priority	Highest
Component	Settings
Environment	Safari 15.4 Google Chrome 103.0.5060.53
STR (steps to reproduce)	<ol style="list-style-type: none">1. Navigate to https://qauto2.forstudy.space2. Navigate to Sign In3. Input data: Email testaccab35@gmail.com and Password N5jL5EBgtAPCSMm4. Press Log In5. Navigate to My Profile6. Click on Settings
AR	Error 404 - Page not found
ER	Downloaded Settings page
Attachments	<div><div><div>hillelauto</div><div>Garage</div><div>Fuel expenses</div><div>Instructions</div></div><div><div>My profile</div></div></div> <div>404</div> <div>Page not found</div>

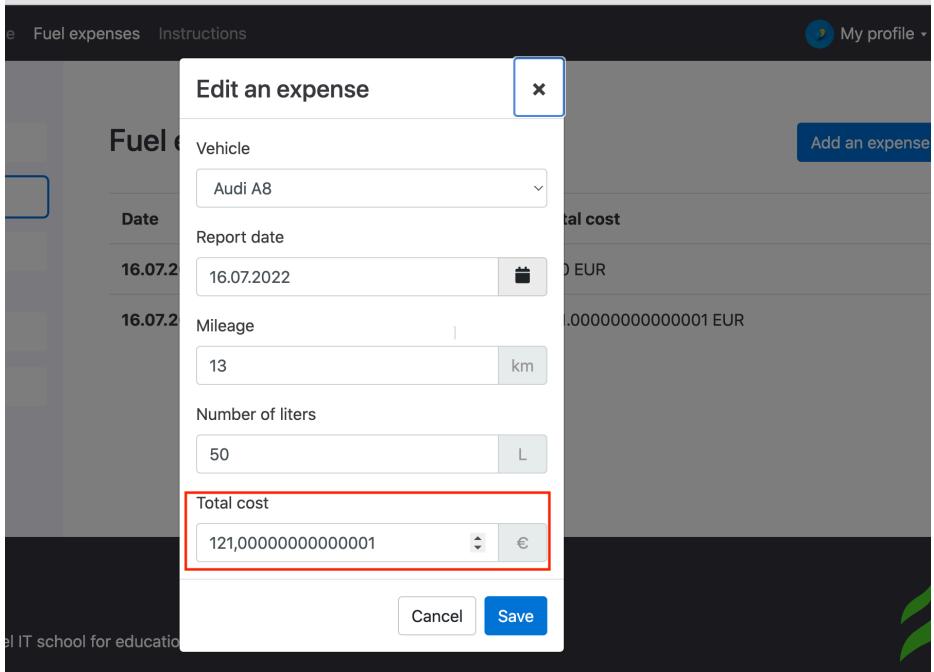
Web Project bug report 2

Project	https://qauto2.forstudy.space
Summary	Text field Remove account has wrong parameters
Severity	Medium
Priority	Major
Component	Width of field
Environment	Safari 15.4 Google Chrome 103.0.5060.114
STR (steps to reproduce)	<ol style="list-style-type: none">1. Navigate to https://qauto2.forstudy.space2. Navigate to Sign In3. Input data: Email testaccab35@gmail.com and Password N5jL5EBgtAPCSMm4. Press Log In5. Navigate to Setting6. Check field Remove account
AR	Field behind text and button are too small (width of field)
ER	Text is in text field, wider button Remove my account
Attachments	 <p>The screenshot shows a red warning message that reads: 'Remove account', 'Warning!', 'All data will be removed.', 'This action can not be undone!'. Below the message is a red button labeled 'Remove my account'. A red line connects the button to the warning message.</p>

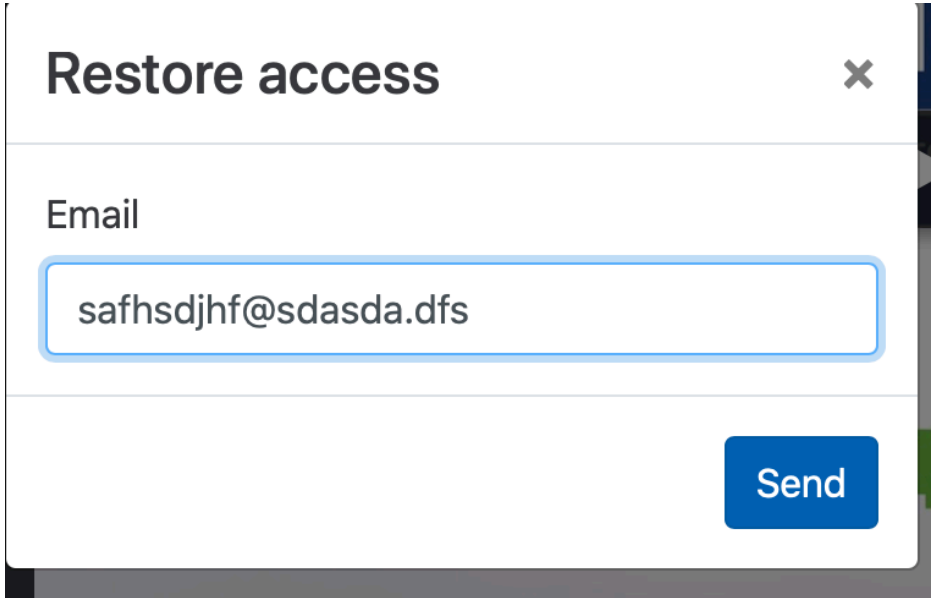
Web Project bug report 3

Project	https://qauto2.forstudy.space																
Summary	Numbers of Total Cost in Fuel expenses																
Severity	Medium																
Priority	Major																
Component	Total cost																
Environment	Safari 15.4 Google Chrome 103.0.5060.53																
STR (steps to reproduce)	<div>1. Navigate to https://qauto2.forstudy.space</div> <div>2. Navigate to Sign In</div> <div>3. Input data: Email testaccab35@gmail.com and Password N5jL5EBgtAPCSMm</div> <div>4. Press Log In</div> <div>5. Navigate to Fuel expenses</div> <div>6. Check numbers in Total cost</div>																
AR	Round cost to 2 numbers after point (121.00)																
ER	Many numbers or no any number after point																
Attachments	<div><div>Fuel expenses</div><div>Audi A8</div><div>Add an expense</div><table><tr><th>Date</th><th>Mileage</th><th>Liters used</th><th>Total cost</th></tr><tr><td>16.07.2022</td><td>18</td><td>30L</td><td>95 EUR</td></tr><tr><td>16.07.2022</td><td>15</td><td>45L</td><td>100 EUR</td></tr><tr><td>16.07.2022</td><td>13</td><td>50L</td><td>121.00000000000001 EUR</td></tr></table></div>	Date	Mileage	Liters used	Total cost	16.07.2022	18	30L	95 EUR	16.07.2022	15	45L	100 EUR	16.07.2022	13	50L	121.00000000000001 EUR
Date	Mileage	Liters used	Total cost														
16.07.2022	18	30L	95 EUR														
16.07.2022	15	45L	100 EUR														
16.07.2022	13	50L	121.00000000000001 EUR														







Web Project bug report 4

Project	https://qauto2.forstudy.space
Summary	Numbers of Total Cost in Fuel expenses
Severity	Medium
Priority	Major
Component	Total cost
Environment	Safari 15.4 Google Chrome 103.0.5060.53
STR (steps to reproduce)	<ol style="list-style-type: none">1. Navigate to https://qauto2.forstudy.space2. Navigate to Sign In3. Input data: Email testaccab35@gmail.com and Password N5jL5EBgtAPCSMm4. Press Log In5. Navigate to Fuel expenses6. Click on Edit an expense7. Check amount of numbers are dot in field Total cost
AR	Round cost to 2 numbers after dot (121.00)
ER	Many numbers after dot
Attachments	

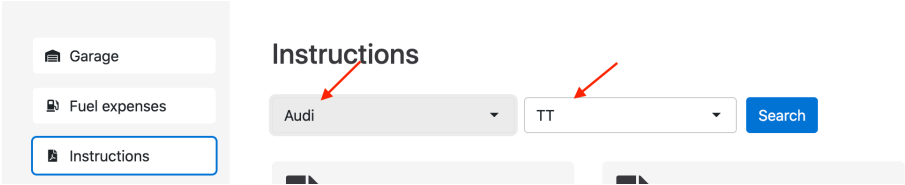
Web Project bug report 5

Project	https://qauto2.forstudy.space
Summary	Reset password for email what wasn't registered and doesn't exist
Severity	Medium
Priority	Highest
Component	Reset password
Environment	Safari 15.4 Google Chrome 103.0.5060.53
STR (steps to reproduce)	<ol style="list-style-type: none">1. Navigate to https://qauto2.forstudy.space2. Navigate to Sign In3. Click on Forgot password4. Input incorrect data5. Press send
AR	Successful sending password to invalid email
ER	Get notification «Wrong email» or «Email wasn't registered» and red borders
Attachments	

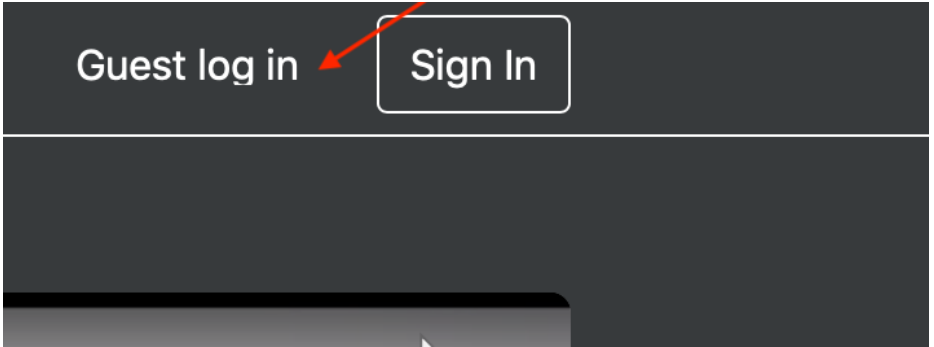
Web Project bug report 6

Project	https://qauto2.forstudy.space
Summary	No instructions for auto from the list BMW Z3
Severity	Medium
Priority	Major
Component	Instruction
Environment	Safari 15.4 Google Chrome 103.0.5060.53
STR (steps to reproduce)	<ol style="list-style-type: none">1. Navigate to https://qauto2.forstudy.space2. Navigate to Sign In3. Input data: Email testaccab35@gmail.com and Password N5jL5EBgtAPCSMm4. Press Log In5. Navigate to Instructions6. In dropdown list choose BMW and Model Z3
AR	No instructions was found for this model
ER	Available instruction
Attachments	<div><div><div> Garage</div><div> Fuel expenses</div><div> Instructions</div><div> Profile</div><div> Settings</div><div> Log out</div></div><div><h3>Instructions</h3><div><div>BMW</div><div>Z3</div><div>Search</div></div><p>No instructions was found for this model</p></div></div>

Web Project bug report 7 exploratory

Project	https://qauto2.forstudy.space
Summary	No names in dropdown lists (exploratory)
Severity	Medium
Priority	Low
Component	Instruction
Environment	Safari 15.4 Google Chrome 103.0.5060.53
STR (steps to reproduce)	<ol style="list-style-type: none">1. Navigate to https://qauto2.forstudy.space2. Navigate to Sign In3. Input data: Email testaccab35@gmail.com and Password N5jL5EBgtAPCSMm4. Press Log In5. Navigate to Instructions6. Dropdown lists for brands and for models without names of itself
AR	In dropdown list name of brand (Audi) and name of model (TT)
ER	Dropdown list should have name: Choose brand and Choose model
Attachments	

Web Project bug report 8

Project	https://qauto2.forstudy.space
Summary	Wrong parameters of field Guest log in (Exploatory)
Severity	Medium
Priority	Low
Component	Button Guest Log in
Environment	Safari 15.4
STR (steps to reproduce)	<ol style="list-style-type: none">1. Navigate to https://qauto2.forstudy.space2. Check parameters of field Guest log in
AR	Full size of letters is invisible in Safari 15.4
ER	Correct parameters of field
Attachments	

Web Project bug report 9

Project	https://qauto2.forstudy.space
Summary	Wrong parameters of field Name (Exploatory)
Severity	Medium
Priority	Low
Component	Edit profile
Environment	Safari 15.4 Google Chrome 103.0.5060.53
STR (steps to reproduce)	<ol style="list-style-type: none"> 1. Navigate to https://qauto2.forstudy.space 2. Navigate to Sign In 3. Input data: Email testaccab35@gmail.com and Password N5jL5EBgtAPCSMm 4. Press Log In 5. Navigate to Profile 6. Click on Edit profile 7. Check field Name
AR	Size of field Name is too long
ER	Size of field Name is accords to parameters of pop up Edit profile
Attachments	

Web Project bug report 10

Project	https://qauto2.forstudy.space
Summary	Undefined Last name
Severity	Medium
Priority	Low
Component	Edit profile
Environment	Safari 15.4 Google Chrome 103.0.5060.53
STR (steps to reproduce)	<ol style="list-style-type: none">1. Navigate to https://qauto2.forstudy.space2. Navigate to Sign In3. Input data: Email testaccab35@gmail.com and Password N5jL5EBgtAPCSMm4. Press Log In5. Navigate to Profile6. Click on Edit profile7. Check field Last name
AR	Last name can't be saved after registration and after edition - undefined
ER	Saved correct input of Last name

Attachments

Edit profile



Name

Alina

Last name

undefined

Country

Spain

Birthday

18.05.1900



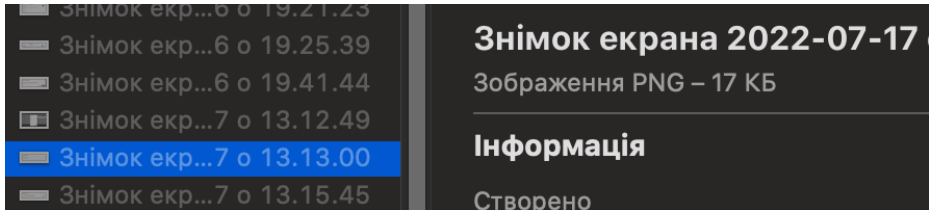
Photo

Choose file...

Browse

Save

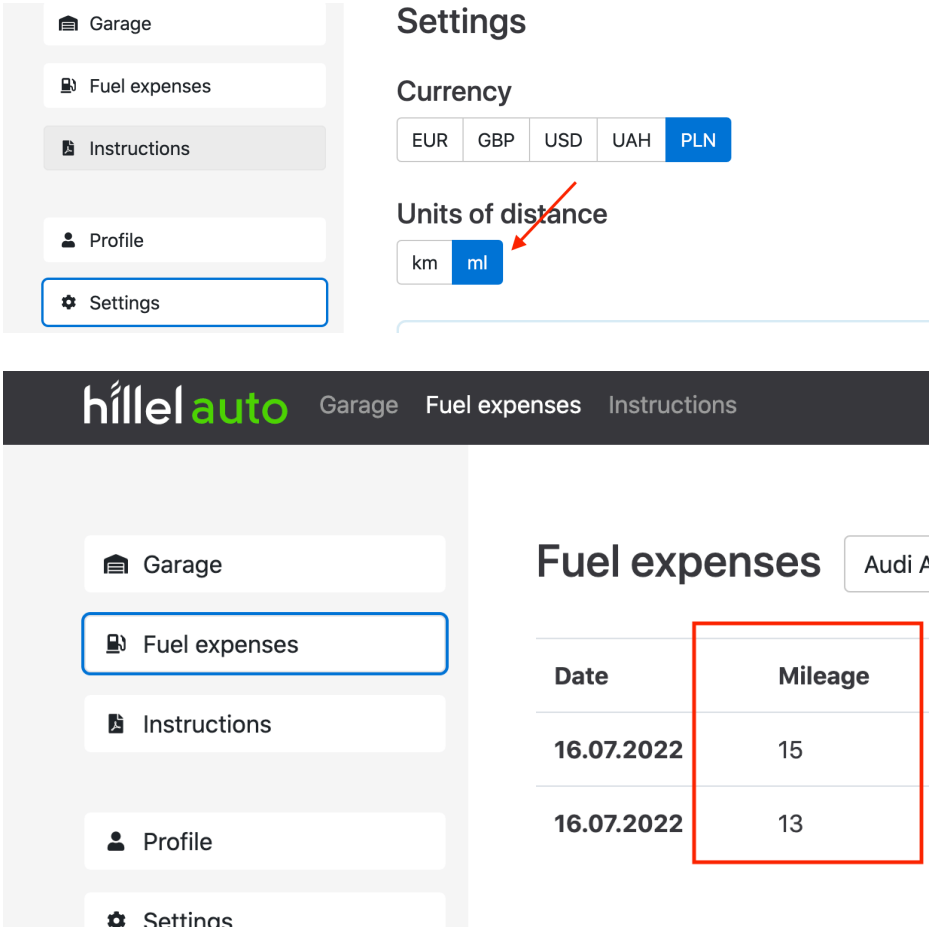
Web Project bug report 11

Project	https://qauto2.forstudy.space
Summary	Impossible to add .png file as a profile photo
Severity	Medium
Priority	Major
Component	Edit profile
Environment	Safari 15.4 Google Chrome 103.0.5060.53
STR (steps to reproduce)	<ol style="list-style-type: none"> 1. Navigate to https://qauto2.forstudy.space 2. Navigate to Sign In 3. Input data: Email testaccab35@gmail.com and Password N5jL5EBgtAPCSMm 4. Press Log In 5. Navigate to Profile 6. Click on Edit profile 7. Click on Browse in Photo field and choose .png file
AR	Impossible to choose and add .png file as a profile photo
ER	Possibility to add .png file due to requirements
Attachments	 <p>The screenshot shows a file selection interface. On the left, there is a list of screenshots with their names and timestamps: 'Знімок екран...6 о 19.21.23', 'Знімок екран...6 о 19.25.39', 'Знімок екран...6 о 19.41.44', 'Знімок екран...7 о 13.12.49', 'Знімок екран...7 о 13.13.00' (highlighted in blue), and 'Знімок екран...7 о 13.15.45'. On the right, there is a detailed view of the selected screenshot, showing the title 'Знімок екрана 2022-07-17', the format 'Зображення PNG – 17 КБ', and the word 'Інформація'.</p>

Web Project bug report 12

Project	https://qauto2.forstudy.space												
Summary	Currency exchange in fuel expenses exploratory												
Severity	Medium												
Priority	High												
Component	Fuel expenses												
Environment	Safari 15.4 Google Chrome 103.0.5060.53												
STR (steps to reproduce)	<div>1. Navigate to https://qauto2.forstudy.space</div> <div>2. Navigate to Sign In</div> <div>3. Input data: Email testaccab35@gmail.com and Password N5jL5EBgtAPCSMm</div> <div>4. Press Log In</div> <div>5. Navigate to Settings</div> <div>6. Change currency from EUR to PLN</div> <div>7. Navigate to Fuel expenses</div> <div>8. Check column Total costs</div>												
AR	Amount in column Total costs were changed due to chosen currency, but no any information about currency exchange and current exchange rate.												
ER	Add calculation to different currency rates and correct information												
Attachments	<div><div><div><div>Garage</div><div>Fuel expenses</div><div>Instructions</div><div>Profile</div><div>Settings</div></div><div><div>Settings</div><div>Currency<div>EURGBPUSDUAHPLN</div></div><div>Units of distance<div>kmml</div></div></div></div><div><div><div>hillel auto</div><div>GarageFuel expensesInstructions</div><div>My profile</div></div><div><div><div>Garage</div><div>Fuel expenses</div><div>Instructions</div><div>Profile</div><div>Settings</div><div>Log out</div></div><div><div>Fuel expensesAudi A8</div><div>Add an expense</div><table><tr><th>Date</th><th>Mileage</th><th>Liters used</th><th>Total cost</th></tr><tr><td>16.07.2022</td><td>15</td><td>45L</td><td>457.6923076923077 PLN</td></tr><tr><td>16.07.2022</td><td>13</td><td>50L</td><td>553.8076923076924 PLN</td></tr></table></div></div></div></div>	Date	Mileage	Liters used	Total cost	16.07.2022	15	45L	457.6923076923077 PLN	16.07.2022	13	50L	553.8076923076924 PLN
Date	Mileage	Liters used	Total cost										
16.07.2022	15	45L	457.6923076923077 PLN										
16.07.2022	13	50L	553.8076923076924 PLN										

Web Project bug report 13

Project	https://qauto2.forstudy.space
Summary	No calculation of Mileage in units of distance (km and ml) Exploatory
Severity	Medium
Priority	High
Component	Fuel expenses
Environment	Safari 15.4 Google Chrome 103.0.5060.53
STR (steps to reproduce)	<ol style="list-style-type: none">1. Navigate to https://qauto2.forstudy.space2. Navigate to Sign In3. Input data: Email testaccab35@gmail.com and Password N5jL5EBgtAPCSMm4. Press Log In5. Navigate to Settings6. Change units of distance from km to ml7. Navigate to Fuel expenses8. Check column Mileage
AR	Amount in column Mileage were not calculated from km to ml due to chosen unit of distance, but it should be calculated.
ER	Add calculation to units of distance
Attachments	<div><div></div></div>

Web Project bug report 14

Project	https://qauto2.forstudy.space
Summary	No calculation of Mileage in units of distance (km and ml) Exploatory
Severity	Medium
Priority	High
Component	Fuel expenses
Environment	Safari 15.4 Google Chrome 103.0.5060.53
STR (steps to reproduce)	<ol style="list-style-type: none">1. Navigate to https://qauto2.forstudy.space2. Navigate to Sign In3. Input data: Email testaccab35@gmail.com and Password N5jL5EBgtAPCSMm4. Press Log In5. Navigate to Settings6. Change units of distance from km to ml7. Navigate to Fuel expenses8. Check column Mileage
AR	Amount in column Mileage were not calculated from km to ml due to chosen unit of distance, but it should be calculated.
ER	Add calculation to units of distance

Attachments

Garage

Fuel expenses

Instructions

Profile

Settings

Settings

Currency

EUR GBP USD UAH **PLN**

Units of distance

km **mi**

hillel auto

Garage

Fuel expenses

Instructions

Garage

Fuel expenses

Instructions

Profile

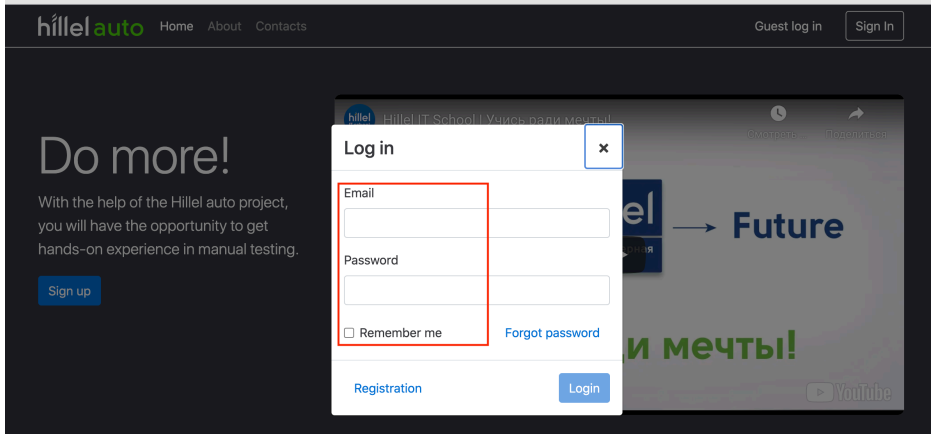
Settings

Fuel expenses

Audi A

Date	Mileage
16.07.2022	15
16.07.2022	13

Web Project bug report 15

Project	https://qauto2.forstudy.space
Summary	Button Remember me in Sign in doesn't work in Chrome 103.0.5060.53
Severity	Medium
Priority	High
Component	Sign in
Environment	Google Chrome 103.0.5060.53
STR (steps to reproduce)	<ol style="list-style-type: none">1. Navigate to https://qauto2.forstudy.space2. Navigate to Sign In3. Input data: Email testaccab35@gmail.com and Password N5jL5EBgtAPCSMm4. Mark Remember me5. Press Log In6. Click on Log out7. Check if data were saved for next Login
AR	Data were not saved, Remember me doesn't work in Chrome 103.0.5060.53
ER	Data are saved and can be used for next authorisations
Attachments	 A screenshot of the Hillel auto website. The page has a dark background with white text. At the top, there is a navigation bar with 'hillel auto' logo and links for 'Home', 'About', and 'Contacts'. On the right, there are links for 'Guest log in' and 'Sign In'. The main content area features a large heading 'Do more!' followed by a paragraph about the Hillel auto project and a 'Sign up' button. Overlaid on this is a 'Log in' modal window. The modal has fields for 'Email' and 'Password', a 'Remember me' checkbox, a 'Forgot password' link, and buttons for 'Registration' and 'Login'. A red rectangle highlights the 'Remember me' checkbox area, indicating the bug.

Web Project bug report 16

Project	https://qauto2.forstudy.space
Summary	Number and special symbols are accepted in field Country
Severity	Medium
Priority	High
Component	Pop up Edit profile
Environment	Safari 15.4 Google Chrome 103.0.5060.53
STR (steps to reproduce)	<ol style="list-style-type: none">1. Navigate to https://qauto2.forstudy.space2. Navigate to Sign In3. Input data: Email testaccab35@gmail.com and Password N5jL5EBgtAPCSMm4. Navigate to Profile5. Press Edit profile6. Input different symbols except letters7. Save
AR	Wrong data were saved with any notification about mistake.
ER	Name of country should consist only of letters without numbers and other symbols

Edit profile



Name

Alina

Last name

undefined

Country

121@@@@

Birthday

11.07.1900



Photo


Choose file...

Browse

Save

Profile

Edit profile

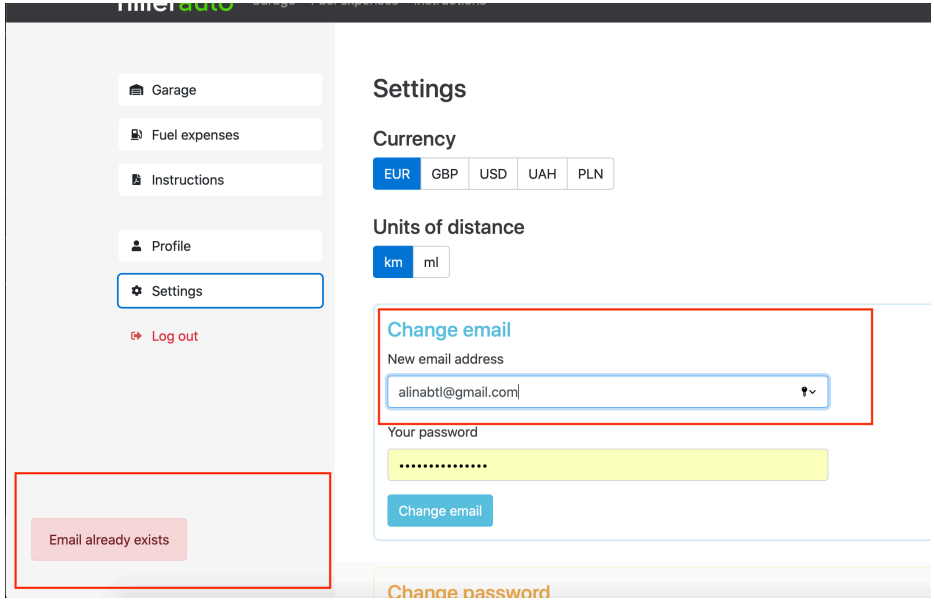


Alina undefined

11.07.1900

121@@@@

Web Project bug report 17

Project	https://qauto2.forstudy.space
Summary	Impossible to change email and notification about it in wrong place on screen
Severity	Medium
Priority	High
Component	Settings
Environment	Safari 15.4 Google Chrome 103.0.5060.53
STR (steps to reproduce)	<ol style="list-style-type: none">1. Navigate to https://qauto2.forstudy.space2. Navigate to Sign In3. Input data: Email testaccab35@gmail.com and Password N5jL5EBgtAPCSMm4. Navigate to Settings5. Change email in field New email address6. Input password7. Press Change email8. Get notification about impossibility to change it
AR	Email address impossible to change and getting notification in left down corner, which should be near field of New email address
ER	Possibility to change email. Any notification about existed email should be near field go New email address
Attachments	

Web Project bug report 18

Project	https://qauto2.forstudy.space
Summary	Remove my account - Orthographic mistake in text, word «>»
Severity	Medium
Priority	Low
Component	Orthographic mistake
Environment	Safari 15.4 Google Chrome 103.0.5060.53
STR (steps to reproduce)	<ol style="list-style-type: none">1. Navigate to https://qauto2.forstudy.space2. Navigate to Sign In3. Input data: Email testaccab35@gmail.com and Password N5jL5EBgtAPCSMm4. Press Log In5. Navigate to Setting6. Check field Remove account7. Press Remove my account8. Check text field for mistakes
AR	Do you really wnat to completely remove your account?
ER	Do you really want to completely remove your account?
Attachments	