


CineEase


ACTIVITY 1 The CineEase Story board



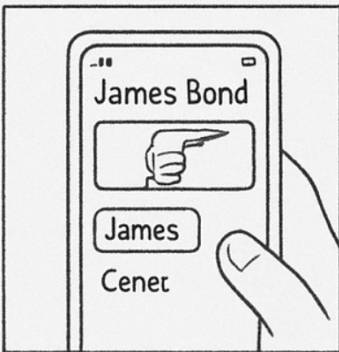
Dan opens the movie-ticket booking app




He searches for the film




He chooses the 7:00pm showtime




Dan selects a cinema from the results



He is notified that it is fully booked



Dan selects the 8:00pm showtime



He views the seating and pricing, and confirms hearing aid support



Dan chooses his seats



He completes the booking

ACTIVITY 2

Peer Walkthrough Notes

- Time: 1:52
- Issues: didn't see price legend, tried selecting booked seat, didn't know how to deselect
 - Accessibility: hearing-aid icon too small

HTA

0. Book a movie ticket

1. Search for a film

1.1 Type film name

1.2 Select film from results

2. Select cinema

2.1 Review showtimes

2.2 Handle "fully booked" case

2.3 Choose alternative time

3. Select seats

3.1 View seat map

3.2 Check legend / accessibility

3.3 Select/deselect seats

4. Confirm booking

4.1 Review seats

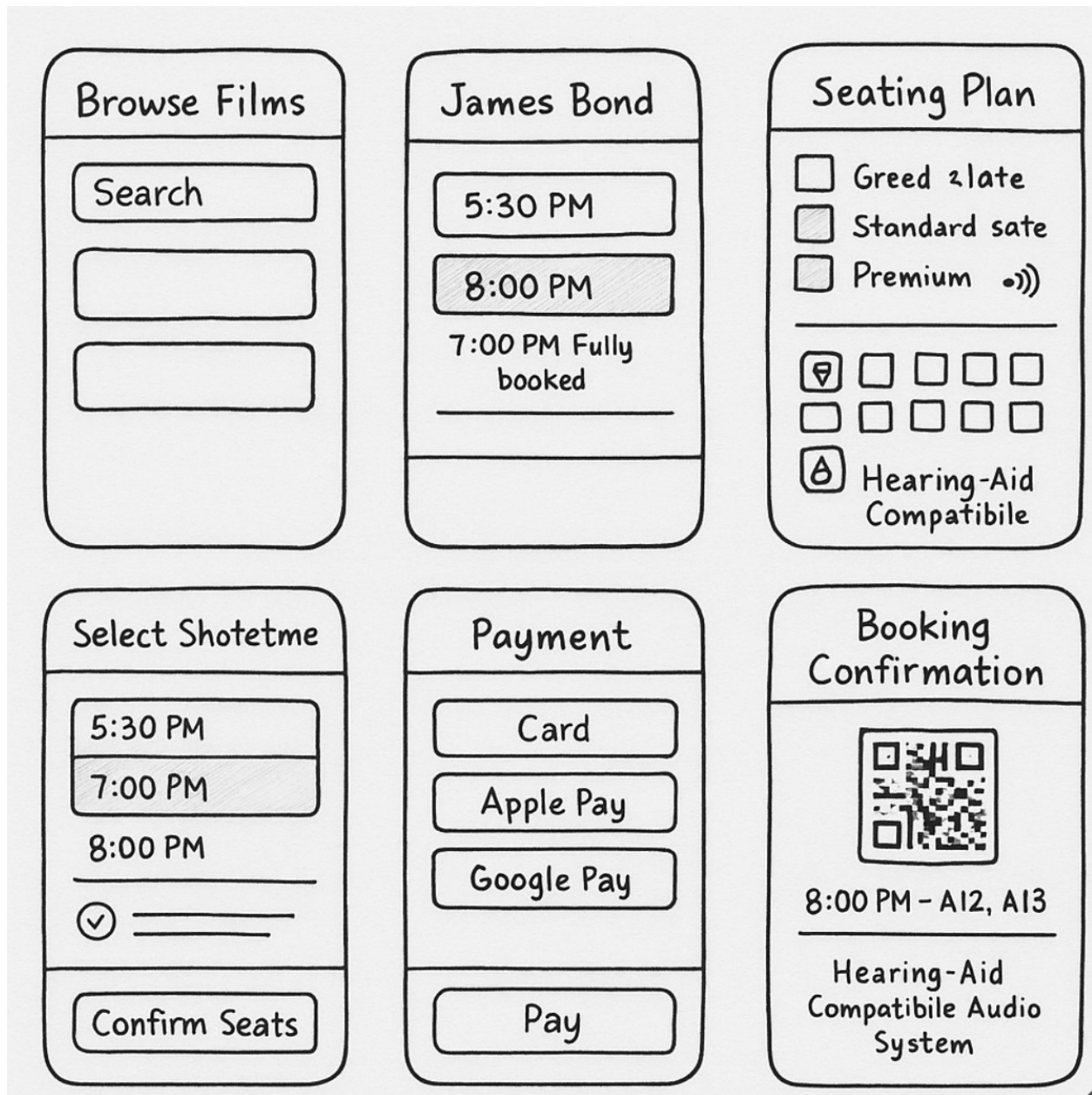
4.2 Proceed to payment

4.3 Complete purchase

PLAN: Do 1 → 2 → 3 → 4

ACTIVITY 3

low fidelity prototype for cine star



The app is a movie-ticket booking app that lets users quickly search for films, choose showtimes, pick seats, and pay for tickets. It also clearly shows accessibility features—such as hearing-aid compatible audio—so users like Dan can book confidently and easily.