




ORDER REPORT

Order Date

01-01-2018 31-12-2018



Category

All

State

All

City

All

Category	Revenue	Product cost	Profit
Clothes	194235	80359	113876
Earphones	87225	42194	45031
Laptop	130559	57628	72931
Phones	306318	124222	182096
Shoes	353046	149918	203128
Tables	59359	23099	36260
Total	1130742	477420	653322

500

Orders

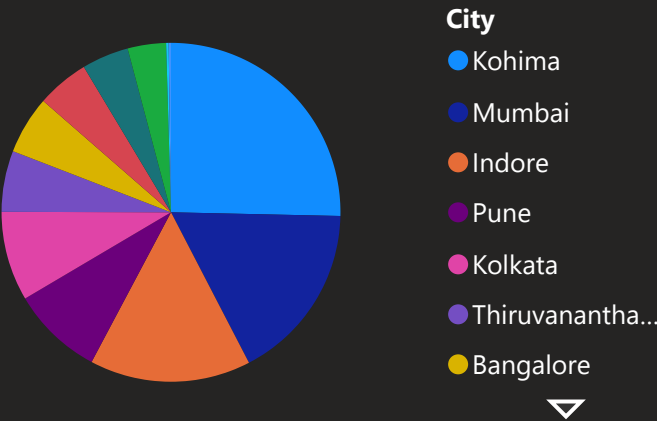
1131K

Total Revenue

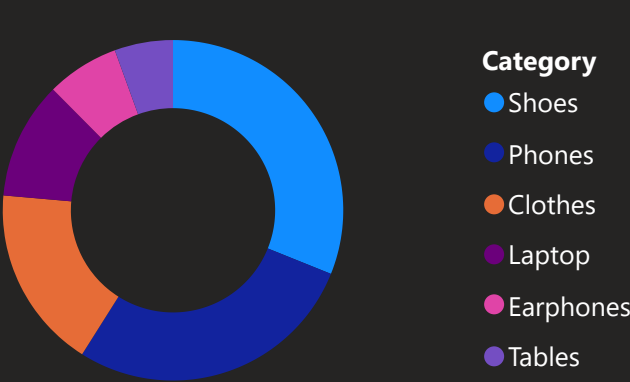
653K

Profit

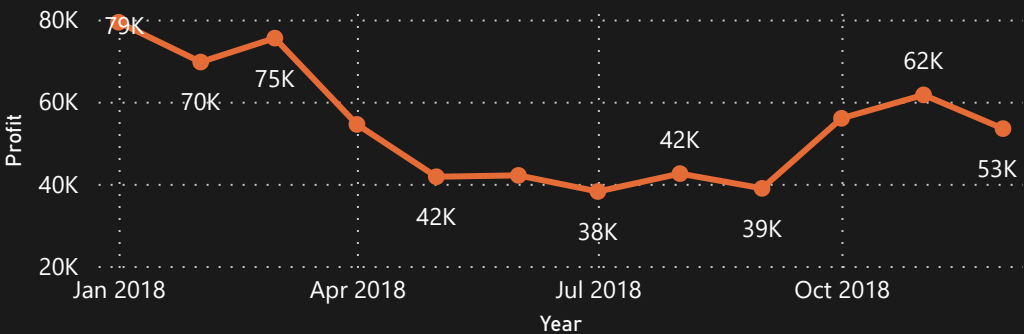
Profit by City



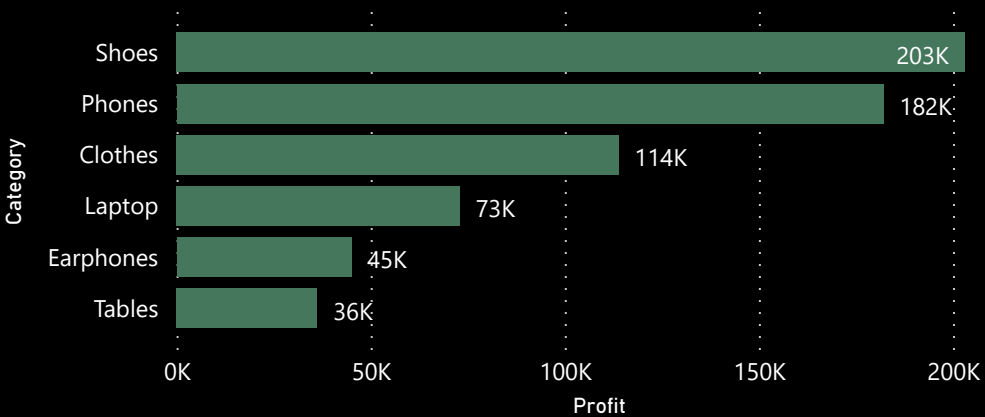
Profit by Category



Profit by Year and Month



Profit by Category



Profit by State

