



# Sales and Profit Dashboard

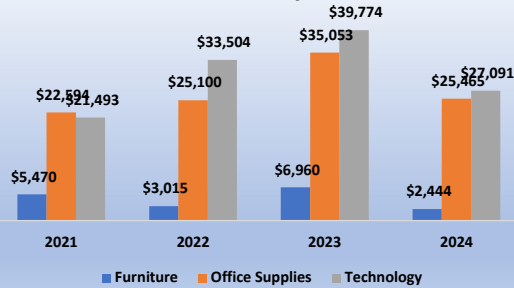


Total Sales  
\$19,28,888

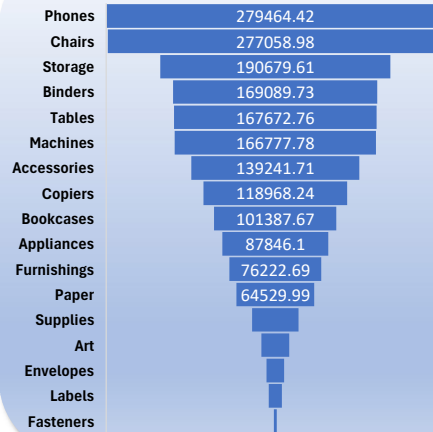


Total Profit  
\$2,47,962

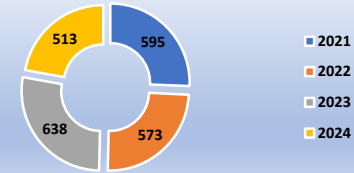
## Profit by Year



## Sales by Category



## Customer Count by Year



## Sales by State



## Top-5 Customer Profit



## Sales by Month



### Category

Furniture  
Office Supplies  
Technology

### Year

2021  
2022  
2023  
2024

### Month

01  
02  
03  
04  
05  
06  
07  
08  
09  
10  
11