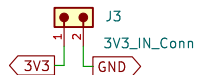


MAKEEN KEYPAD TESTER – PCB

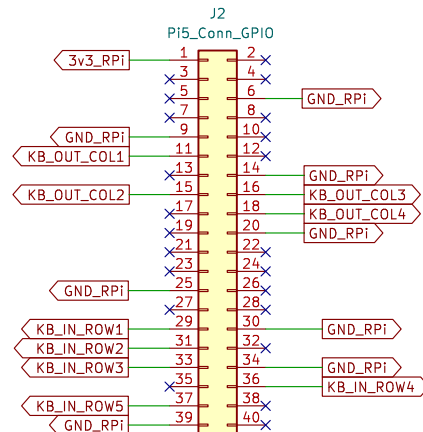
External Pull-Up/Down Voltges



NOTE: If Raspberry Pi is not used, this Connector can be used

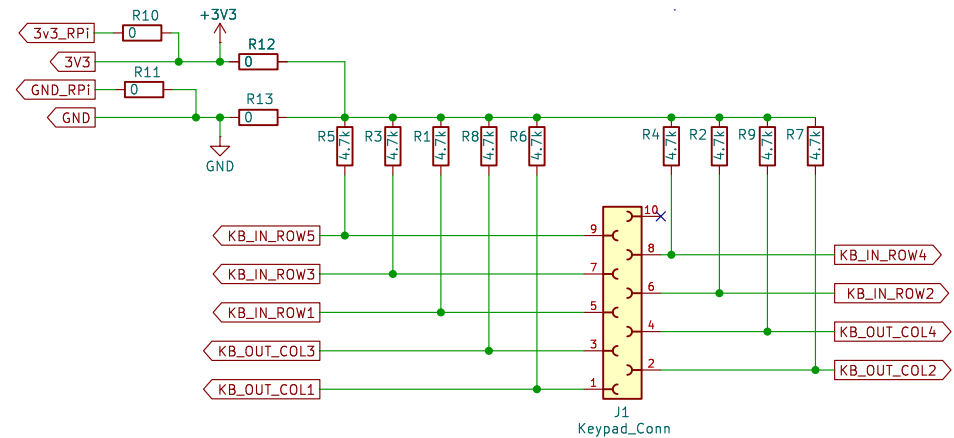
- H1 MountingHole_Pad
- H2 MountingHole_Pad
- H3 MountingHole_Pad
- H4 MountingHole_Pad

Rpi-5 Connector HAT



Keypad Connector

Note: Short either Pull Up or Pull Down Resistors(0-Ohms)path as needed for your function.Remove R10,R11 if external Power IN is used.



©laksirisamitha
GPV-GROUP

Sheet: /
File: MAKEEN_Keypad_Test_PCB.kicad_sch

Title: MAKEEN KEYPAD TESTER PCB

Size: A4
KiCad E.D.A. 9.0.0

Date: 2025-08-15

Rev: V1
Id: 1/1

