
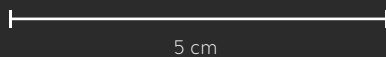



atelier  
**KLEINOD**


Please set this guide to 100% scale and print it on A4 paper. To ensure accurate dimensions, measure the line below. If it measures exactly 5 cm, the scaling is correct.




13,6 mm




14,1 mm




14,3 mm




14,7 mm



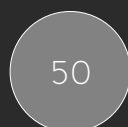
15 mm




15,3 mm




15,6 mm




15,9 mm




16,2 mm



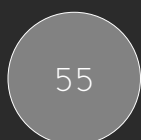
16,6 mm




16,9 mm




17,2 mm




17,5 mm




17,8 mm




18,2 mm




18,5 mm



18,8 mm




19,1 mm



19,4 mm



19,8 mm



20,0 mm

printable  
**RING SIZE GUIDE**

**MEASURE WITH A RING**

1. Take the ring you would like to measure.
2. Place it flat on the top of the circles. Position the circle on the inside edges of your ring.
3. Go from the smallest circle until the light-grey area fills up the inside of the ring entirely.