

# COURIERPRO - COURIER APP UI IN FLUTTER V2.8

Fabulous UI in Flutter

Created: 11/09/2020  
Last Update: 20/05/2023  
By: [render\\_code](#)  
Profile: [www.codecanyon.net/user/render\\_code](https://www.codecanyon.net/user/render_code)  
E-mail: [rendercodetechnology@gmail.com](mailto:rendercodetechnology@gmail.com)

## TABLE OF CONTENTS

- A. [Basic Information](#)
- B. [Directories & File Uses](#)
- C. [About Google Map Configuration](#)
- D. [Still have a question?](#)
- E. [Contact US](#)

### A) Basic Information

- **Flutter Version** - 3.10.1
- **Dart Version** - 2.23.1
- **Install Flutter** - See guide according to your operating system.
  - **Windows**- <https://flutter.dev/docs/get-started/install/windows>
  - **macOS**- <https://flutter.dev/docs/get-started/install/macos>
  - **Linux**- <https://flutter.dev/docs/get-started/install/linux>
- **Set up an editor** - <https://flutter.dev/docs/get-started/editor>
- **Build Our App** - Open **courier\_pro** folder on your selected IDE (Android Studio or VSCode). Run **flutter pub get**. Then follow below guide.
  - <https://flutter.dev/docs/get-started/test-drive> **Run the App** Section
- **Change App Icon**-  
[https://pub.dev/packages/flutter\\_launcher\\_icons](https://pub.dev/packages/flutter_launcher_icons)
- **Change Package Name**-  
<https://stackoverflow.com/questions/51534616/how-to-change-package-name-in-flutter>
- **Build & Release Android App**-  
<https://flutter.dev/docs/deployment/android>
- **Build & Release iOS App**-  
<https://flutter.dev/docs/deployment/ios>

### B) Directories & File Uses

Our Design uses only assets & lib folder. So, don't touch any other folder for ui changes.

- **assets(Folder)** - Put all Static images & other data (in Our Case images & json file) in this folder

Name	Date modified	Type	Size
.idea	05-10-2020 16:10	File folder	
android	05-10-2020 16:10	File folder	
assets	05-10-2020 16:10	File folder	
fonts	05-10-2020 16:10	File folder	
ios	05-10-2020 16:10	File folder	
lib	05-10-2020 16:10	File folder	
test	05-10-2020 16:10	File folder	
.flutter-plugins	05-10-2020 14:19	FLUTTER-PLUGINS...	1 KB
.flutter-plugins-dependencies	05-10-2020 14:19	FLUTTER-PLUGINS...	2 KB
.gitignore	21-09-2020 10:50	GITIGNORE File	1 KB
.metadata	21-09-2020 10:50	METADATA File	1 KB
.packages	05-10-2020 13:02	PACKAGES File	7 KB
doctor_pro.iml	21-09-2020 10:50	IML File	1 KB
pubspec.lock	05-10-2020 13:02	LOCK File	10 KB
pubspec.yaml	05-10-2020 11:59	YAML File	3 KB
README.md	21-09-2020 10:50	MD File	1 KB

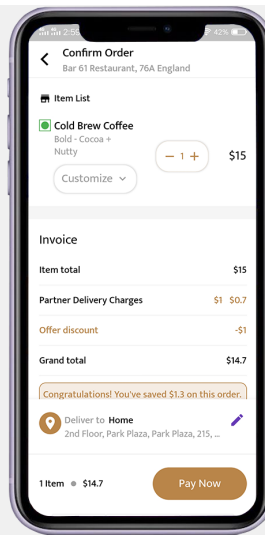
- **fonts(Folder)** - Put all font file in this folder

Name	Date modified	Type	Size
.idea	19-09-2020 17:18	File folder	
android	19-09-2020 17:21	File folder	
assets	19-09-2020 17:18	File folder	
fonts	19-09-2020 17:18	File folder	
ios	19-09-2020 17:18	File folder	
lib	19-09-2020 17:18	File folder	
test	19-09-2020 17:18	File folder	
.flutter-plugins	19-09-2020 13:54	FLUTTER-PLUGINS...	1 KB
.flutter-plugins-dependencies	19-09-2020 13:54	FLUTTER-PLUGINS...	2 KB
.gitignore	12-09-2020 11:28	GITIGNORE File	1 KB
.metadata	12-09-2020 11:28	METADATA File	1 KB
.packages	19-09-2020 13:54	PACKAGES File	6 KB
pubspec.lock	19-09-2020 13:54	LOCK File	9 KB
pubspec.yaml	19-09-2020 12:55	YAML File	3 KB
README.md	12-09-2020 11:28	MD File	1 KB
travel_pro.iml	12-09-2020 11:28	IML File	1 KB

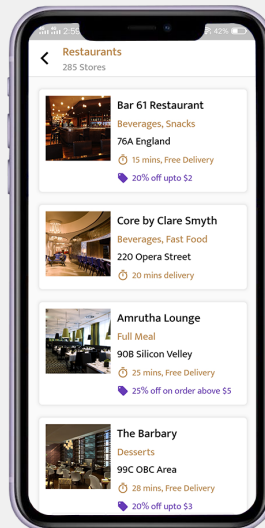
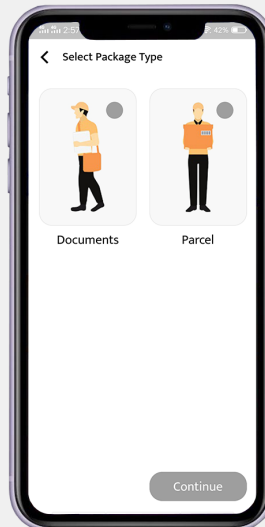
- **lib(Folder)** - Main folder that contains all the dart code

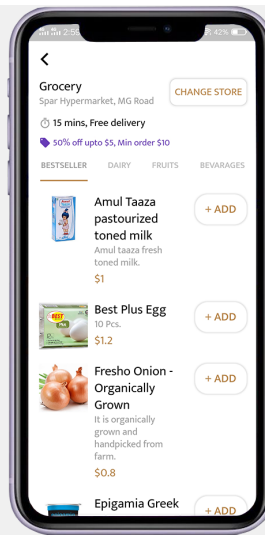
Name	Date modified	Type	Size
.idea	19-09-2020 17:18	File folder	
android	19-09-2020 17:21	File folder	
assets	19-09-2020 17:18	File folder	
fonts	19-09-2020 17:18	File folder	
ios	19-09-2020 17:18	File folder	
lib	19-09-2020 17:18	File folder	
test	19-09-2020 17:18	File folder	
.flutter-plugins	19-09-2020 13:54	FLUTTER-PLUGINS...	1 KB
.flutter-plugins-dependencies	19-09-2020 13:54	FLUTTER-PLUGINS...	2 KB
.gitignore	12-09-2020 11:28	GITIGNORE File	1 KB
.metadata	12-09-2020 11:28	METADATA File	1 KB
.packages	19-09-2020 13:54	PACKAGES File	6 KB
pubspec.lock	19-09-2020 13:54	LOCK File	9 KB
pubspec.yaml	19-09-2020 12:55	YAML File	3 KB
README.md	12-09-2020 11:28	MD File	1 KB
travel_pro.iml	12-09-2020 11:28	IML File	1 KB

- **appBehaviour(Folder)** - Contain behaviour of the app like disable ripple effect
- **constant(Folder)** - Contain Constants (fixPadding, textStyle, google map api key, etc) in this folder
- **Pages(Folder)** - Contain All App Pages in this folder except **main.dart**
  - **cart\_address(Folder)** - Contain All cart and address related file in this folder

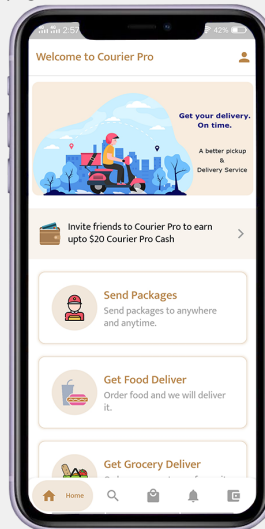


- **courier(Folder)** - Contain all courier related file in this folder

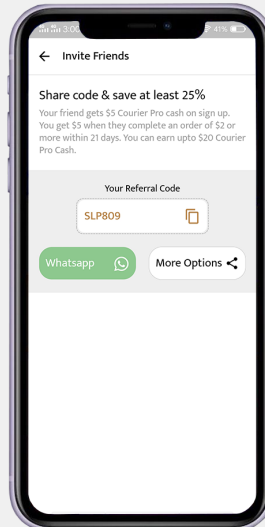





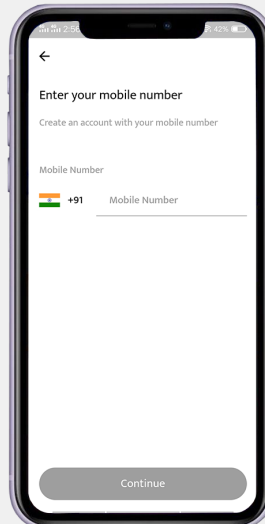
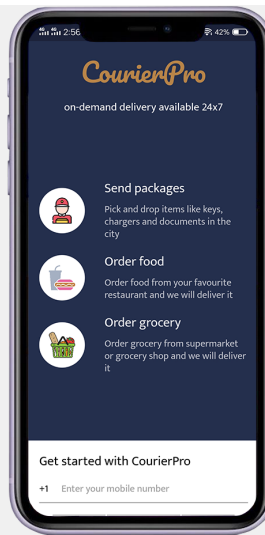
- **home(Folder)** - Contain home page in this folder



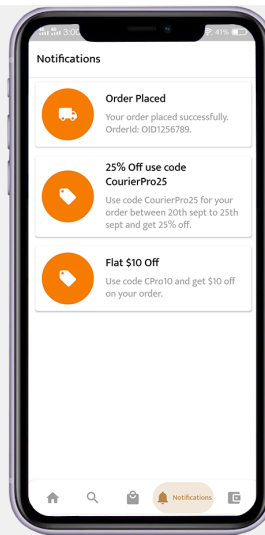
- **invite\_friend(Folder)** - Contain invite friend page in this folder



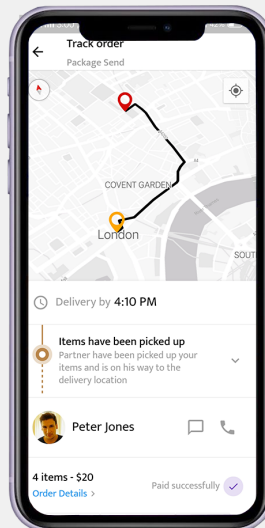
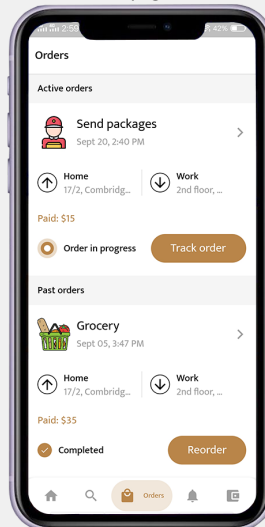
- **login\_signup(Folder)** - Contain login, otp screen and walkthrough page in this folder



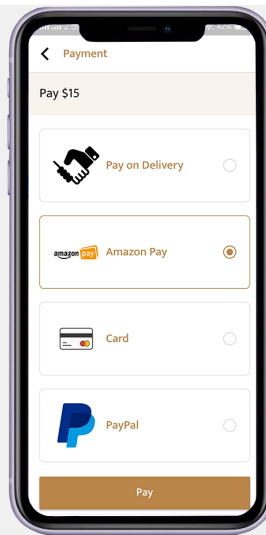
- **notifications(Folder)** - Contain notification page in this folder



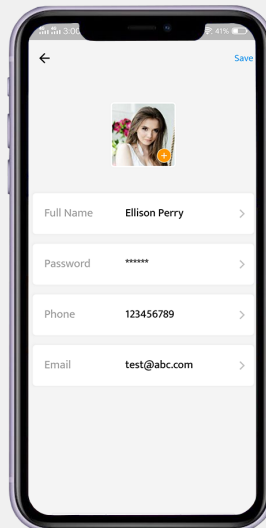
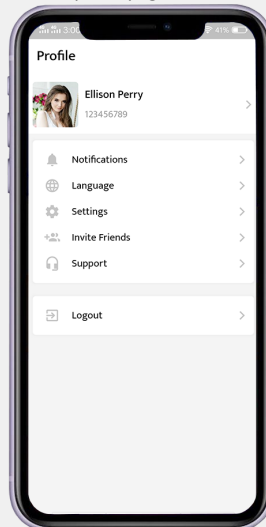
- **orders(Folder)** - Contain order and track order page in this folder



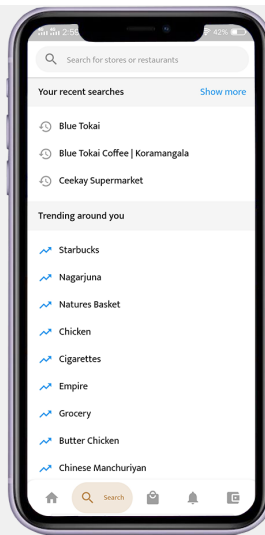
- **payment(Folder)** - Contain payment page in this folder



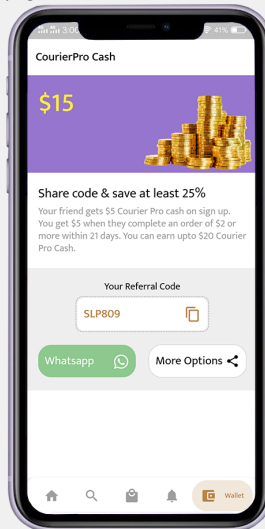
- **profile(Folder)** - Contain profile and edit profile page in this folder



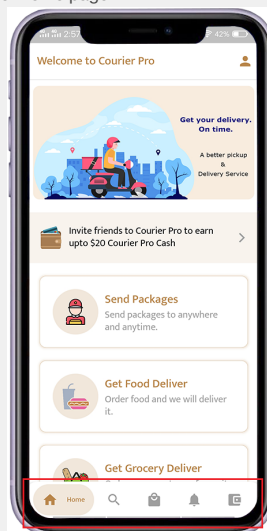
- **search(Folder)** - Contain search page in this folder



- **wallet(Folder)** - Contain wallet page in this folder




- **bottom\_bar.dart(Page)** - Contain bottom bar of home page.



- **splashScreen.dart(Page)** - Contain splash screen code.





- **main.dart** - Entry Point of Our App.
- **pubspec.yaml(File)** - Specification file (All the package and local assets (Like Images, Fonts, etc.) we use in this application is specify in this file.).
- **Packages (Dependencies)**

```
dependencies:  
  flutter:  
    sdk: flutter  
  cupertino_icons: ^0.1.3  
  bubble_bottom_bar: ^1.2.0  
  fluttertoast: ^7.0.2  
  dotted_border: ^1.0.6  
  flutter_spinkit: ^3.1.0  
  page_transition: ^1.1.6  
  google_maps_place_picker: ^0.9.5  
  flutter_polyline_points: ^0.1.0  
  font_awesome_flutter: ^8.8.1  
  dotted_line: ^2.0.1  
  intl_phone_number_input: ^0.4.6+2
```

- **Assets**

```
assets:  
  - assets/  
  - assets/icons/  
  - assets/payment_icon/  
  - assets/restaurant/  
  - assets/grocery/
```

- **Fonts**

```
fonts:  
  - family: Mukta  
    fonts:  
      - asset: fonts/mukta/Mukta-Regular.ttf  
      - asset: fonts/mukta/Mukta-Light.ttf  
        weight: 300  
      - asset: fonts/mukta/Mukta-Medium.ttf  
        weight: 500  
  - family: Pacifico  
    fonts:  
      - asset: fonts/pecifico/Pacifico-Regular.ttf
```

---

### C) About Google Map Configuration

We use [google\\_maps\\_flutter](#) package for google map.

You need Google Map Api key for Accessing Google Map.

- If you want to know how to get Google Map Api Key then please visit this link [google\\_maps\\_flutter](#).

### 1)Android

- Put that api key in 2 places in our code.
- **courier\_pro/android/app/src/main/AndroidManifest.xml**

line number 42. (Please refer below image)

```
    <!-- This is used by the Flutter tool to generate GeneratedPluginRegistrant.java -->
    <meta-data
        android:name="flutterEmbedding"
        android:value="2" />
    <meta-data android:name="com.google.android.geo.API_KEY"
        android:value="YOUR GOOGLE MAP API KEY HERE"/>
</application>
```

- **courier\_pro/lib/constant/key.dart** line number 1. (Please refer below image)

```
String googleMapKey = "YOUR GOOGLE MAP API KEY HERE";
```

### 2) iOS

- Put that api key in 1 places in our code.
- **courier\_pro/ios/Runner/AppDelegate.swift**

line number 11. (Please refer below image)

```
10     ) -> Bool {
11         GMSServices.provideAPIKey("YOUR GOOGLE MAP API KEY HERE")
12         GeneratedPluginRegistrant.register(with: self)
13         return super.application(application, didFinishLaunchingWithOptions: launchOptions)
14     }
```

- **courier\_pro/lib/constant/key.dart** line number 1. (Please refer below image)

```
String googleMapKey = "YOUR GOOGLE MAP API KEY HERE";
```

---

## D) Still Have a Question?

Please mail us on [rendercodetechnology@gmail.com](mailto:rendercodetechnology@gmail.com)

---

## E) Contact US

If you have any kind of problem with this code then please mail us on [rendercodetechnology@gmail.com](mailto:rendercodetechnology@gmail.com)

If you have any project in flutter then please contact us. We are experiance flutter developer team and build high quality apps for android and ios.

---

Once again, thank you so much for purchasing this item. As I said at the beginning, I'd be glad to help you if you have any questions relating to this item. No guarantees, but I'll do my best to assist. If you have a more general question relating to the application on Codecanyon, you might consider visiting the forums and asking your question in the "Item Discussion" section.

---

Feel Free To Contact Us [rendercodetechnology@gmail.com](mailto:rendercodetechnology@gmail.com)