

# AlbumShelf - EP3 - OO - 2017/2

Alexandre Miguel Rodrigues Nunes Pereira - 16/0000840

Larissa Siqueira Sales - 16/0130883

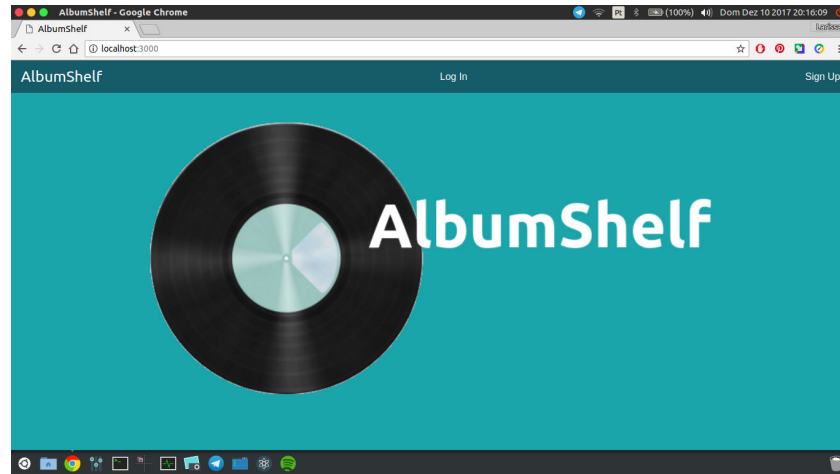
## Goals

The application was developed with the purpose of making easy the track of music albums that a user listens. There are many websites and mobile apps that keep track of movies, tv shows and books that ones watches/reads, but none similar for music albums. AlbumShelf is good, simple, intuitive and direct.

A cool feature of this website is that the user can register books too and relate them with the albums. But why relate them? Some people like to read a book listening to some music, or when are reading have a thought that the book match with some lyrics of a music, or with a whole album. In this application, is possible to register a album and relate books to it.

## Functionalities

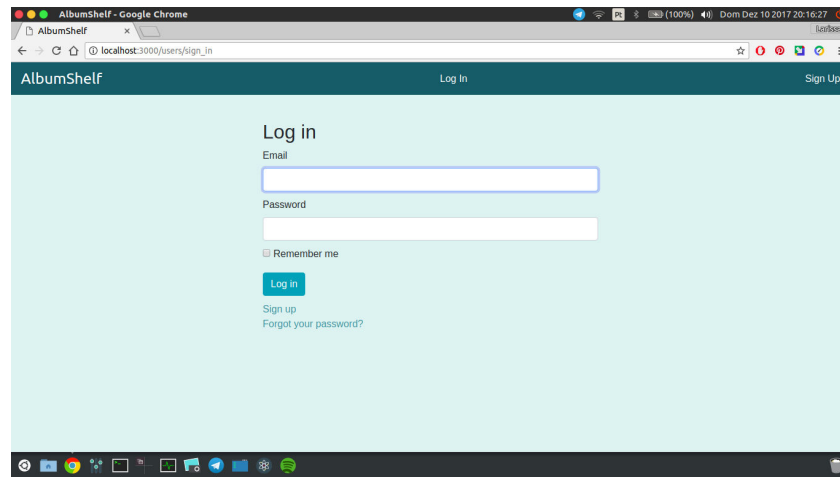
In the home page, the user sees two options: Log in and Sign Up.



- In Sign Up, the user has the following fields:

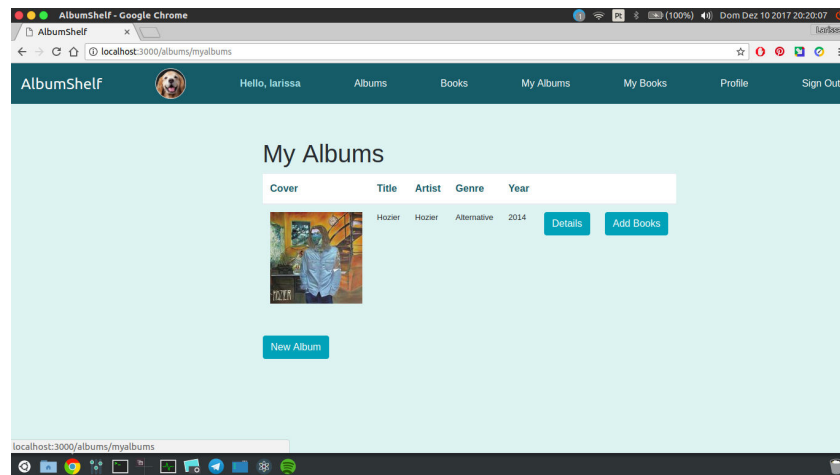
A screenshot of the AlbumShelf sign-up page. The browser's address bar shows 'localhost:3000/users/sign\_up'. The page has a light teal background. At the top, there is a dark teal navigation bar with 'AlbumShelf' on the left, 'Log In' in the center, and 'Sign Up' on the right. The main content area is titled 'Sign up'. Below the title, there is an 'Avatar' section with a 'Choose File' button and the text 'No file chosen'. Below this are several input fields: 'First name', 'Last name', 'User name', 'Email', 'Password (6 characters minimum)', and 'Password confirmation'.

- In Log In, the user has the following fields:

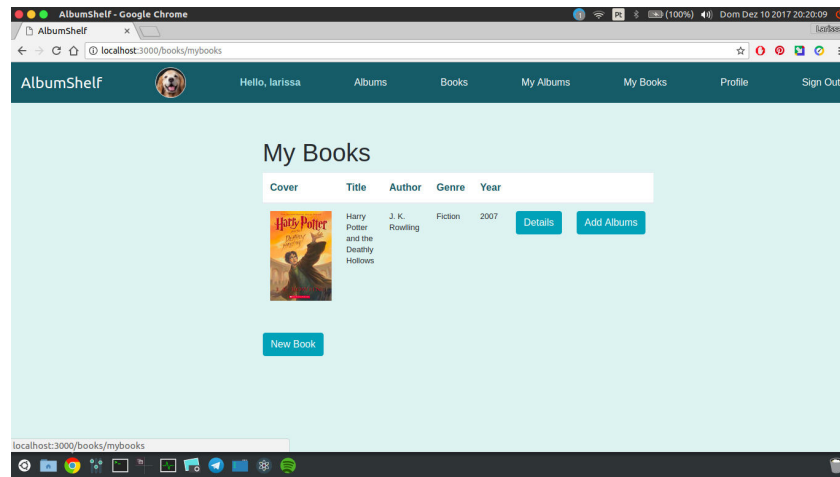


After logged, the user can go to:

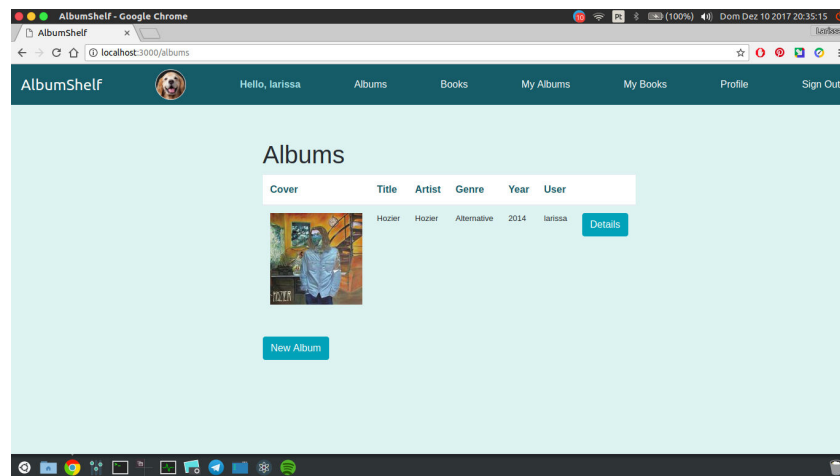
- My Albums - Where the user can add "New Album", see "Details" and "Add books" related to them.



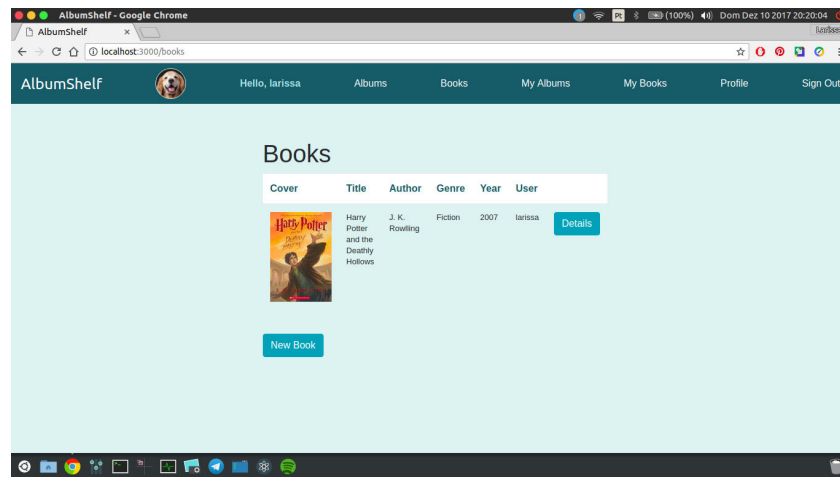
- My Books - Where the user can add "New Book", see "Details" and "Add albums" related to them.



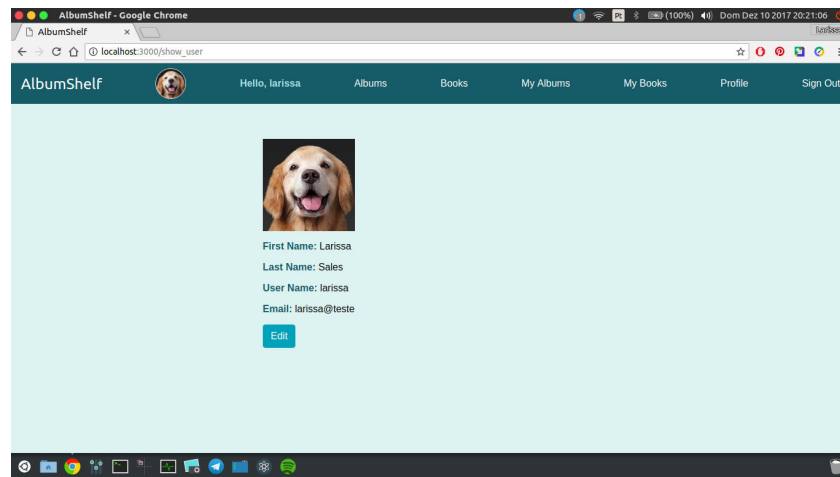
- Albums - Where the user can see all albums registered (including from others users) and "Details" about a specific one



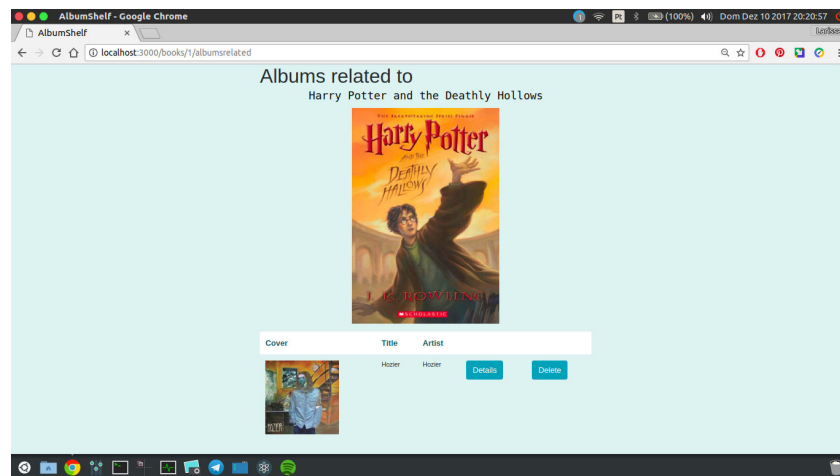
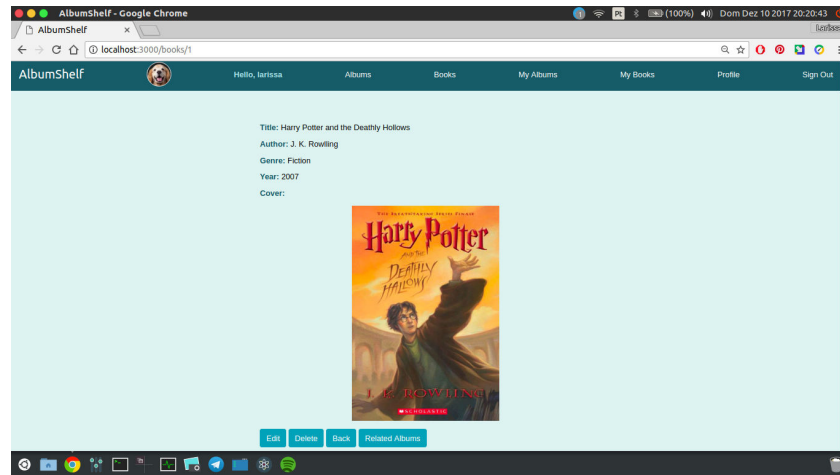
- Books - Where the user can see all books registered (including from others users) and "Details" about a specific one



- Profile - Where there is the options to "Edit" the profile and "Cancel my account" (inside edit)



When the user clicks in "Details", whether in "My Albums" or "My Books", there is the option to "Edit", "Delete" and see "Related Books/Albums".



When the user no longer wants to navigate in the website, there is the option to Sign Out. It will be redirected to the homepage.

