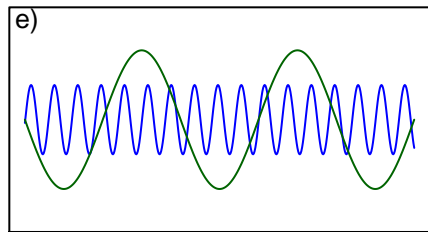
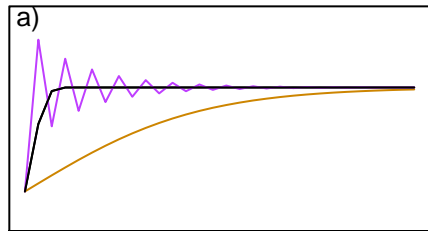


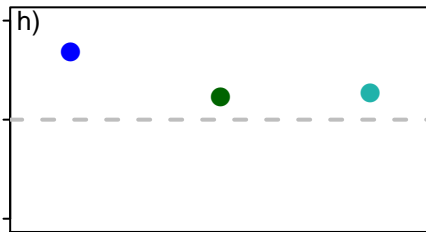
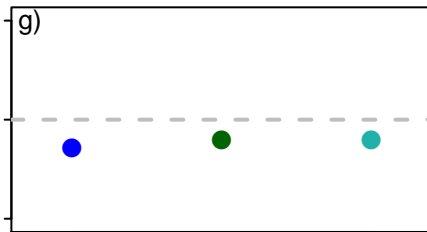
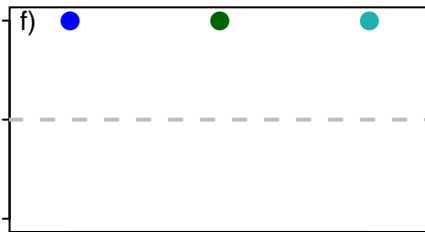
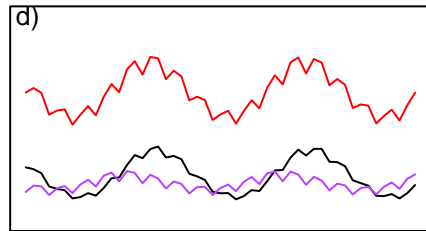
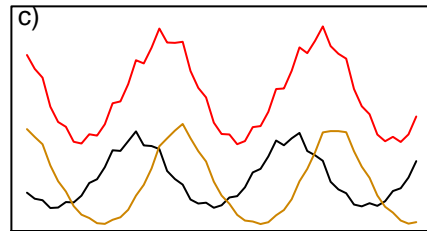
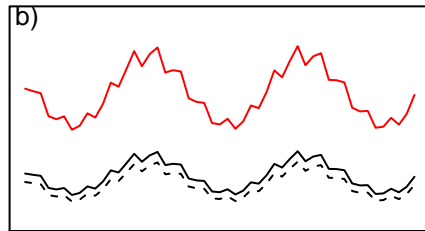
# Growth Functions



Driver

Abundance

Variance Ratio



Short  
Timescale

Long  
Timescale

Classic

Short  
Timescale

Long  
Timescale

Classic

Short  
Timescale

Long  
Timescale

Classic

Short-term Driver

Long-term Driver

Species 1 ( $r = 1.00$ )

Species 2 ( $r = 0.15$ )

Species 3 ( $r = 1.8$ )

Total Biomass