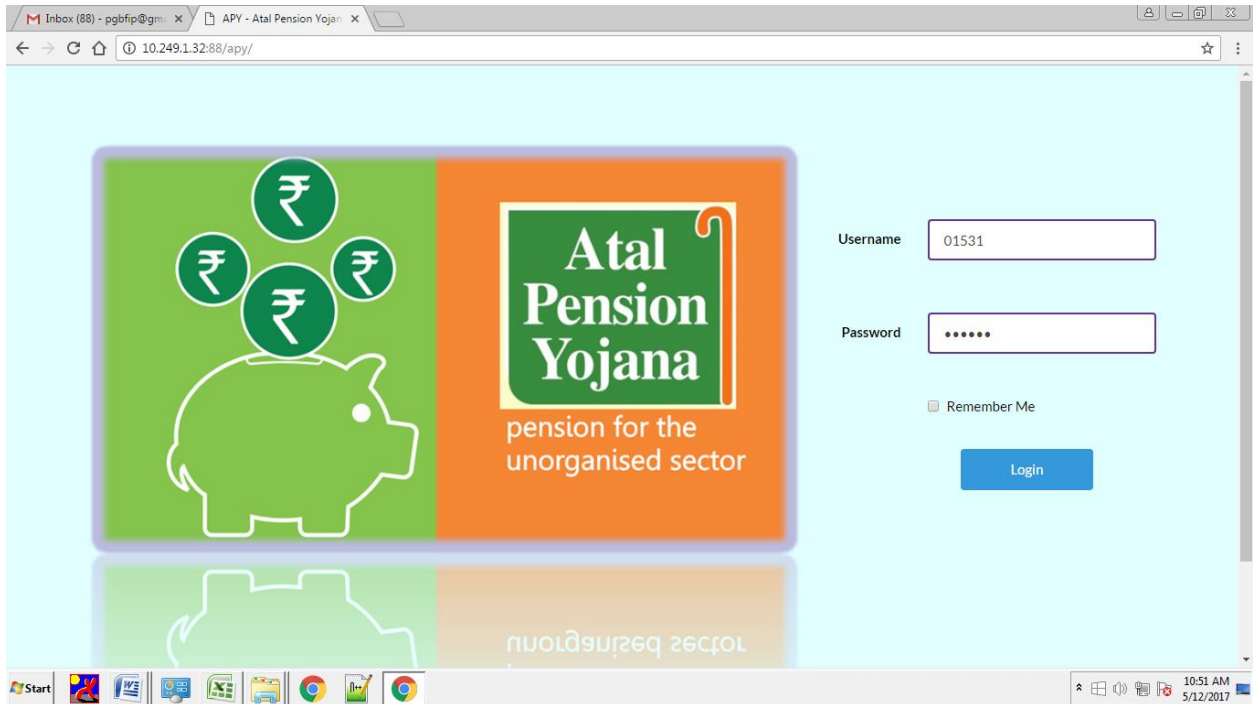


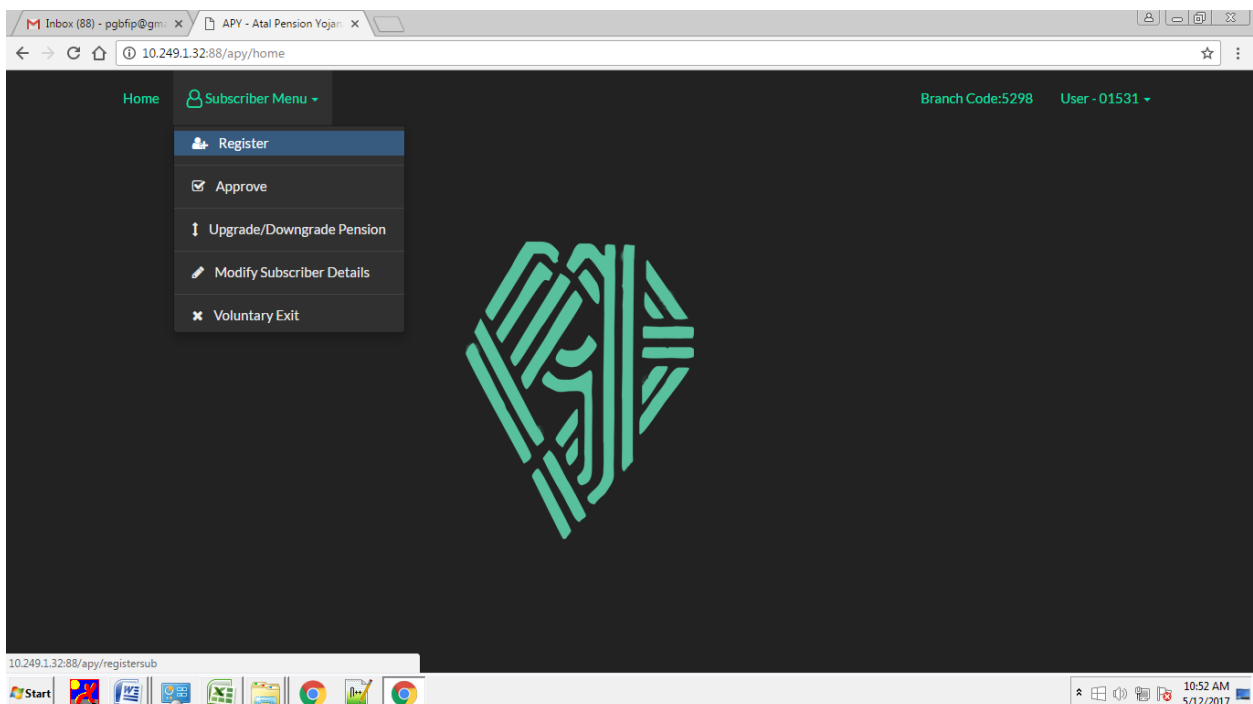
APY Suite stepwise procedure:

Step 1: User login page

Enter Username = 'Crown login' & Password = 'pgb123'



Step 2: Click on the Subscriber Menu -> Register



Step 3: Enter the branch code and SB account number -> Get CBS Details.

CBS A/c Number : 5187 13739 **Get CBS Details**

CBS Details

Customer Id : 3249823

Title : shri

Subscriber Name : PRABHU V

Father's Name : N VASUDEVAN

Date Of Birth : 19910624 Age : 25

Gender : M Marital Status : Single

Spouse Name : NA

Address : 27,B1, POLLACHI ROAD P.VADUGAPALAYAM T

District/Town/City : COIMBATORE PinCode : 641664

State/UT : TamilNadu Country : India

Mobile No : 9597919731

Manual Entry

Social Security Schemes : Select

Income Tax Payer : Select

Nominee Name :

Nominee DOB :

Nominee Relation :

Nominee Age :

Guardian Name :

Pension Details

Pension Amount : Select

Frequency : Select

Contribution :

Step 4: Provide the mandatory details-> pension amount->frequency-> Register

CBS A/c Number : 5187 13739 **Get CBS Details**

CBS Details

Customer Id : 3249823

Title : shri

Subscriber Name : PRABHU V

Father's Name : N VASUDEVAN

Date Of Birth : 19910624 Age : 25

Gender : M Marital Status : Single

Spouse Name : NA

Address : 27,B1, POLLACHI ROAD P.VADUGAPALAYAM T

District/Town/City : COIMBATORE PinCode : 641664

State/UT : TamilNadu Country : India

Mobile No : 9597919731

Manual Entry

Social Security Schemes : No

Income Tax Payer : Yes

Nominee Name : xyz

Nominee DOB : 1999-05-06

Nominee Relation : ABC

Nominee Age : 18

Guardian Name : PQR

Pension Details

Pension Amount : 1000

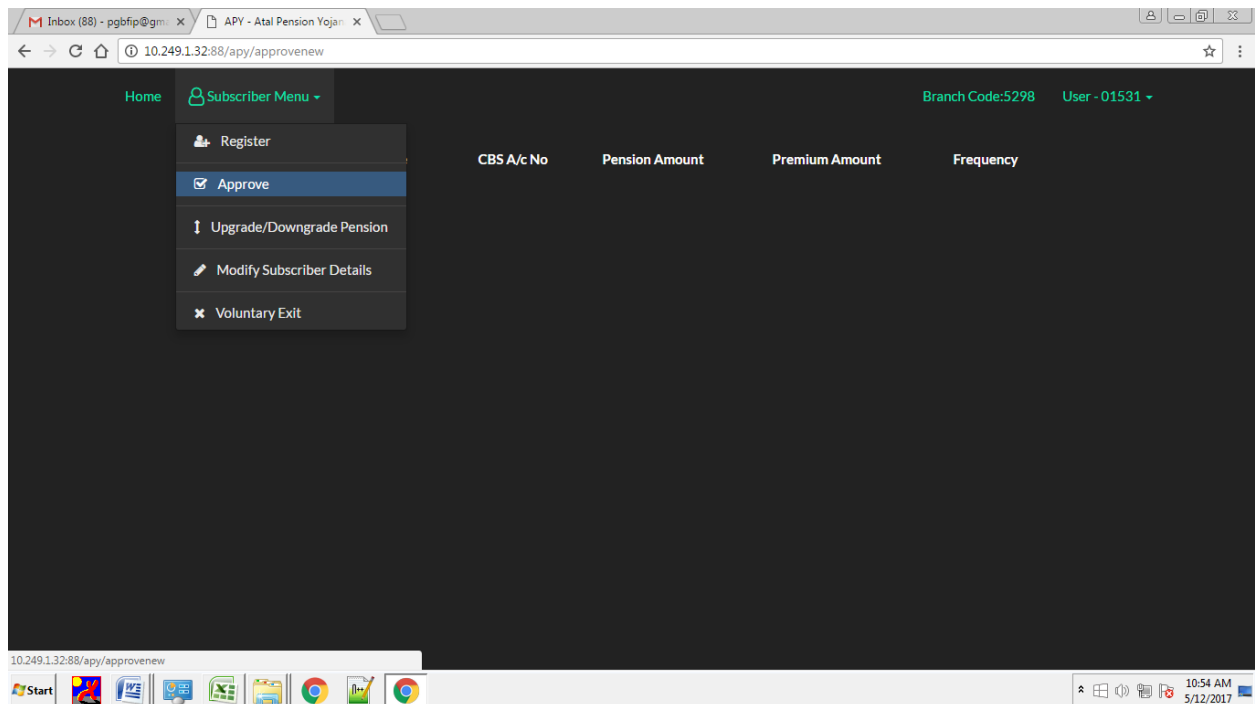
Frequency : Monthly

Contribution : 76

Reset Button **Register Subscriber**

Step 5: Approval

Note: Username user for data entry & approval should not be same.



Step 6:

Login → Subscriber Menu → Approval → Select → Approve or Reject

