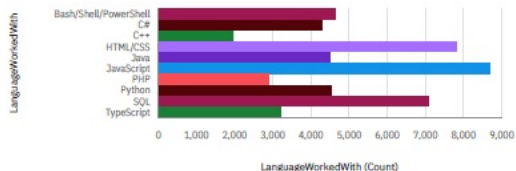


Current Technology Usage

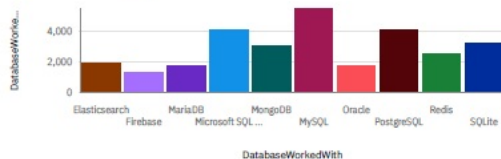
Top Ten Language worked with

LanguageWorkedWith



Top 10 Database Worked with

DatabaseWorkedWith



Word Cloud Chart of Platform WorkedWith

PlatformWorkedW...




PlatformWorkedWith



Top 10 WebFrameWorkedWith

WebFrameWorked...

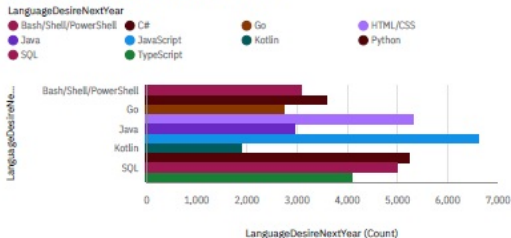


WebFrameWorkedWith

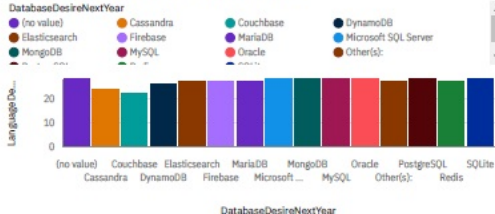


Future Technology Trend


Bar Chart of Top 10 LanguageDesireNextYear



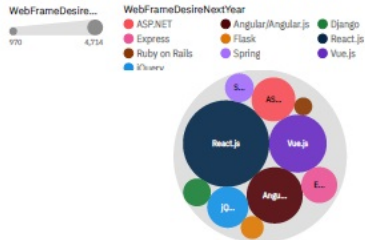
Column chart of Top 10 DataBaseDesireNextYear



Tree map of PlatformDesireNextYear



Hierarchy Bubble of Top 10 WebFrameDesireNextYear

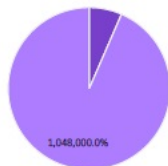


Demographics

Respondent by Gender

Gender

Woman Man



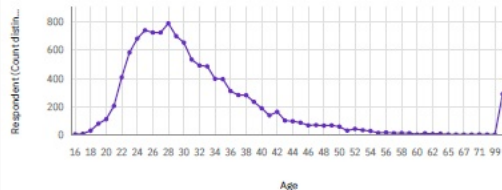
Respondent for Country regions

Respondent

16 17 19 24 49 50 53 57 62 67 68 86
87 92 109 111 114 117 118 119 140 144 163 174
176 188 201 211 213 217 219 224 241 246 254 259
268 279 304 305 310 316 320 322 351 373 374 382



Line Chart Respondent by Age



Respondent Count by Gender, classified by Formal Education Level

EdLevel

(no value) Associate degree
Bachelor's degree (BA, BS, B.Eng...) I never completed any formal edu...
Master's degree (MA, MS, M.Eng...) Other doctoral degree (Ph.D, Ed.D...)

