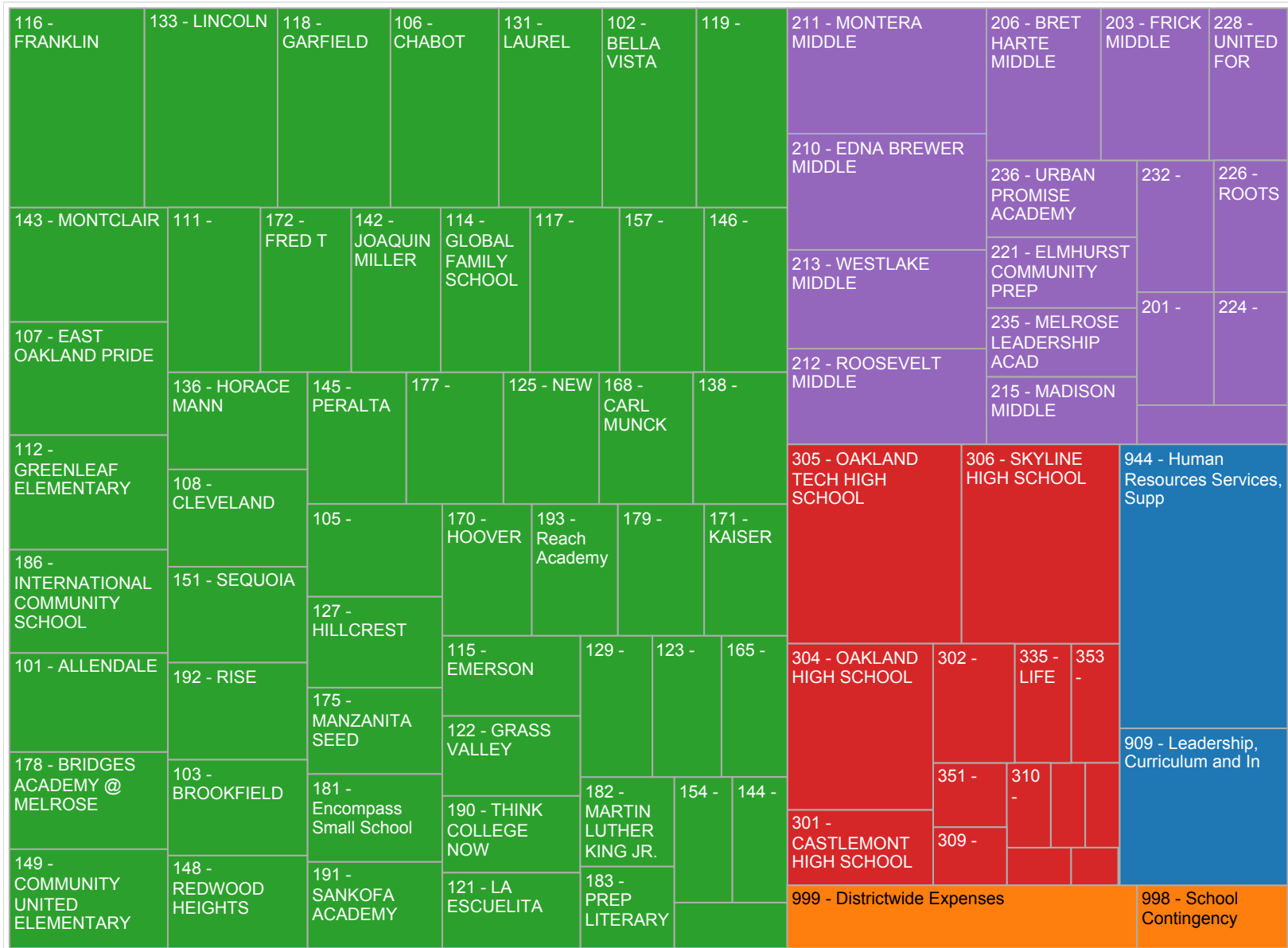
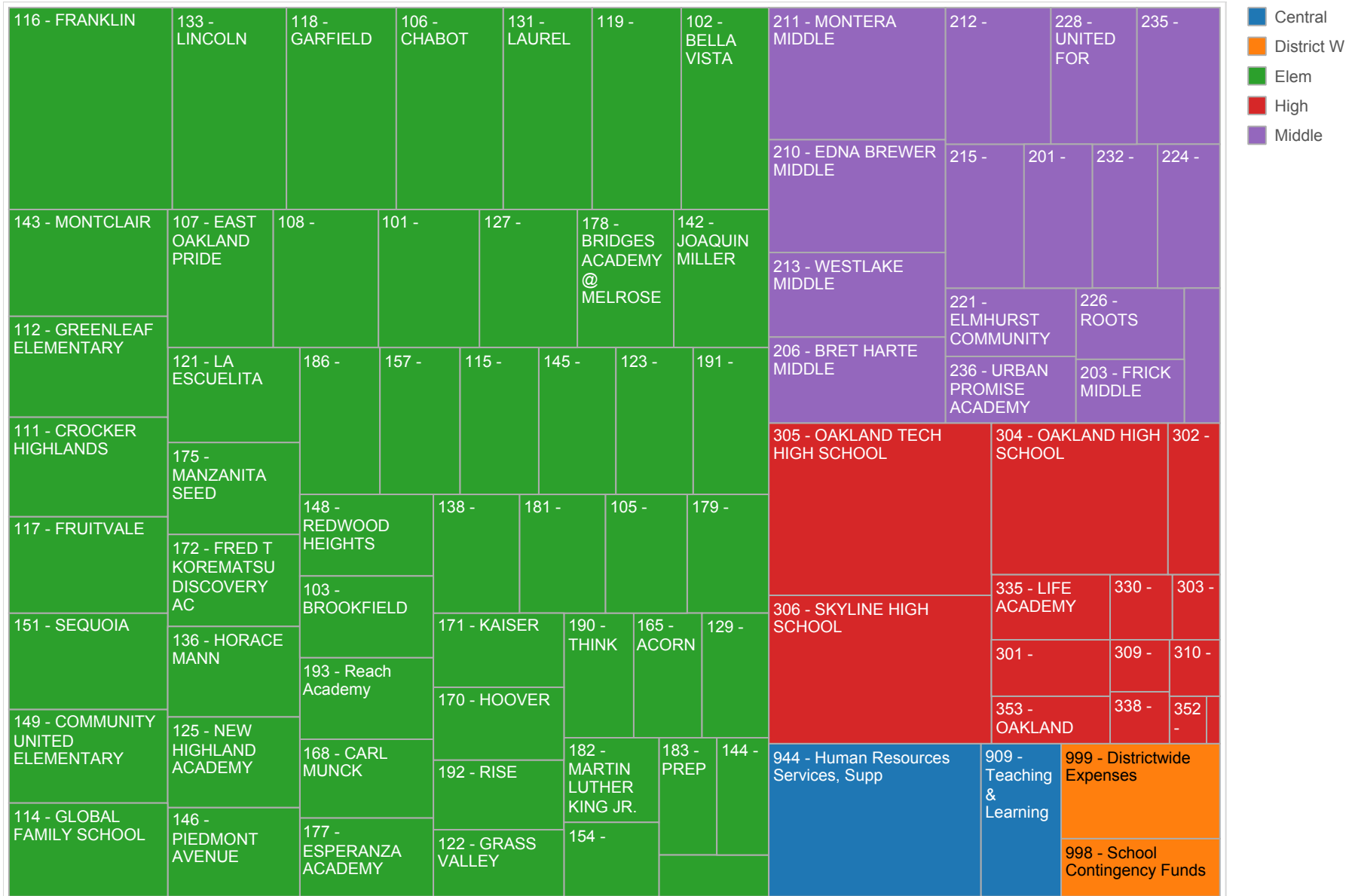


## Expenditures, by school 2012-2013

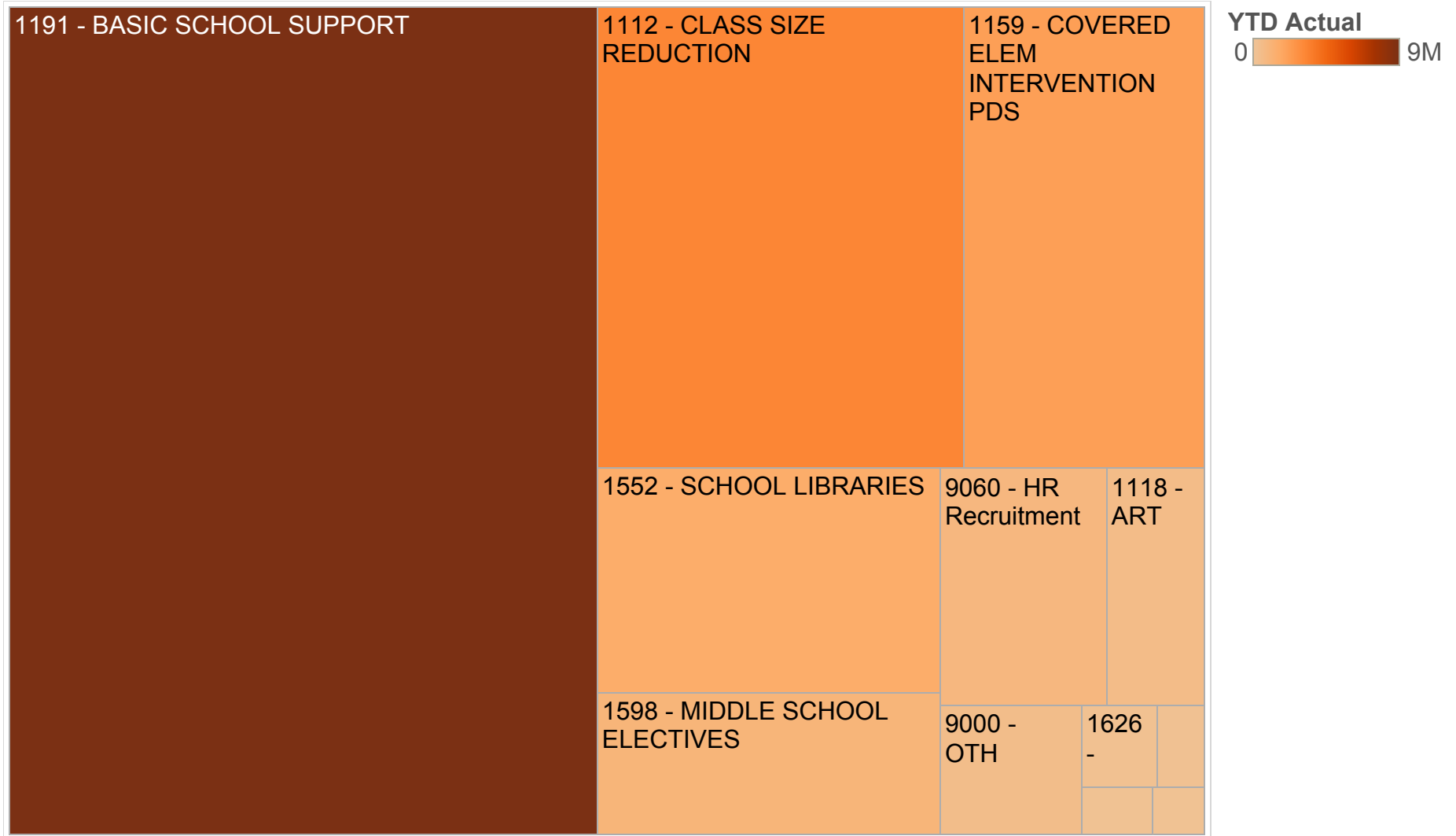


- Central
- District W
- Elem
- High
- Middle

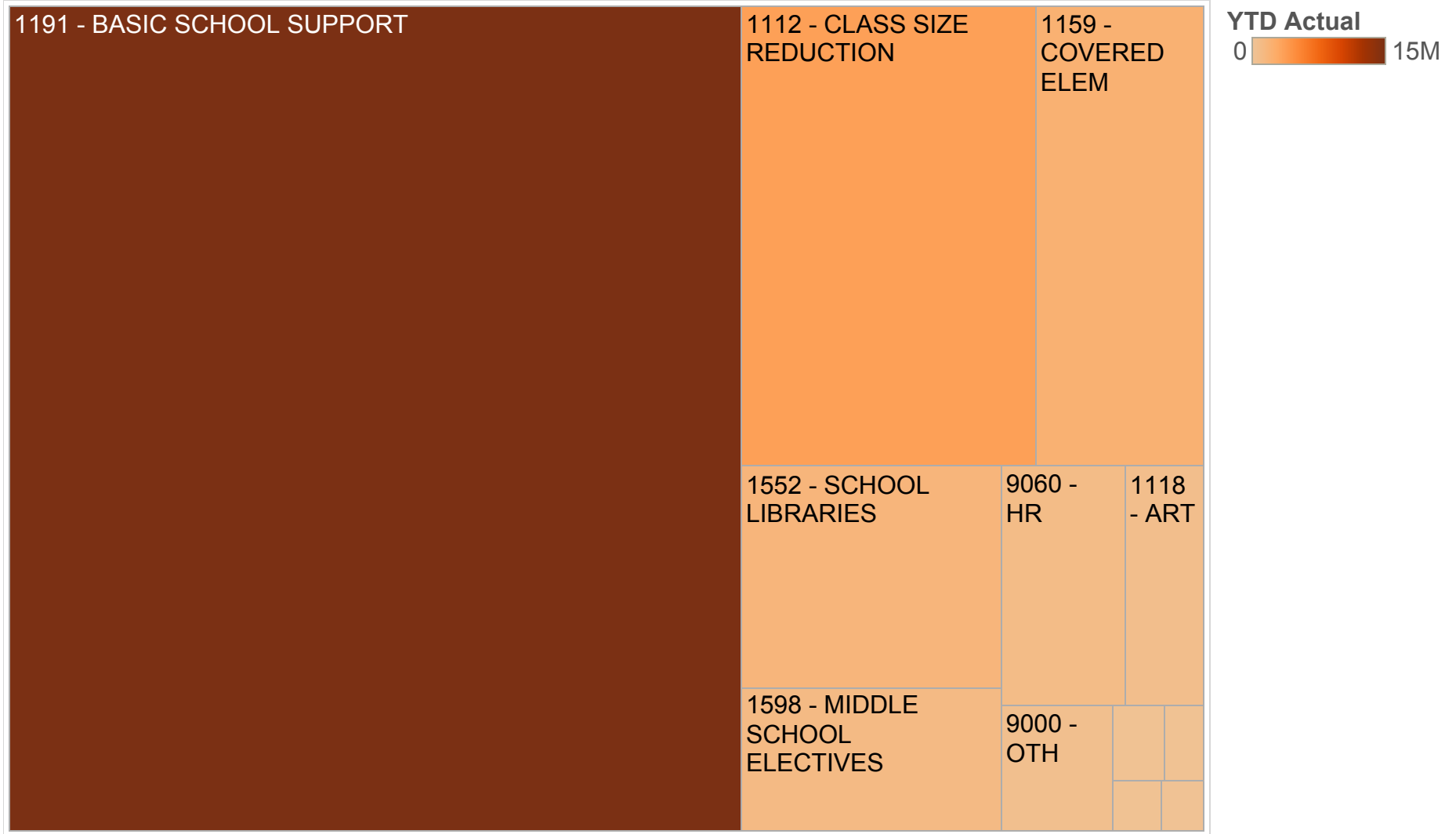
## Expenditures, by school 2012-2013



# Expenditures, by type 2012-2013



## Expenditures, by type 2013-2014



## Year totals

	2012-2013	2013-2014
<b>Expenditure</b>	18,915,308	24,636,934
<b>Revenue</b>	20,738,813	20,655,839

## Year totals, school type

	2012-2013	2013-2014
<b>Elem</b>	11,522,580	15,458,590
<b>Middle</b>	3,433,834	4,283,029
<b>High</b>	2,294,389	3,319,112
<b>Central</b>	1,167,020	1,021,158
<b>District W</b>	497,484	555,044

## Top 10, 2012-2013

<b>1</b>	305 - OAKLAND TECH HIGH SCHOOL	545,235
<b>2</b>	306 - SKYLINE HIGH SCHOOL	493,548
<b>3</b>	116 - FRANKLIN	424,655
<b>4</b>	133 - LINCOLN	414,144
<b>5</b>	211 - MONTERA MIDDLE	392,688
<b>6</b>	304 - OAKLAND HIGH SCHOOL	377,237
<b>7</b>	210 - EDNA BREWER MIDDLE	359,829
<b>8</b>	118 - GARFIELD	356,740
<b>9</b>	106 - CHABOT	339,882
<b>10</b>	131 - LAUREL	320,236

## Bottom 10, 2012-2013

<b>75</b>	353 - OAKLAND INTERNATIONAL HIGH S..	89,218
<b>76</b>	166 - HOWARD	82,828
<b>77</b>	351 - McClymonds	74,289
<b>78</b>	309 - BUNCHE ACADEMY	66,967
<b>79</b>	310 - DEWEY HIGH SCHOOL	60,711
<b>80</b>	352 - RUDSDALE CONTINUATION	46,787
<b>81</b>	338 - MetWest	44,800
<b>82</b>	333 - Community Day School	37,028
<b>83</b>	330 - INDEPENDENT STUDY 9-12	27,155
<b>84</b>	346 - BUSINESS INFORMATION TECH HI	538