

Code Enforcement

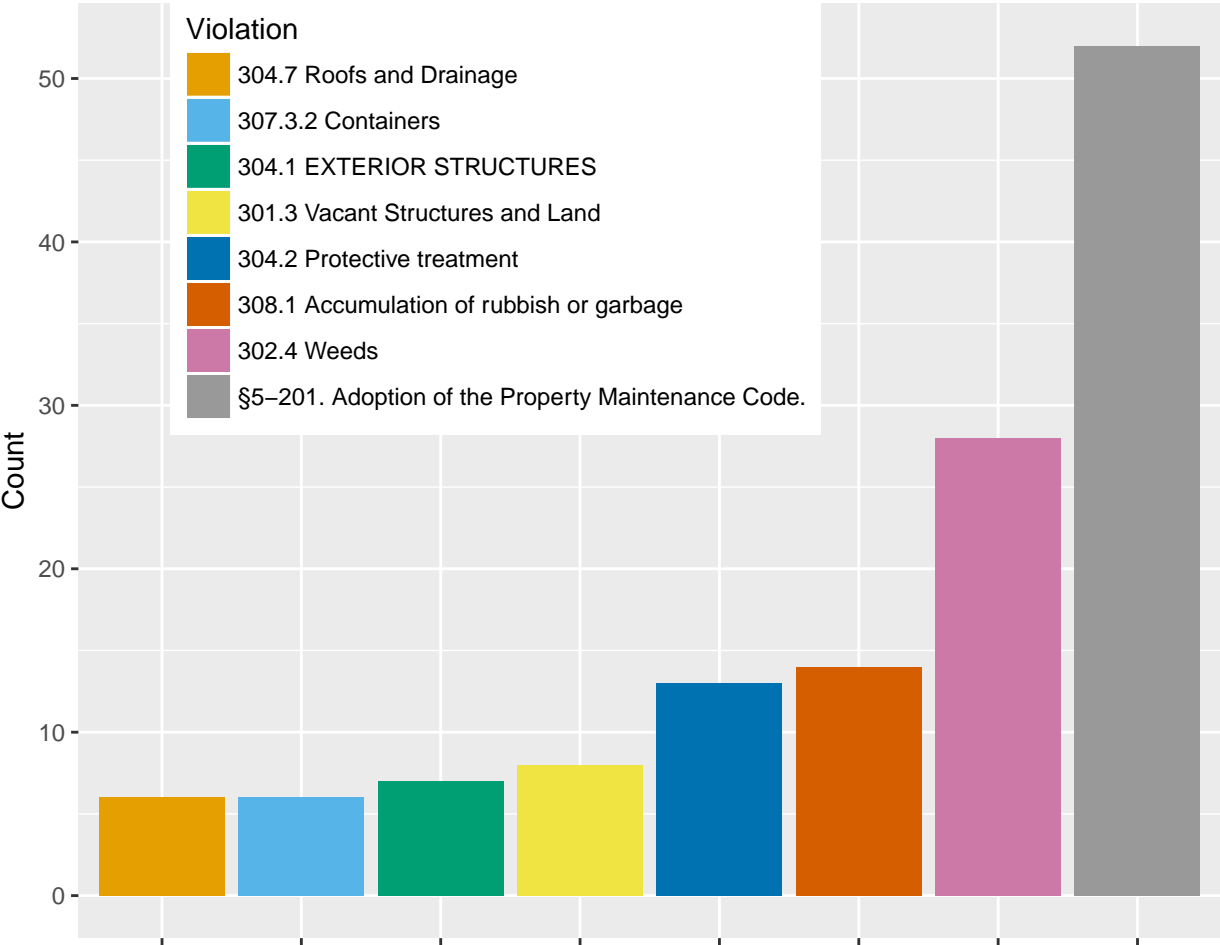
TownC Aug 2016 Report

This Month's Activity

This month, Enforcement Officers

- Opened 70 new cases
- 44 of which are still open and
- 13 are closed, with the remaining cases handled informally.
- 15 cases were marked as resolved in the past month.

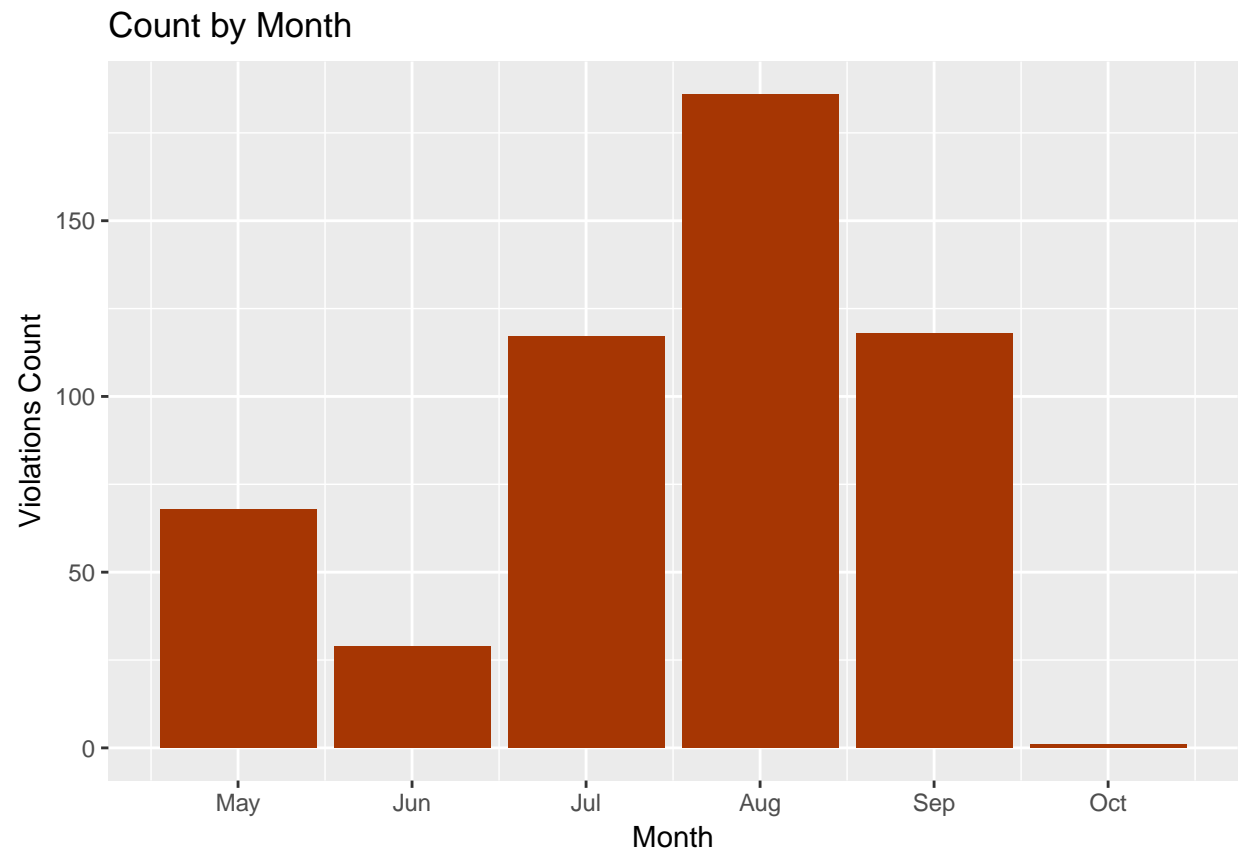
Top Violations This Month



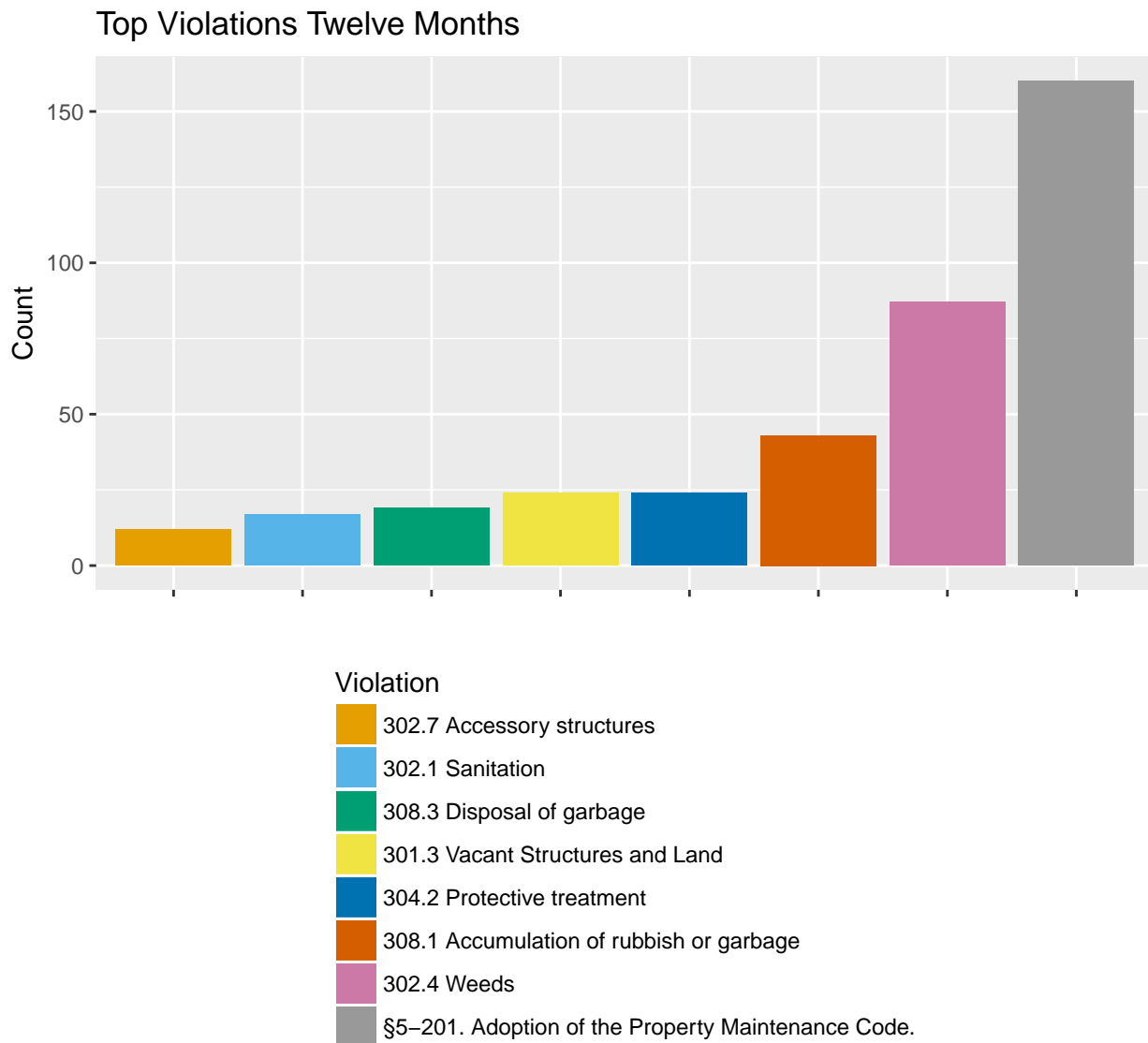
Past Twelve Months

This year, Enforcement Officers handled

- 213 unique cases
- 352 of which are still open,
- 132 are closed, with the remaining cases handled informally.



Top Violations This Year

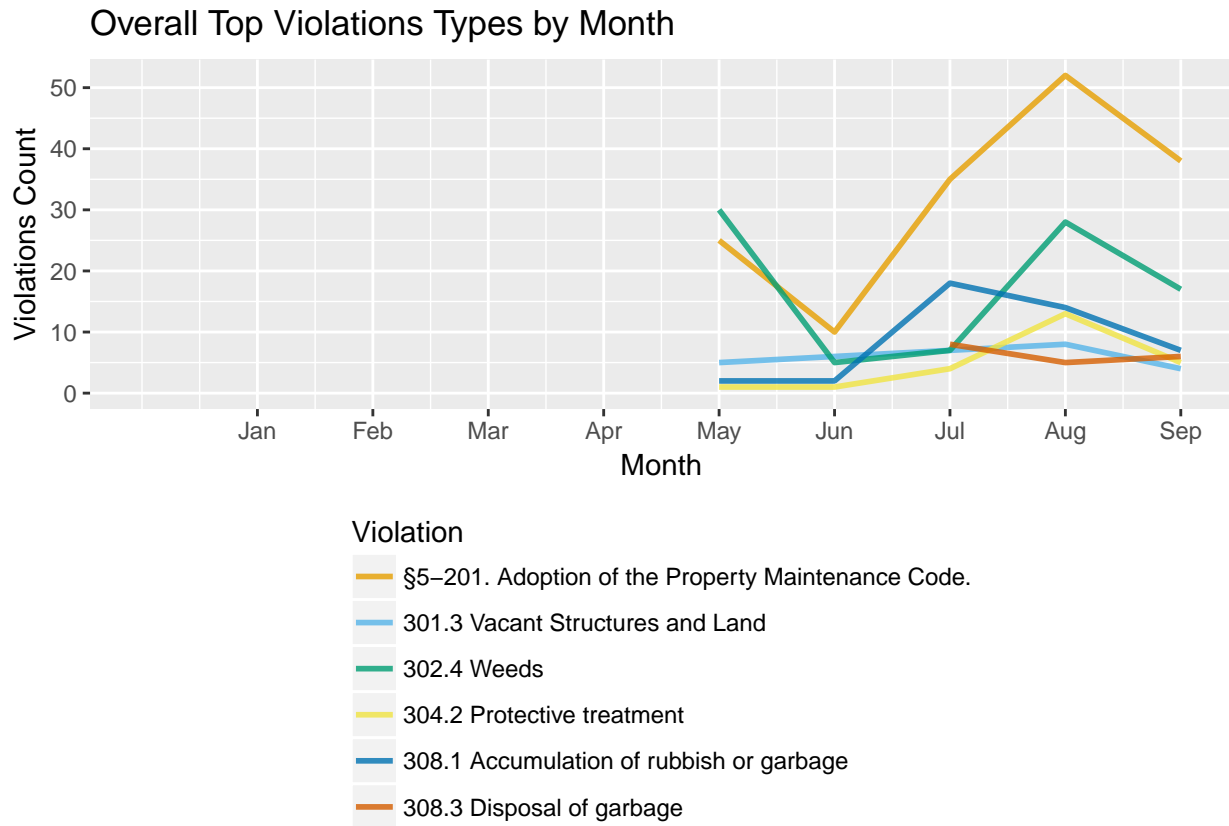


All Violations This Year

Violation	Count	Open	Closed
§5-201. Adoption of the Property Maintenance Code.	160	114	46
302.4 Weeds	87	59	28
308.1 Accumulation of rubbish or garbage	43	34	9
301.3 Vacant Structures and Land	24	23	1
304.2 Protective treatment	24	17	7
308.3 Disposal of garbage	19	16	3
302.1 Sanitation	17	12	5
302.7 Accessory structures	12	9	3
307.3.2 Containers	11	8	3
304.1 EXTERIOR STRUCTURES	9	5	4
308.2 Disposal of rubbish	9	4	5

Violation	Count	Open	Closed
§ 4-202 OCCUPANCY	8	4	4
304.7 Roofs and Drainage	8	8	0
302.8 Motor vehicles	6	3	3
§ 305.3 INTERIOR SURFACES	4	3	1
§5-304 1.11.3 Unsafe Conditions	4	4	0
308.3.1 Garbage facilities	4	4	0
21-404 OBSTRUCTIONS AND ENCROACHMENTS ON SIDEWALKS RESTRICTED	3	3	0
302.3 Sidewalks and driveways	3	3	0
304.10 Stairways, Decks, Porches and Balconies	3	2	1
307.1 Handrails/Guardrails	3	2	1
605.1 Electrical Equipment Installation	3	2	1
§ 10-602. I. VECTOR CONTROL, STANDING WATER	2	1	1
§21-302. Duty of Property Owners to Repair Sidewalks.	2	2	0
§6-301. Disorderly Conduct Prohibited.	2	1	1
301.2 Responsibility	2	2	0
§4-301. Construction, Etc.; Permit Required	1	1	0
§4-302. Location and Height Limitations	1	1	0
302.5 Rodent harborage	1	0	1
302.9 Defacement of property	1	0	1
304.12 Handrails and Guards	1	1	0
304.16 Basement Hatchways Functioning	1	1	0
304.9 Overhang Extensions.	1	0	1
308.1 Handrails and Guardrails general	1	1	0
309.1 Infestation	1	0	1
504.1 Plumbing System Fixtures	1	1	0
506.2 Plumbing Maintenance	1	1	0
605.2 Receptacles	1	0	1

This graphic shows the top violations, and how they fluctuate over the course of the year.



This Year's Properties With 10+ Violations

This table lists the PropertyIDs for those with more than 10 violations, and date the violation was resolved, where available.

PropertyID	Count	FirstDate	DateResolved
19149	18	2016-06-06	NA
18582	15	2016-05-09	NA
18966	13	2016-08-17	NA
18456	12	2016-07-08	NA
18814	12	2016-07-11	NA
18445	11	2016-07-28	NA
19332	11	2016-05-16	NA