



HC HR Analysis Dashboard

27-09-2025



22



12

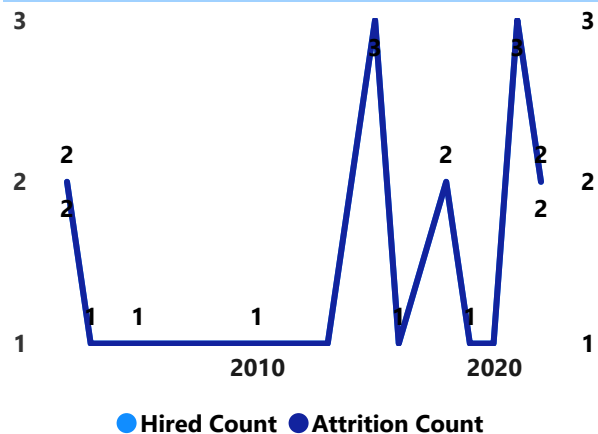
55%



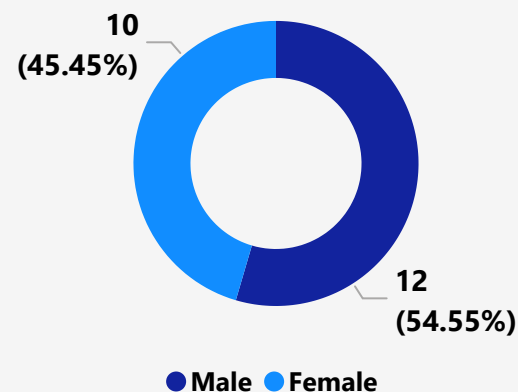
45%

10

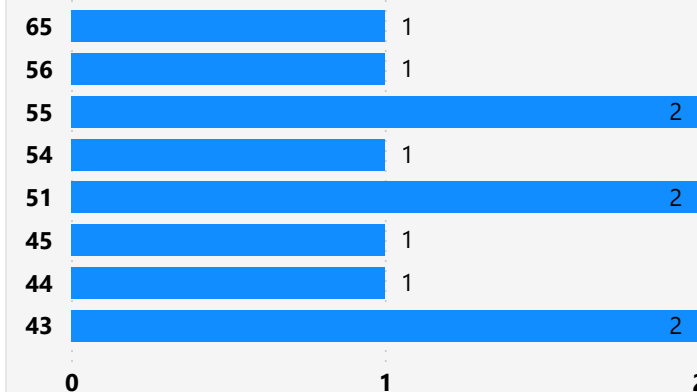
Employee Headcount Volume Trend




Employee Head Count Volume Trend



Employee Head Count by age group



Employee Head Count by country

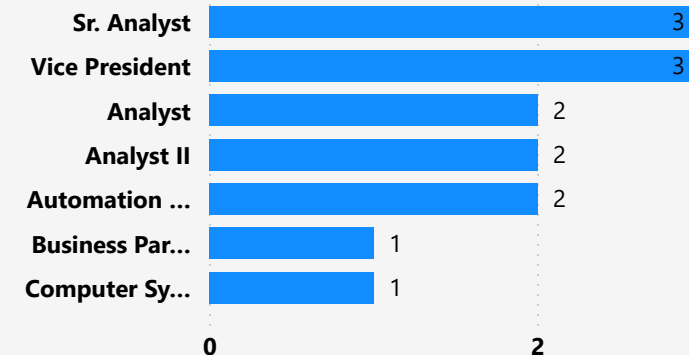


Employee Head Count by country

Manufacturing

22

Employee Head Count by age group



Date

Hire Date

01-01-2000

12-11-2022

Business...

☐ Corporate

☒ Manufact..

☐ Research ...

☐ Specialty ...

Country

☒ Brazil

☐ China

☐ United St...

Full Name

All

Export
Data