


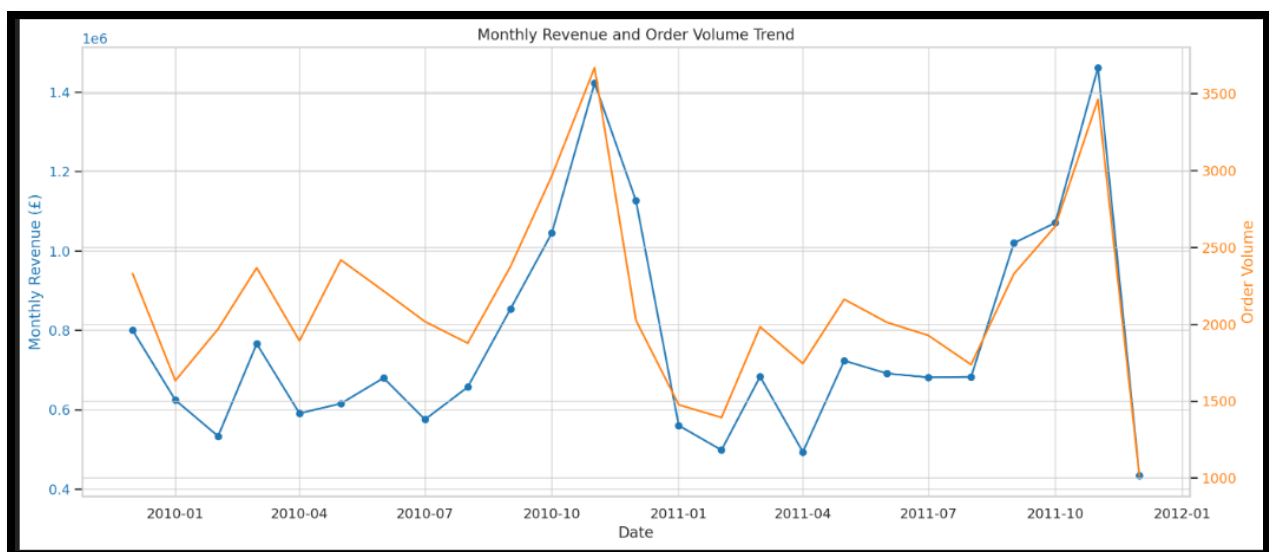
# RESULTS

Year	Month	Monthly Revenue (£)	Order Volume	Year-Month	
2009	12	799,847.11	2,330	2009-12	
2010	1	624,032.89	1,633	2010-01	
2010	2	533,091.43	1,969	2010-02	
2010	3	765,848.76	2,367	2010-03	
2010	4	590,580.43	1,892	2010-04	
2010	5	615,322.83	2,418	2010-05	
2010	6	679,786.61	2,216	2010-06	
2010	7	575,236.36	2,017	2010-07	
2010	8	656,776.34	1,877	2010-08	

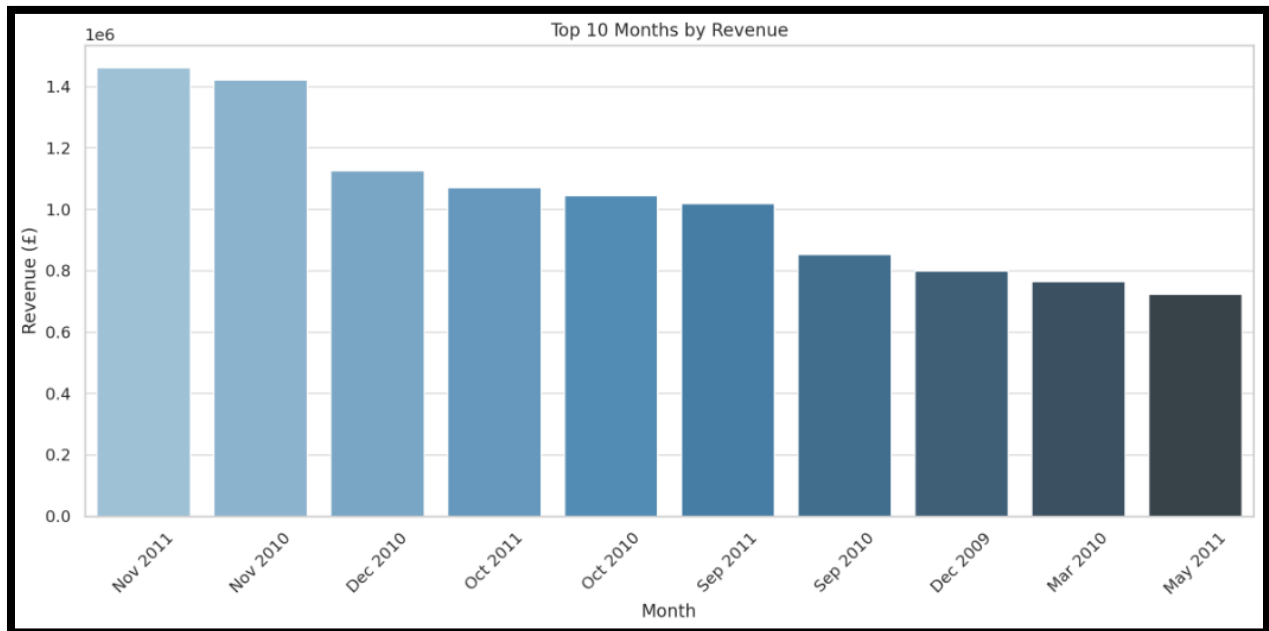
2010	8	656,776.34	1,877	2010-08	
2010	9	853,650.43	2,375	2010-09	
2010	10	1,045,168.35	2,965	2010-10	
2010	11	1,422,654.64	3,669	2010-11	
2010	12	1,126,445.47	2,025	2010-12	
2011	1	560,000.26	1,476	2011-01	
2011	2	498,062.65	1,393	2011-02	
2011	3	683,267.08	1,983	2011-03	
2011	4	493,207.12	1,744	2011-04	
2011	5	723,333.51	2,162	2011-05	

2011	1	560,000.26	1,476	2011-01
2011	2	498,062.65	1,393	2011-02
2011	3	683,267.08	1,983	2011-03
2011	4	493,207.12	1,744	2011-04
2011	5	723,333.51	2,162	2011-05
2011	6	691,123.12	2,012	2011-06
2011	7	681,300.11	1,927	2011-07

## Monthly Revenue and Order Volume Trend



## Top 10 months by Revenue



## Top 10 months by Order Volume

