

Credit Card Transaction Report

week_start_date

All

Silver

Blue

Gold

Platinum

Revenue

57M

Total Interest

8M

Count

667K

Amount

46M

F

M

Q4

Q3

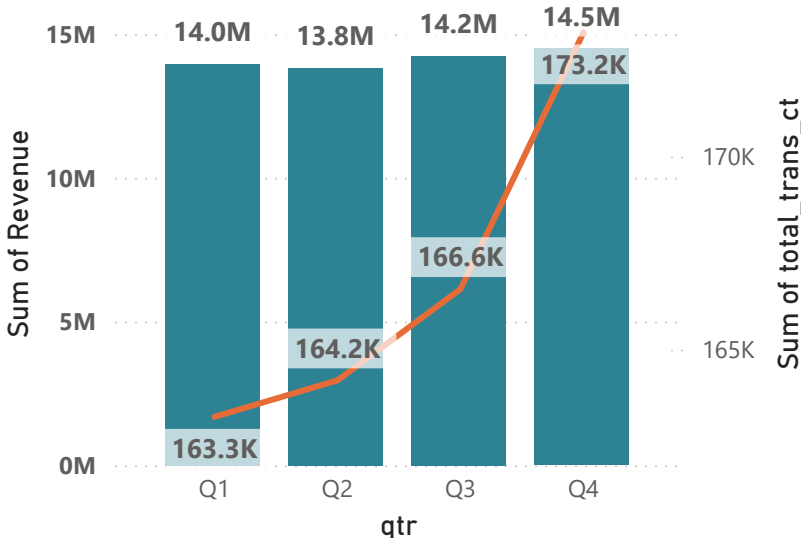
Q2

Q1

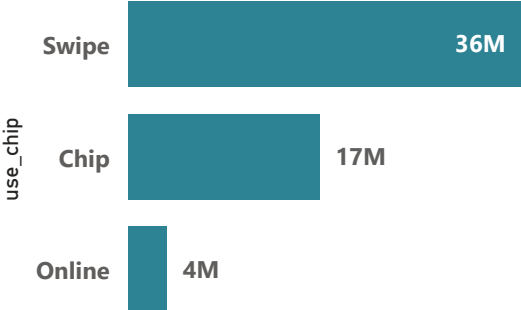
card_category	Sum of Revenue	Sum of total_trans_amt	Sum of interest_earned
Blue	47188612	37840749	6614173
Silver	5659109	4647596	821923
Gold	2533682	2091362	384755
Platinum	1135608	953314	161629
Total	56517011	45533021	7982480

Revenue and Total Trans Count

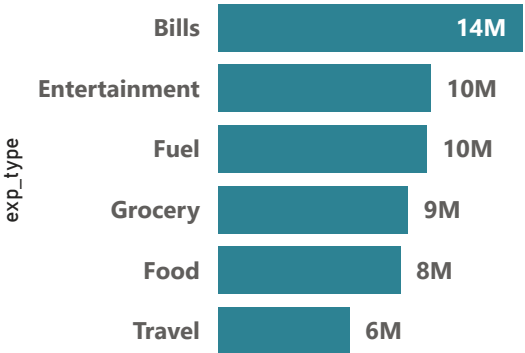
Sum of Revenue Sum of total_trans_ct



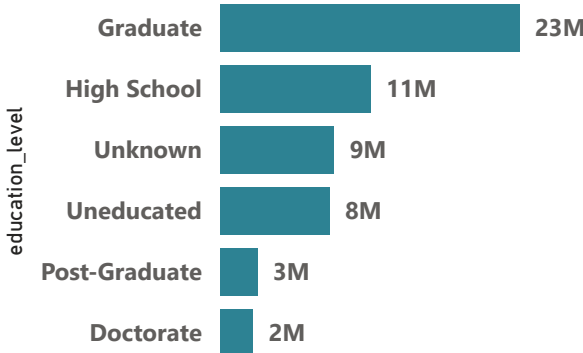
Revenue by Use Chip



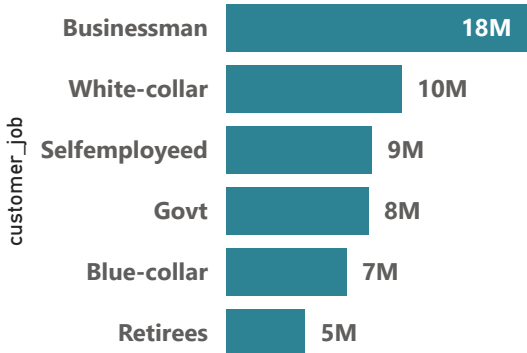
Revenue by Expenditure Type



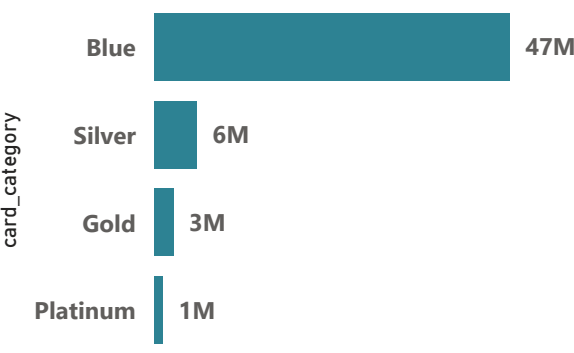
Revenue by Education Level



Revenue by Customer Job



Revenue by Card Category



Credit Card Customer Report

Q4

Q3

Q2

Q1

week_start_date

All

Revenue

57M

Total Interest

8M

Income

588M

CSS

3.19

Silver

Blue

Gold

Platinum

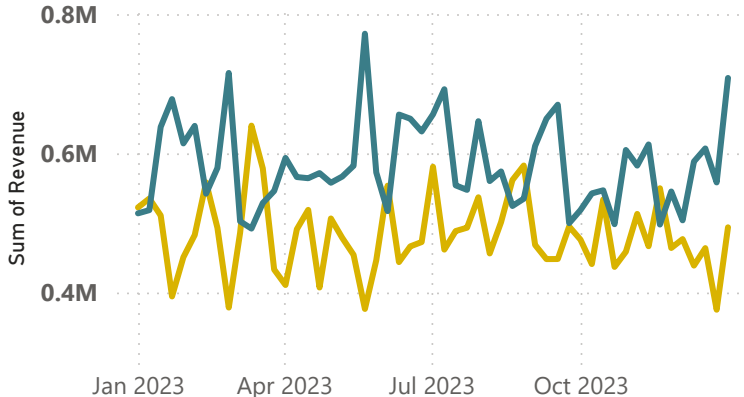
Swipe

Online

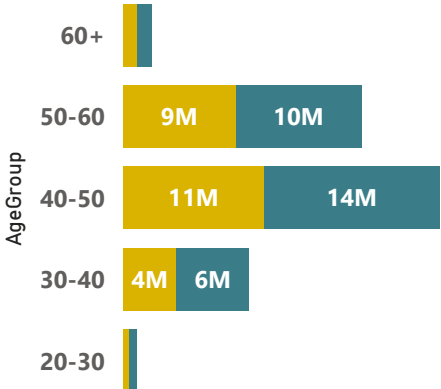
Chip

Revenue by Week

gender ● F ● M



Revenue by Age Group



M

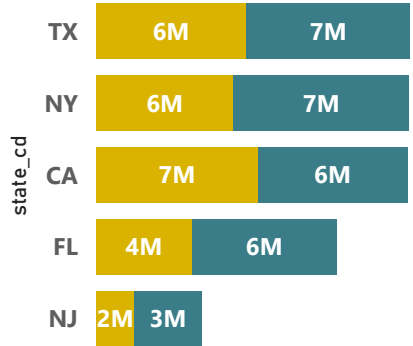
31M

F

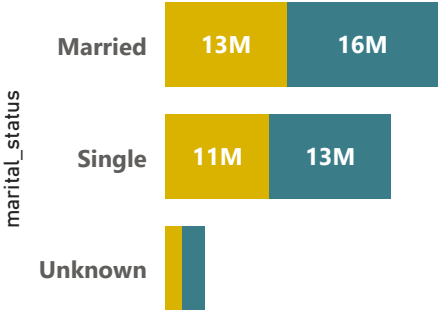
26M

customer_job	Sum of Revenue	Sum of interest_earned	Sum of income
Businessman	17697472	2584604	190350431
White-collar	10283124	1464691	105618475
Selfemployeed	8542826	1141510	77659931
Govt	8335534	1182231	90834727
Blue-collar	7040606	967751	73516911
Retirees	4617448	641692	49619308
Total	56517011	7982480	587599783

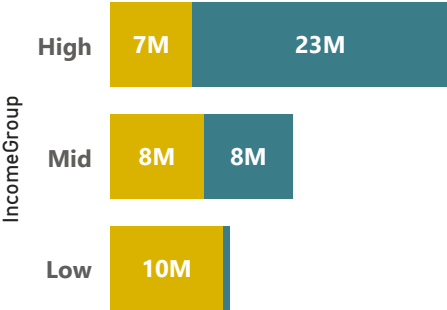
Top 5 States



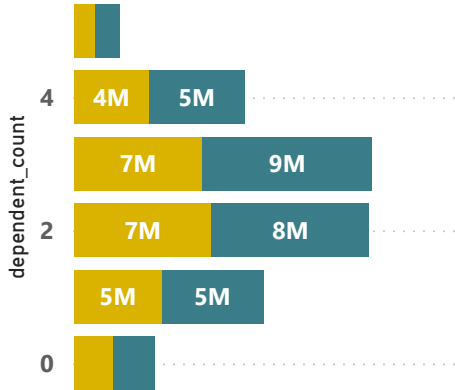
Revenue by Marital Status



Revenue by Income Group



Revenue by Dependent Count



Revenue by Education Level

