


Lazy rader



Lazy Trader

Lazy he Lossy nahi

हे प्रभु हरे राम कृष्ण जगन्नाथ ये क्या हुआ



The never ending loop 🦴



Fundamental Analysis



Technical Analysis



TIP/ Analysis



Q1) Bhai har quarter Fundamentals dekhna padega kya

Q2) Bawa Technical Kaam Krta hai kya

Q3) Price action kya hota aye , oye , SAFED KAPDA

Q4) 21 din paisa double hoga kya Raju Bhaiiiii

Q5) Kahan kahan content dhundha? nam bataye

Q6) Bhai warren buffet ban jaye kya?

Q7) Bhai 10 chart dekhna pad jate hen mujhe to

Q8) Fufa ke sale ki chachi ki behan ki ma ke jeth ke bete ne bola TCS le le lelu kya bhai



A1 ,2 3) Price action , Fundamental Technical sab krke dekha tera Lazy trader -----→

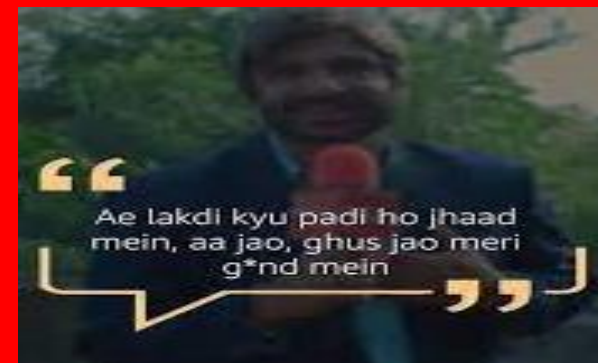

A4) 25 din hahahah ----→

A5) Lazy Trader

Q6) Bhai warren buffet ban jaye kya? Ans-----→

A7) ek chart hi kafi he warna →

A8) ye to wahi ho gaya-----→



Kya hai lazy trader
lappu sa hai , khudka domain
tak hai ni,
Github pe static data dikhta hai



You get:

Complete Fundamental ,Technical
,Data,Price Action Analysis

You Get complete details of stocks ,They are well chosen based on parameters by Market legends automatically. Our suggestions looks like this you get GIST to

	Name	Strategy	Verdict	%	Score	Date	sort	TG	Market_dir	MA_150-200	Pos_Candles	Neg_Candles	50_%	75_%	Sector	Beta	Markt_Cap	trend	BSP	AD
3	MAHABANK.NS	MOM_2	SKIP	27.272727	75.000000	2024-01-04	105.866390	0	BULLISH	Above	28.130000	12.450000	5.000000	7.000000	NA	0.989000	MID CAP	NONE	12.220386	0.018519
0	BAJAJHLDNG.NS	MOM_2	SKIP	27.272727	77.272727	2024-01-04	96.907272	0	BULLISH	Above	36.160000	2.890000	16.500000	41.000000	NA	0.582000	LARGE CAP	NONE	33.750424	0.018519
1	PHOENIXLTD.NS	MOM_2	SKIP	27.272727	68.181818	2024-01-04	96.361520	0	BULLISH	Above	29.250000	8.290000	7.500000	23.000000	NA	0.583000	LARGE CAP	NONE	9.407787	0.018519
2	UCOBANK.NS	MOM_2	SKIP	27.272727	56.818182	2024-01-04	78.088907	0	BULLISH	Above	26.930000	21.960000	14.000000	28.250000	NA	1.059000	LARGE CAP	NONE	-5.062808	0.018519

GIST-→

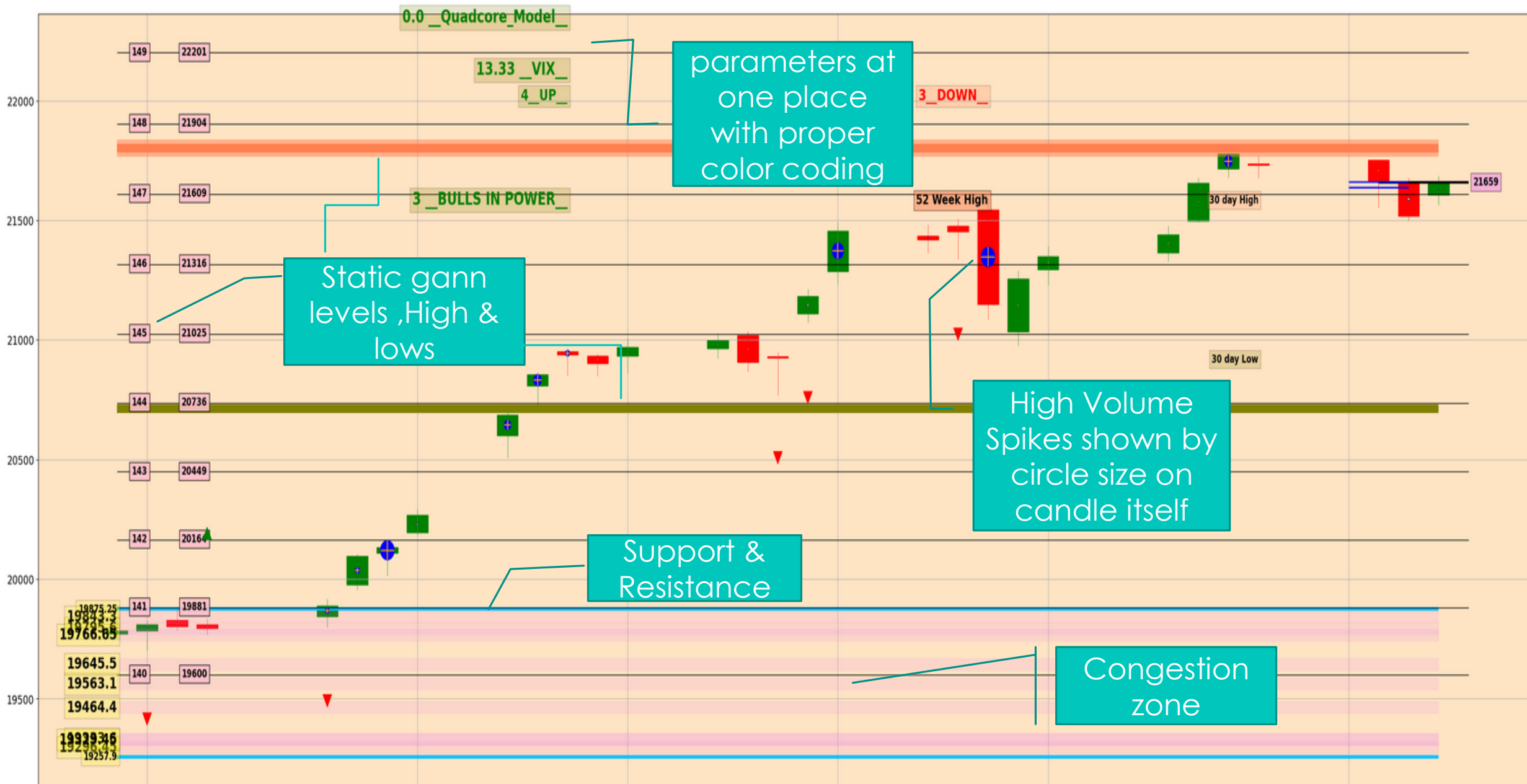
	Name	Strategy	Verdict	Date	sort	Beta	Markt_Cap	AD
3	MAHABANK.NS	MOM_2	SKIP	2024-01-03	105.866390	0.989000	MID CAP	0.018519
0	BAJAJHLDNG.NS	MOM_2	SKIP	2024-01-03	96.907272	0.582000	LARGE CAP	0.018519
1	PHOENIXLTD.NS	MOM_2	SKIP	2024-01-03	96.361520	0.583000	LARGE CAP	0.018519
2	UCOBANK.NS	MOM_2	SKIP	2024-01-03	78.089037	1.059000	LARGE CAP	0.018519

- **See the graph on next slide**

- Parameters for nifty as well broder market index only

Nifty

^NSEI



Launching soon for FREE
BTW last word→

