



Overall



Vehicle Type



Revenue



Cancellation



Ratings

Date

7/1/2024



7/30/2024



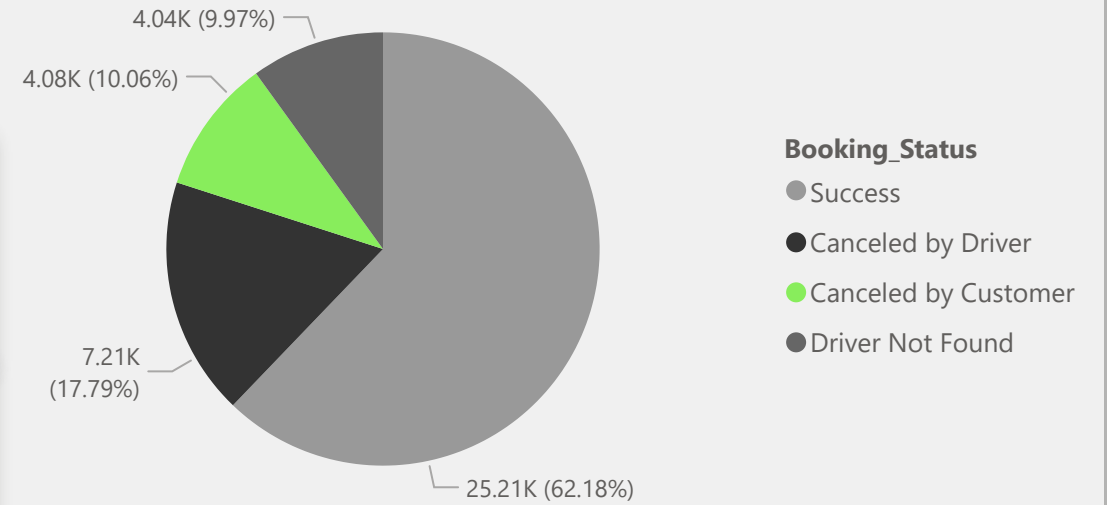
Total Bookings

25207

Total Booking Value

13762K

Booking Status Breakdown



Ride volume overtime





Overall



Vehicle Type



Revenue



Cancellation



Ratings

7/12/2024



7/30/2024



Vehicle Type	Total Booking Value	Success Booking Value	Avg. Distance Travelled	Total Distance Travelled
 Prime Sedan	2.13M	1.32M	15.45	58K
 Prime SUV	2.04M	1.24M	24.94	56K
 Prime Plus	1.96M	1.21M	25.18	55K
 Mini	1.93M	1.17M	24.79	53K
 Auto	1.99M	1.28M	10.02	23K
 Bike	1.97M	1.25M	25.47	60K
 E-Bike	2.04M	1.27M	25.25	60K



Overall



Vehicle Type



Revenue

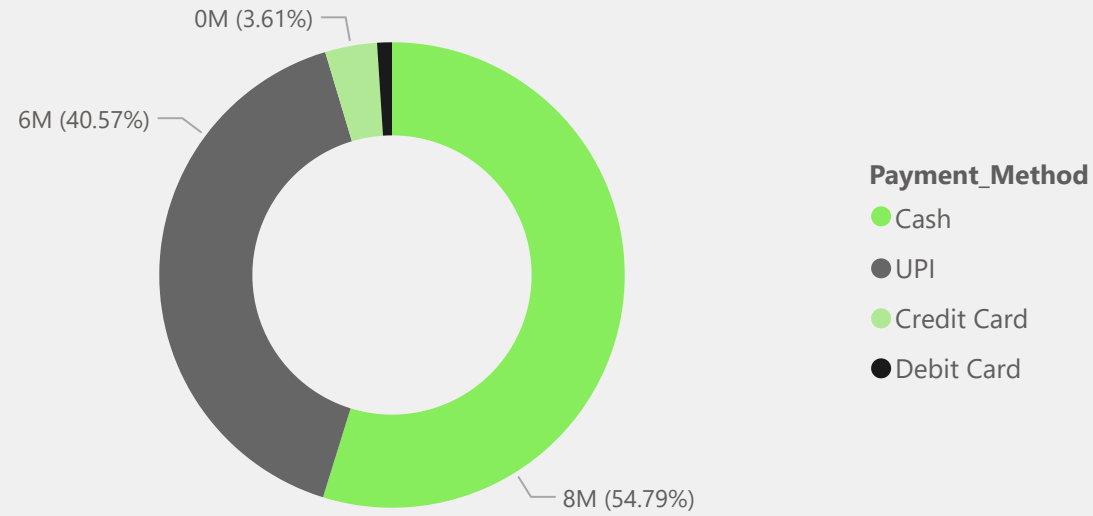


Cancellation



Ratings

Revenue by Payment_Method



Date

7/1/2024



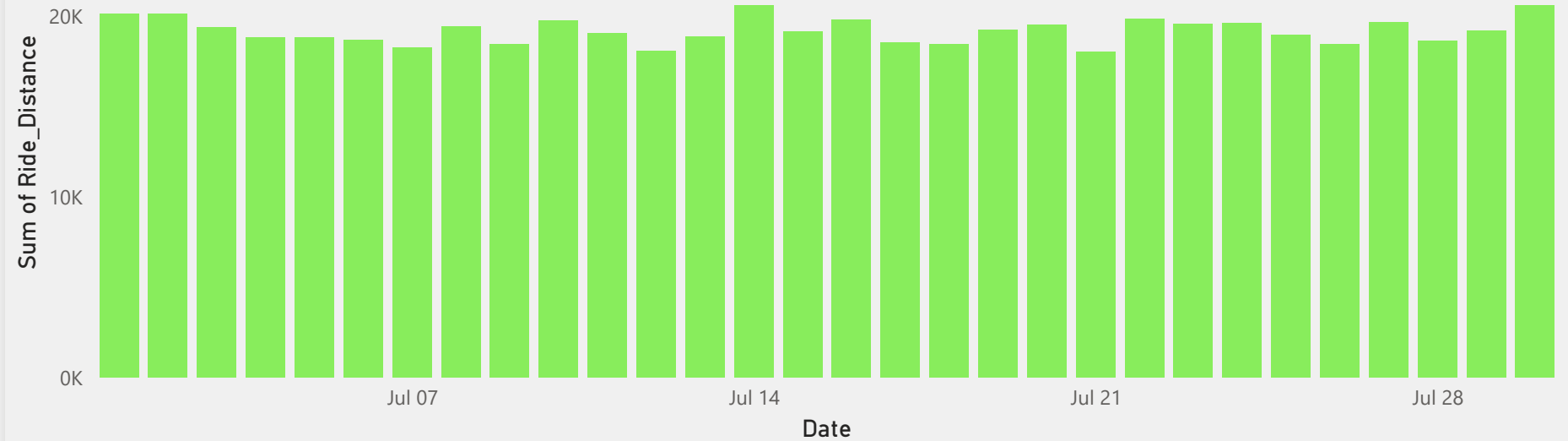
7/30/2024



Top 5 Customers

Customer_ID	Booking Value
CID792698	4457
CID688426	3760
CID836942	3757
CID992300	3542
CID846971	3507
Total	19023

Ride Distance





Overall



Vehicle Type



Revenue



Cancellation



Ratings

Date

7/1/2024



7/30/2024



Total Bookings

40539

Successful Bookings

25207

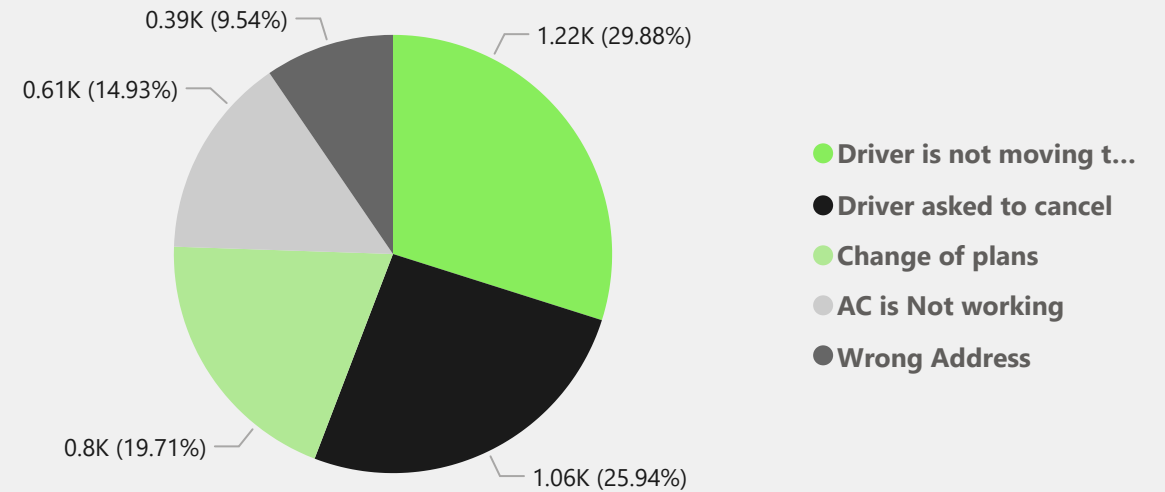
Canceled Bookings

11291

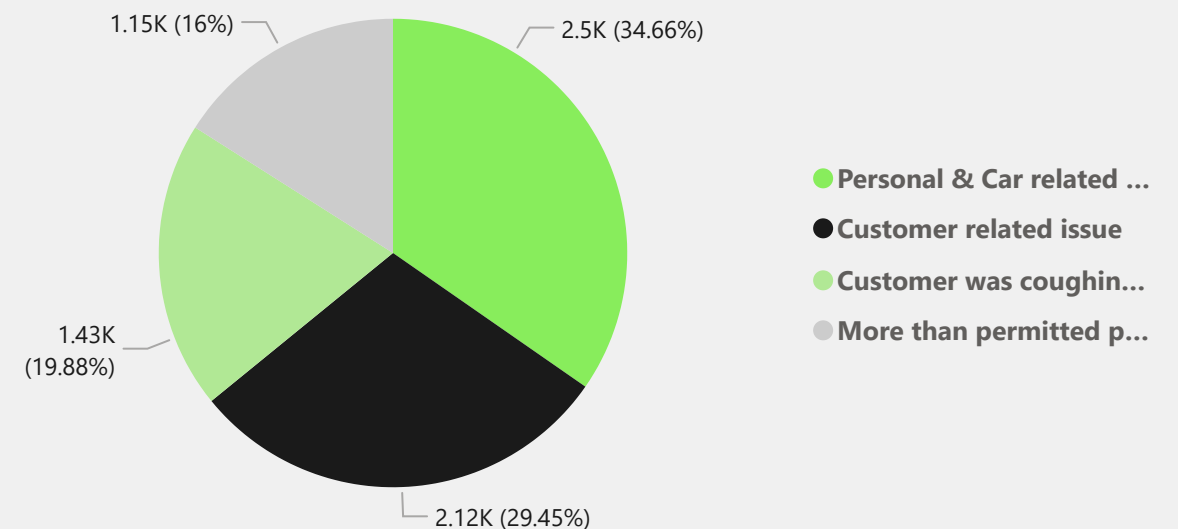
Canceled Rate

27.85

Canceled Rides By Customer



Canceled Rides By Driver





Overall



Vehicle Type



Revenue



Cancellation



Ratings

Date

7/1/2024



7/30/2024



Drivers Rating

Prime Sedan	Prime SUV	Prime Plus	Mini	Auto	Bike	E-Bike
4.00	4.01	4.01	3.99	3.99	3.98	4.02

Customers Rating

Prime Sedan	Prime SUV	Prime Plus	Mini	Auto	Bike	E-Bike
3.99	3.99	4.00	4.01	4.00	3.98	3.99