

Diabetes Prediction

Lucas Wilkerson

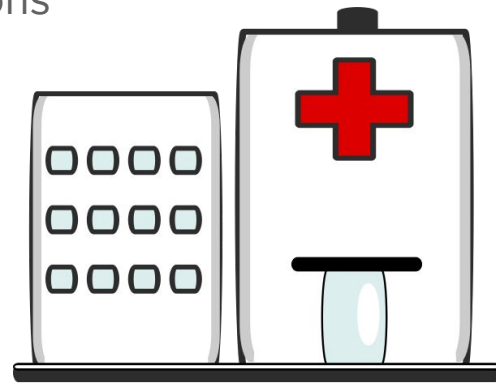
Summary

Data concerning Diabetes and various health markers was obtained from a Kaggle dataset

Multiple model iterations performed

- **Goal → Find the best model to predict Diabetes risk/ presence**

Insight generated will be used to make actionable recommendations



Outline

- Business Problem/ Stakeholder
- Data/Methods
- Modeling
- Conclusions/Recommendations



Business Problem/ Stakeholder

A healthcare practice group wants to improve patient outcomes by:

- Early Diabetes Detection
- Decreasing risk of Diabetes
- Health Interventions



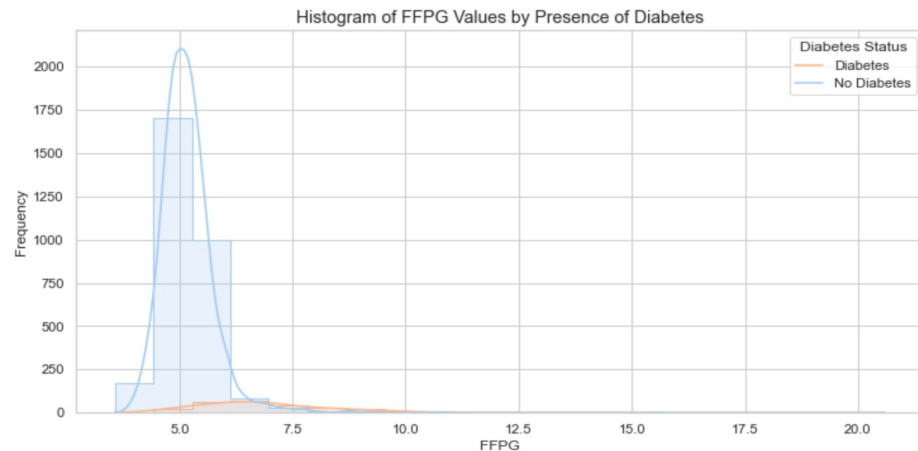
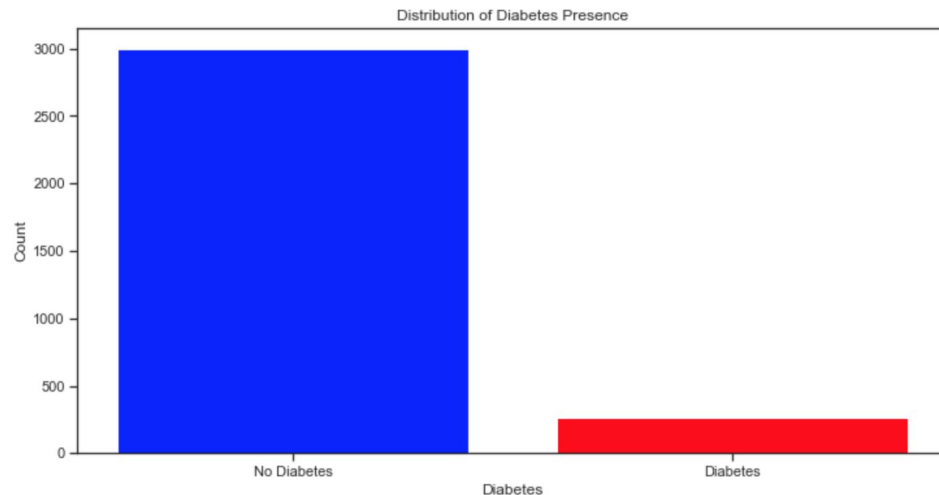
Data/Methods

EDA:

- 3260 Rows
- 18 Columns
- Highest Correlation: FPG, Age

Modeling:

- Multiple models
- Best Model:
 - Tuned Baseline Logistic Regression



Model Performance: Tuned Baseline Model

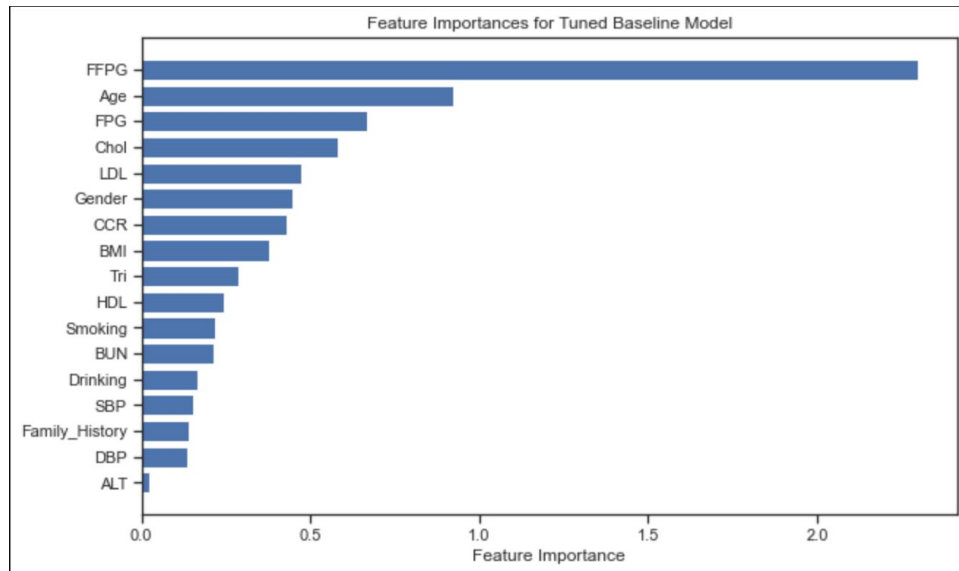
Evaluation Metrics:

- Accuracy Score: 0.9042944785276074
- Precision Score: 0.45081967213114754
- **F1 Score:** 0.5851063829787234
- **Recall Score:** 0.8333333333333334

Feature Importance: Best Model

Most Important Features:

- **FFPG: Final Fasting Plasma Glucose**
- Age
- FPG: Fasting Plasma Glucose



Conclusions/Recommendations

Early Detection: Practitioners should use this as an early detection/ screening tool

Timely Treatment: Practitioners can implement early health interventions

Health Metrics: Practitioners should monitor a patient's FFPG and FPG routinely while factoring in age



Limitations

- Higher chance of false positives with higher recall score
- Lower sample size
- Limited feature information from dataset source

Thank You!

Email: ldwilker10@gmail.com

GitHub: @ldwilker10

LinkedIn: <https://www.linkedin.com/in/lucasdukewilkerson/>