



Falconhoof: The Call of Adventure User Guide



Falconhoof: The Call of Adventure

User Guide

Table of Contents

Introduction	3
Input - Numerical	4
Input - Text	5

Introduction

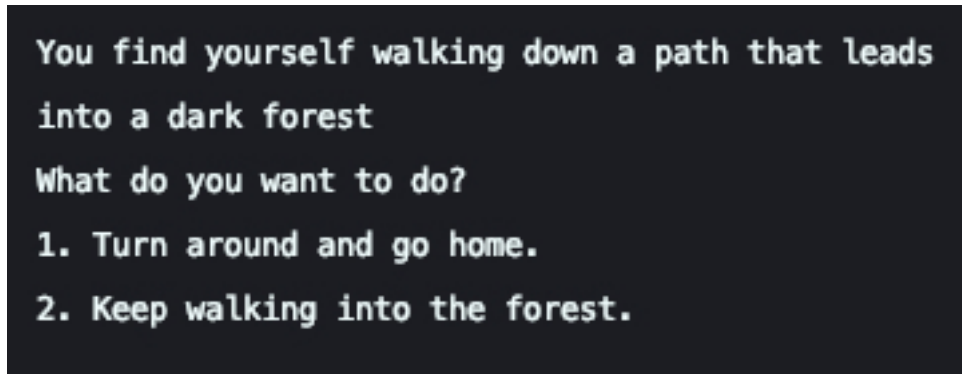
Greetings, traveller!

Thank you for purchasing Falconhoof: The Call of Adventure.

On your quest you'll be guided by the narrator on how to progress through the game. Simply enter a number or word to respond to the narrator's instruction. Refer to the following sections for further detail on how to play the game.

Input - Numerical

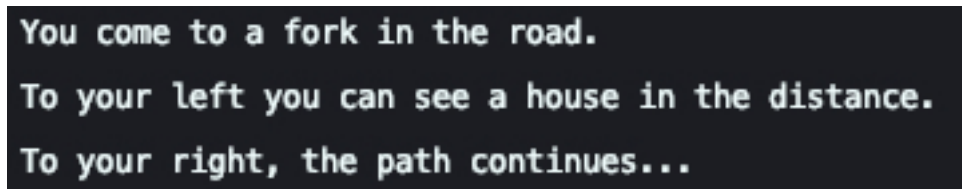
In the below image (Figure 1) valid inputs are “1” or “2”. Submit your response by pushing the Enter key.



```
You find yourself walking down a path that leads  
into a dark forest  
What do you want to do?  
1. Turn around and go home.  
2. Keep walking into the forest.
```

Figure 1

After entering a valid response, the game will progress. Figure 1.1 below shows a section of the scene that follows on from Figure 1.

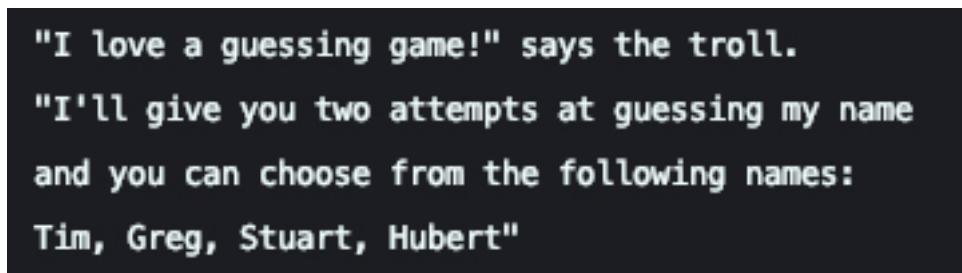


```
You come to a fork in the road.  
To your left you can see a house in the distance.  
To your right, the path continues...
```

Figure 1.1

Note: Some challenges may require you to input a number that includes a decimal place followed by one or more numbers, be sure to follow the narrator’s instructions carefully!

Input - Text



```
"I love a guessing game!" says the troll.  
"I'll give you two attempts at guessing my name  
and you can choose from the following names:  
Tim, Greg, Stuart, Hubert"
```

Figure 2.

In the above example valid inputs would be “Tim”, “Greg”, “Stuart” or “Hubert”. After entering the word, submit your response by pushing the Enter key.

Note: You are not required to capitalise the words as they are presented by the narrator. The narrator is clever enough to understand your reply!