

Credit Card Transaction Report

Revenue

57M

Total Interest

8M

Amount

46M

Count

667.2K

Gold

Silver

Blue

Platinum

card_category	Sum of Revenue	Sum of total_trans_amt	Sum of interest_earned
Blue	47188612	37840749	661417
Silver	5659109	4647596	82192
Gold	2533682	2091362	38475
Platinum	1135608	953314	16162
Total	56517011	45533021	798248

Q4

Q3

Q2

Q1

F

M

Low

Med

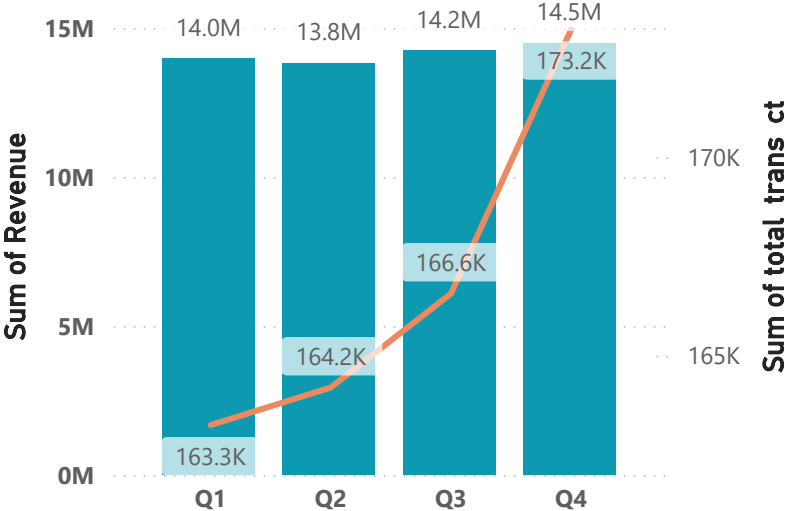
High

week_start_date

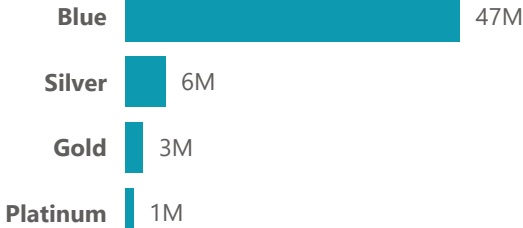
All

QTR revenue and total trans count

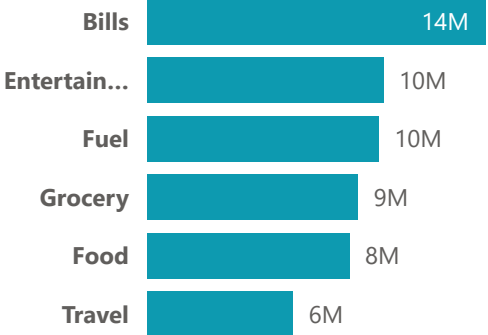
Sum of Revenue Sum of total_trans_ct



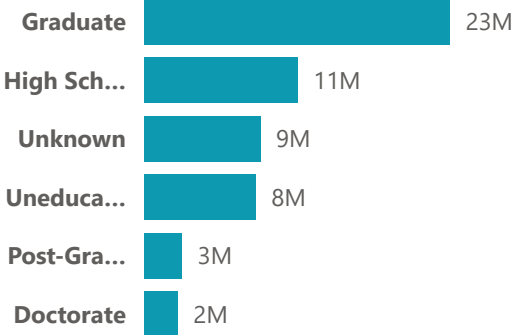
Revenue by card category



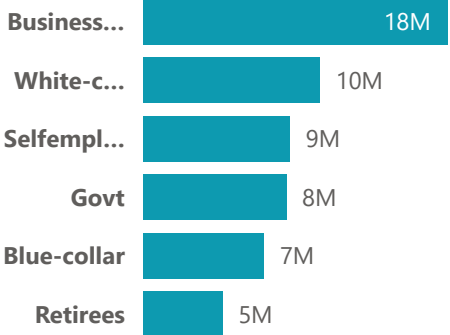
Revenue by Expenditure type



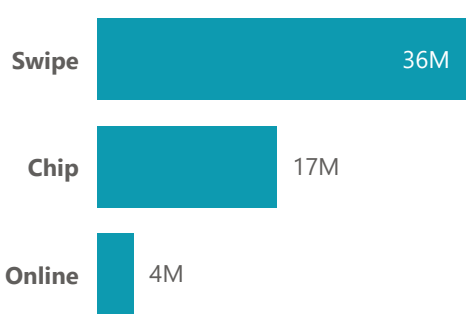
Revenue by Education qualification



Revenue by Job type



Revenue by transaction type



Credit Card Customer Report

Q4

Q3

Q2

Q1

week_start_date

All

Revenue

57M

Total Interest

8M

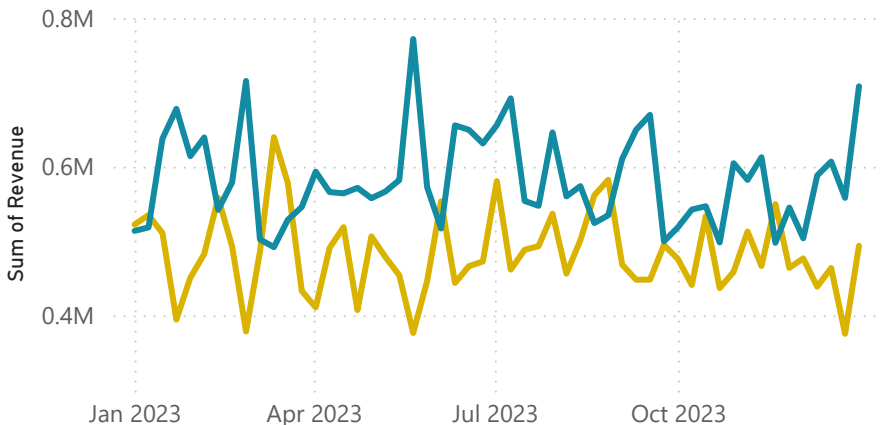
Income

588M

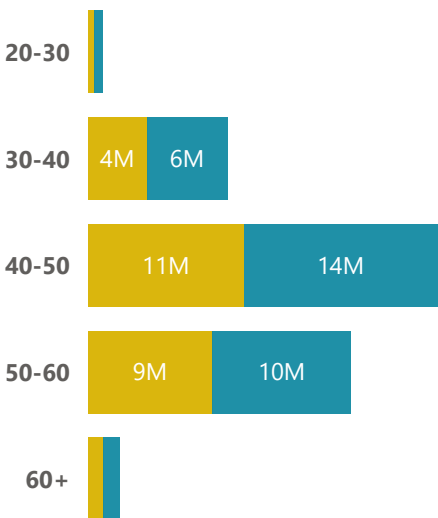
CSS

3.2

Revenue by Week



Revenue by Age Group



M

31M

F

26M

Swipe

Online

Chip

Gold

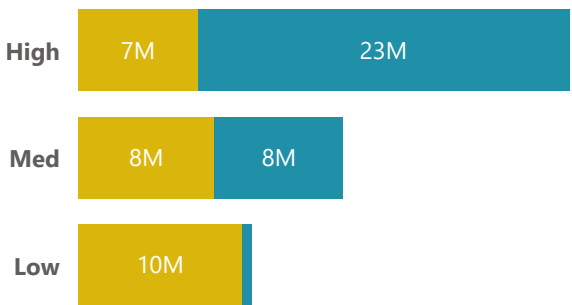
Silver

Blue

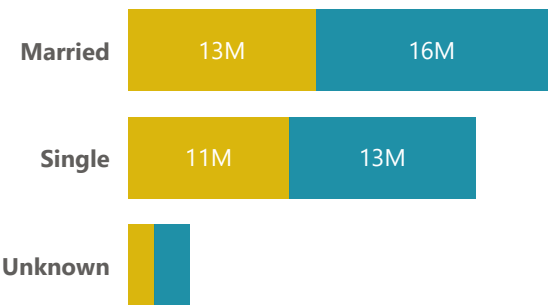
Platinum

card_category	Sum of Revenue	Sum of total_trans_amt	Sum of interest_ea
Blue	47188612	37840749	661
Silver	5659109	4647596	82
Gold	2533682	2091362	38
Platinum	1135608	953314	16
Total	56517011	45533021	798

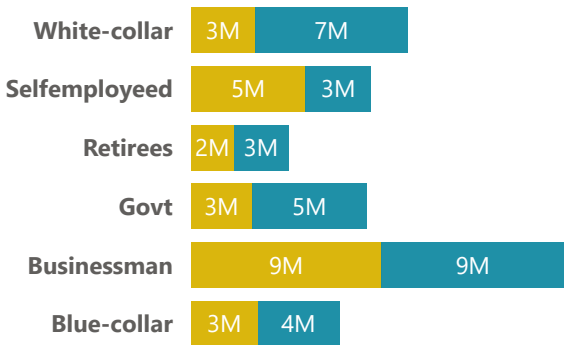
Revenue by Income group



Revenue by Marital Status



Revenue by Customer Job



Revenue by card category

