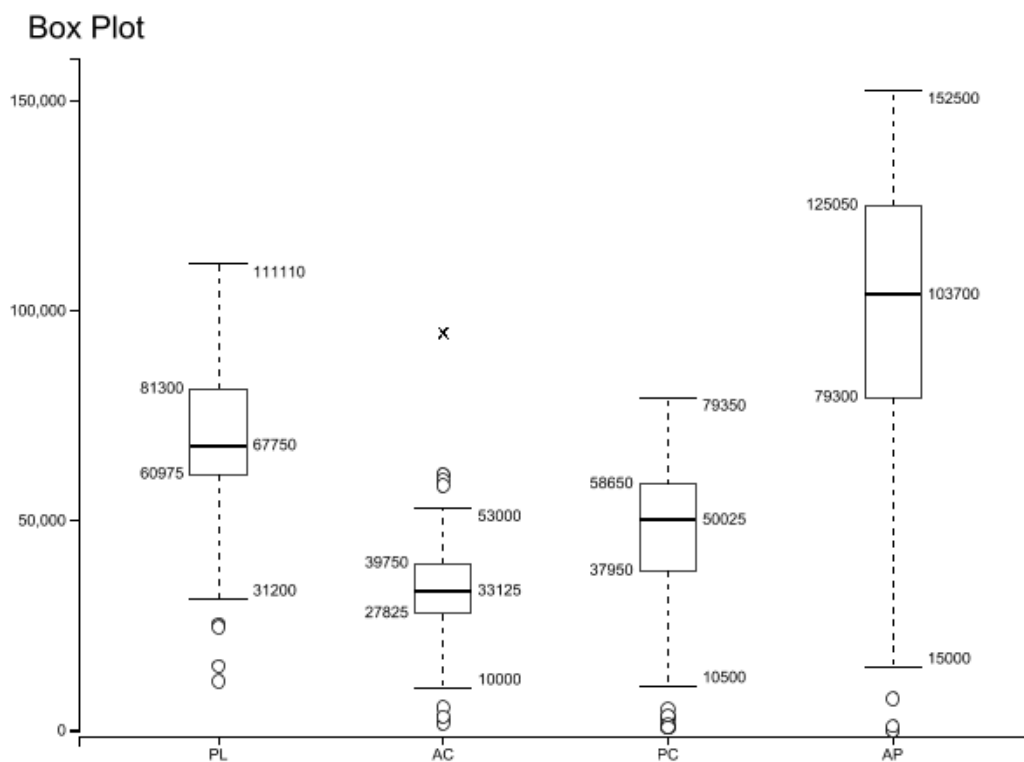




Data do relatório: 2021-06-02 15:13:22.161

Balanço Contábil

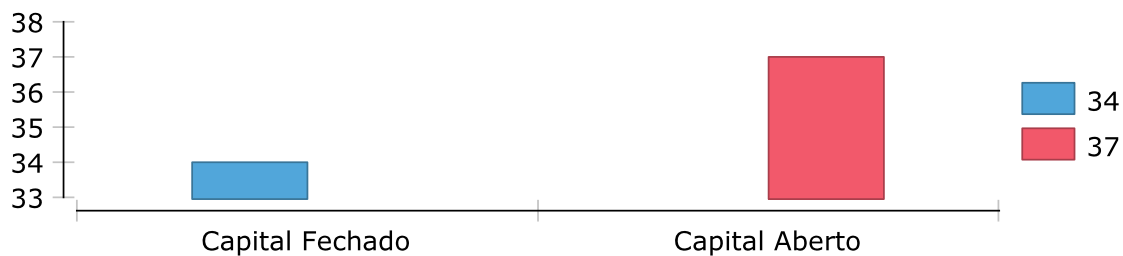




Data do relatório: 2021-06-02 15:13:22.161

Tabela de Frequências


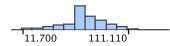

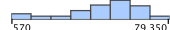
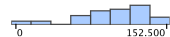



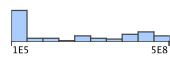
Tipo de Capital da Empresas







Data do relatório: 2021-06-02 15:13:22.161

Estatísticas Descritivas

Variance	Skewness	Histogram
0.2502085070892411	0.18510800860955376	
3.5526077043577987E8	-0.44516393463929244	
1.7732102486238536E8	0.6036687187733123	
3.3213552966847366E8	-0.960102025808745	
1.2873699437552125E9	-1.0782918624185716	
1.1388991381484567E8	0.391353660555071	
2.296820826638866E8	-0.3192287556404023	
9.247994900620415E-4	-0.7437875895868403	
33831265962663264	0.35345208865142563	



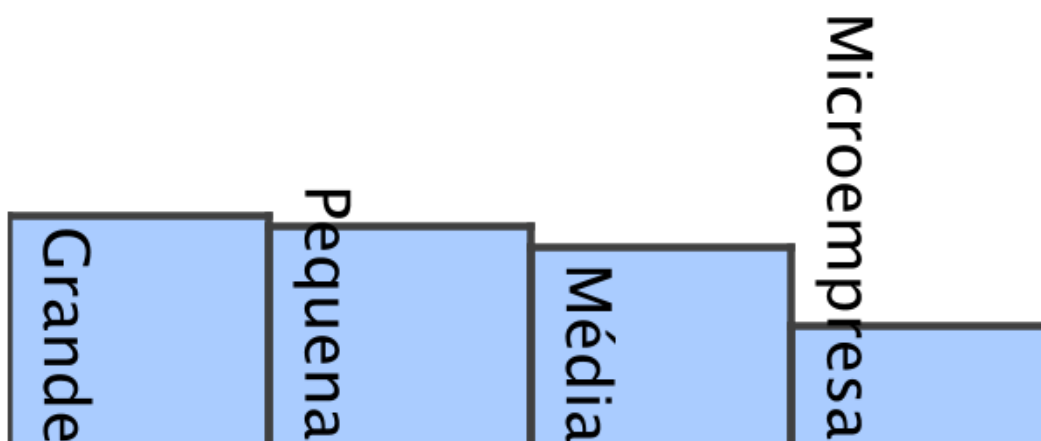
Data do relatório: 2021-06-02 15:13:22.161


Variance	Skewness	Histogram
0.994245204336948	-0.24834585323108788	



Data do relatório: 2021-06-02 15:13:22.161

Histograma Empresa





Data do relatório: 2021-06-02 15:13:22.161

Histograma Tipo de Capital

