

Credit Card Fraud Detection Dashboard

EMPLOYMENT_CATEGORY ▾

☒ NAME_HOUSING_TYPE

- ☒ With parents
- ☒ Rented apartment
- ☒ Office apartment
- ☒ Municipal apartment

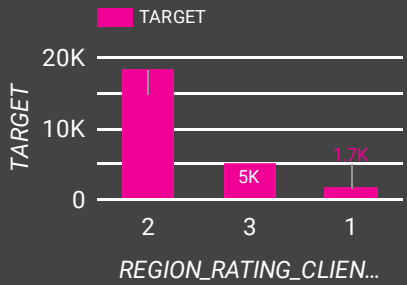
☒ NAME_EDUCATION_TYPE

- ☒ Secondary / secondary special
- ☒ Lower secondary
- ☒ Incomplete higher
- ☒ Higher education

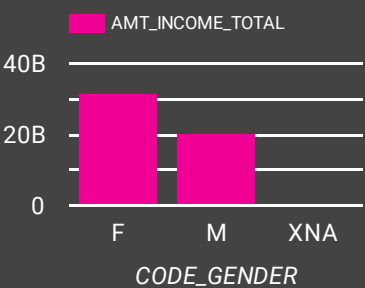
☒ NAME_INCOME_TYPE

- ☒ Working
- ☒ Unemployed
- ☒ Student

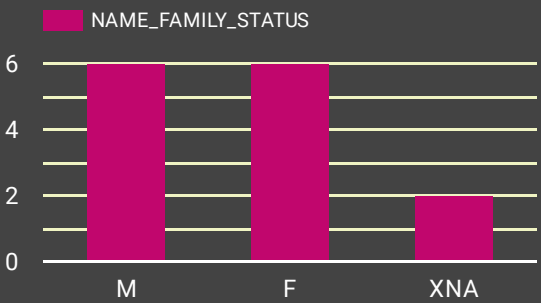
Bar chart of Rating_client_w_city Vs Target



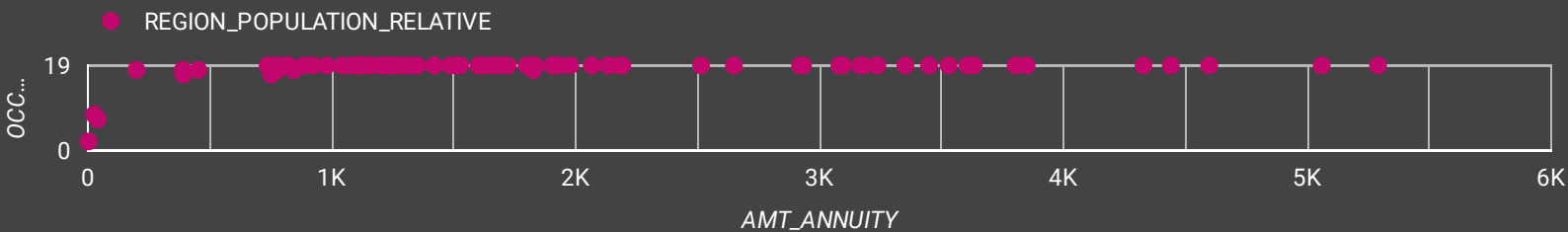
Bar chart of Gender Vs Income



Comparison of Family Status by Gender



Occupation - Annuity



	DAYS_EMPLOYED	AMT_ANNUIITY ▾	DAYS_R...
1.	365243	8,476	-364,523,...
2.	-200	139	-613,917
3.	-212	137	-561,425
4.	-224	137	-627,581
5.	-230	135	-632,793
6.	-231	134	-613,313
7.	-199	132	-591,420
8.	-229	132	-668,312
9.	-384	129	-605,077

1 - 100 / 12574



	NAME_E...	FLAG_OWN_CAR	TARGET ▾
1.	Secondar...	N	1
2.	Secondar...	Y	0
3.	Higher ed...	N	0
4.	Higher ed...	Y	0
5.	Incomplet...	N	0
6.	Lower sec...	N	0
7.	Incomplet...	Y	0
8.	Lower sec...	Y	0
9.	Academic...	N	0

1 - 10 / 10



Target

