


# SpringboardVR Games Export System

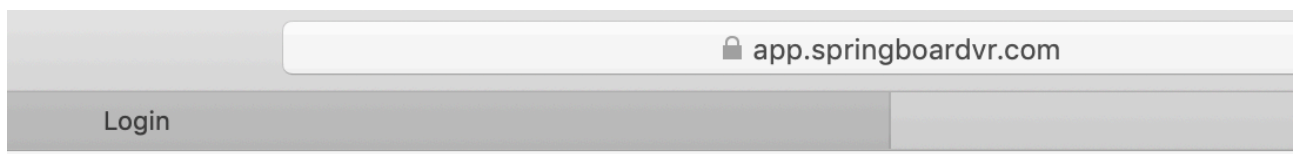
This document is aim to provide instructions for how to use the SpringboardVR Games Export System on <https://springboardvr.vrcorner.com.au>

## Step One - Preparation

Go to <https://app.springboardvr.com/manage#/users> and press “**New User**”



Then enter User's name, email, password and select “Manage Games” in the Permissions session then press “**Save changes**”



## Permissions

You can specify what permissions a user has



*If enabled the user will be granted all permissions. Disable to set specific permissions*



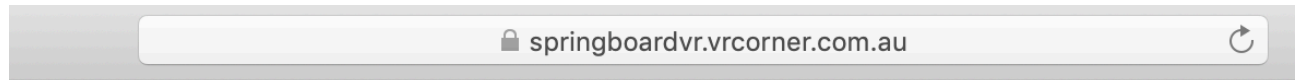
*User will be able to monitor stations and start/extend timers under locations they have been granted access to.*



*User will be able to add/edit/delete all games in your organization*

## Step Two - Log in

Go to <https://springboardvr.vrcorner.com.au> and login with user that created in the Preparation session



# Welcome to SpringboardVR Games Export System

Firstly please create a new user in SpringboardVR and grant games access

Then please login with that user account

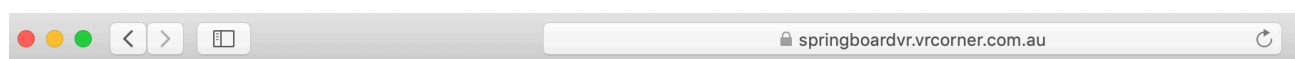
Email:

Password:

Submit

## Step Three - Export

Hit the "Next" button to run the export for all games from SpringboardVR. Please note this step would take for a few minutes, kindly wait for it. Once the export finish you will be redirect to your games page



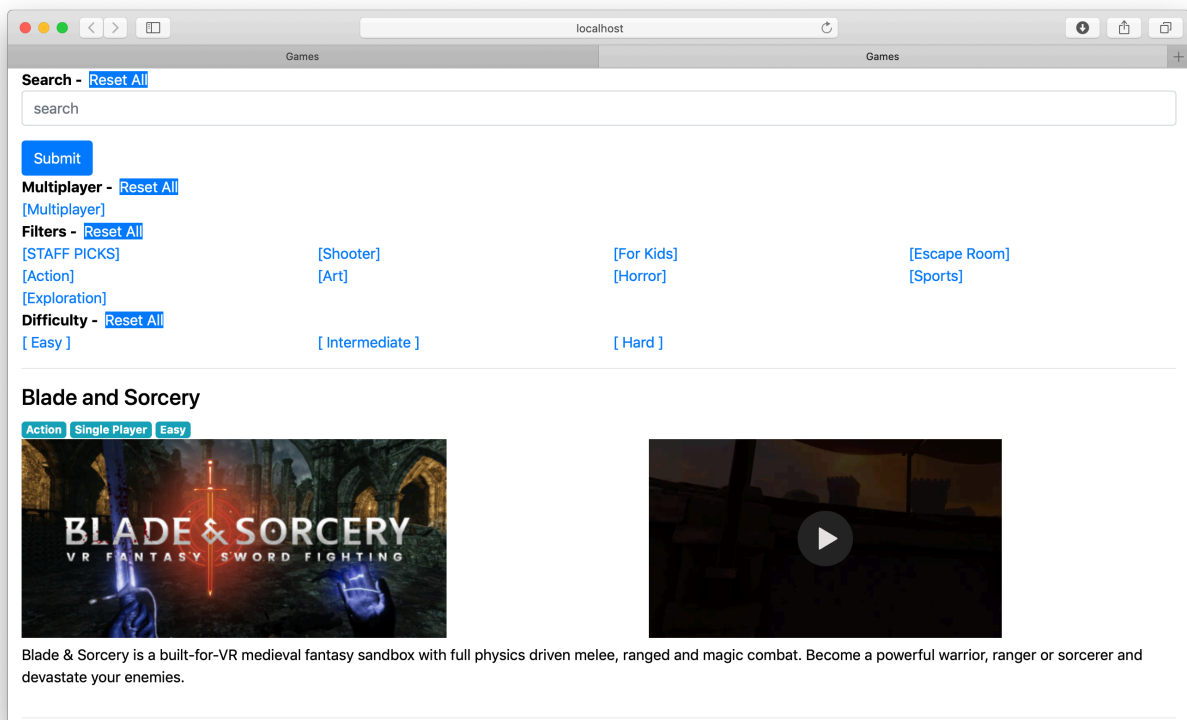
## Export

Next

Please note the export process would take a minute or so

## Step Four - Embedding and Themes

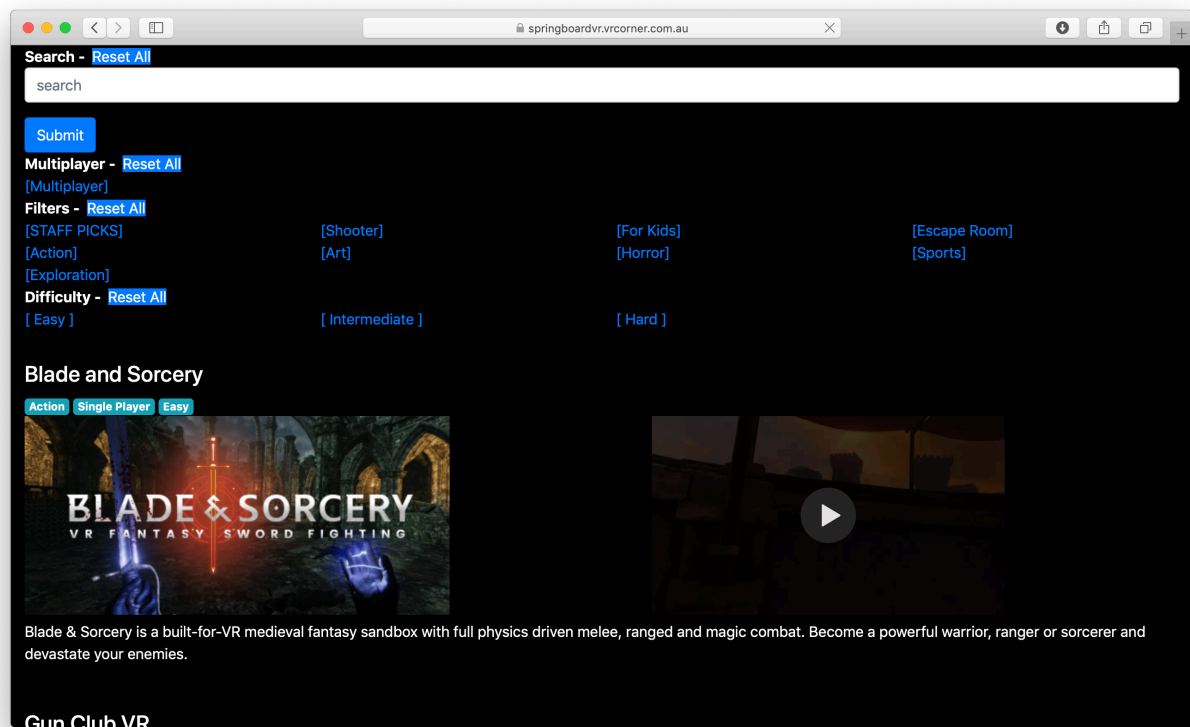
You should be able to see your games page looks something like this



Now you can create a new Games page in your website and embed the following code:

```
<iframe src="Your URL" width="100%" height="800" frameBorder="0"></iframe>
```

The "Your URL" looks something like this <https://springboardvr.vrcorner.com.au/users/91/games>. Please note "Your URL" would be the unique URL that you got redirected to after the export. And currently there's two themes available Black and White, White is the default and black is the custom one.



This system is **Free** to use, but as it's a one man team, if you would like to have support or more customised options please join the [Subscription](#). It's about as low as **\$10USD** per month plus Credit Card Fees and Subscription Fees. Thank you very much.

Issue can be reported [Here](#)