

GDP (Millions \$)

2589078

1.18%

GDP YoY %

GDP per Capita (\$)

96854

-1.21%

GDP Per Capita YoY %

CPI (Index)

136

7.49%

Trade Imbalance YoY %

Trading Imbalance
(Millions \$)

116114

3.82%

CPI YoY %

Unemployment
Rates (%)

4

0.00

Unem YoY %

Year

2023

4.35%

Cash Target % (current oct)

Mixed

Economy Status

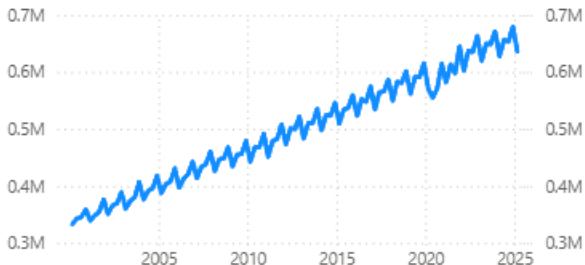
2/27/2000



12/31/2025



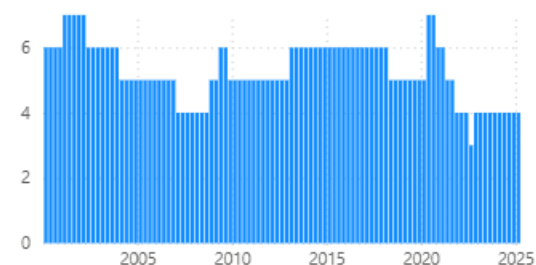
Real GDP



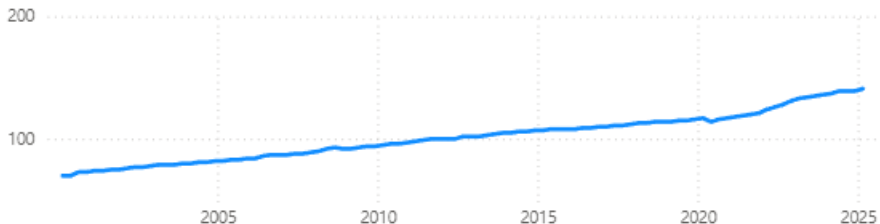
Trade Imbalance



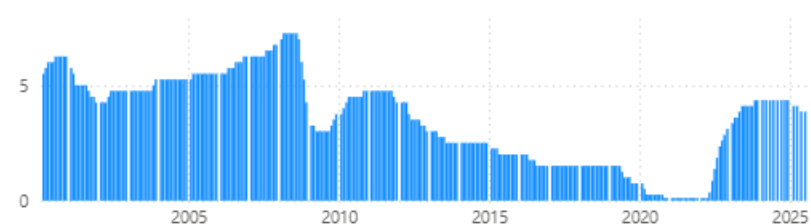
Unemployment Rates (%)



CPI Index



Cash Rates



GDP (Millions \$)
2437457

4.91%

GDP YoY %

GDP per Capita (\$)
94843

4.34%

GDP Per Capita YoY %

CPI (Index)
121

-19.91%

Trade Imbalance YoY %

**Trading Imbalance
(Millions \$)**
157969

3.42%

CPI YoY %

**Unemployment
Rates (%)**
6

-0.14

Unem YoY %

Year

2021

0.10%

Cash Target % (current, pct)

Peak

Economy Status

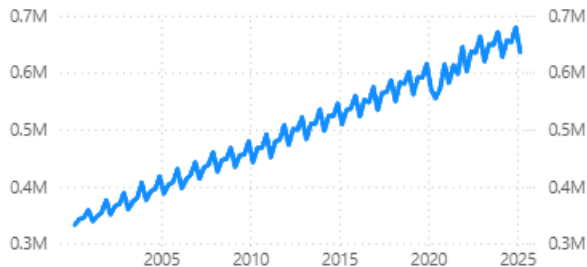
2/27/2000



12/31/2025



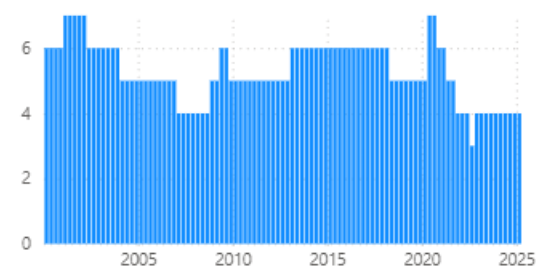
Real GDP



Trade Imbalance



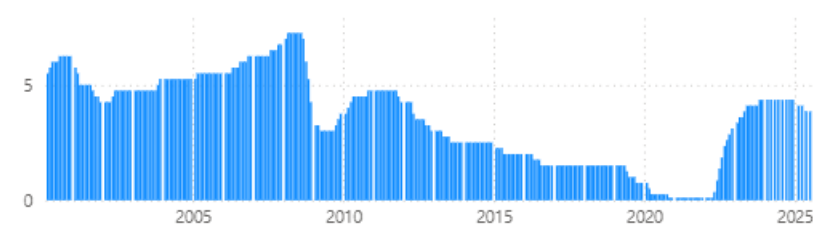
Unemployment Rates (%)



CPI Index



Cash Rates



GDP (Millions \$)
2311601

-0.12%
GDP YoY %

GDP per Capita (\$)
90189

-0.55%
GDP Per Capita YoY %

CPI (Index)
117

-3.72%
Trade Imbalance YoY %

**Trading Imbalance
(Millions \$)**
197241

0.86%
CPI YoY %

**Unemployment
Rates (%)**
7

0.40
Unem YoY %

Year

2020

0.10%

Cash Target % (current, pct)

Recession

Economy Status

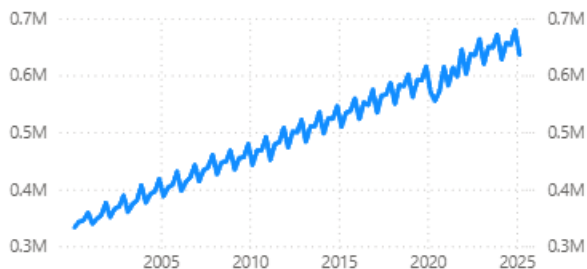
2/27/2000



12/31/2025



Real GDP



Trade Imbalance



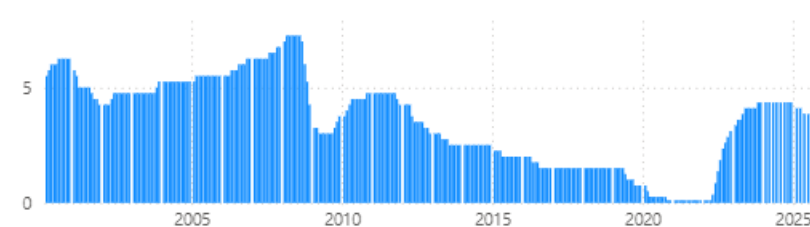
Unemployment Rates (%)



CPI Index



Cash Rates



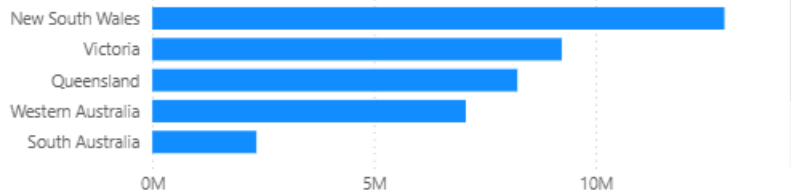
7/31/2004



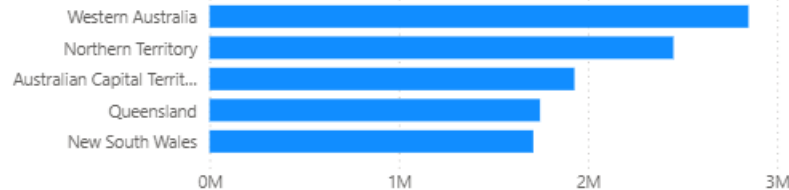
12/31/2025



Real GDP Order By States



Real GDP Per Capita Order By States



Employment to Population Ratio (%) Order By States



CPI Index Order by Cities



Gross Product Values by Sectors



No of people Employed by Industry



Year

1979

2023



Indicator

cpi

Exports of goods and services

GDP per capita: Chain volume measures

Gross domestic product: Chain volume measures

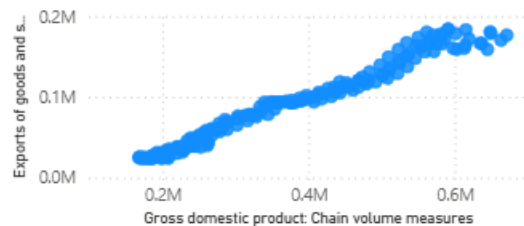
Imports of goods and services

U

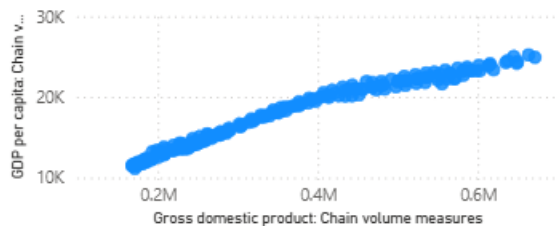
Unemployment rate	-0.60	-0.63	-0.69	-0.67	-0.69
Imports of goods and services	0.96	0.97	0.96	0.98	1.00
Gross domestic product: Chain volume measures	0.98	0.99	0.98	1.00	0.98
GDP per capita: Chain volume measures	0.97	0.97	1.00	0.98	0.96
Exports of goods and services	0.98	1.00	0.97	0.99	0.97
cpi	1.00	0.98	0.97	0.98	0.96

Total

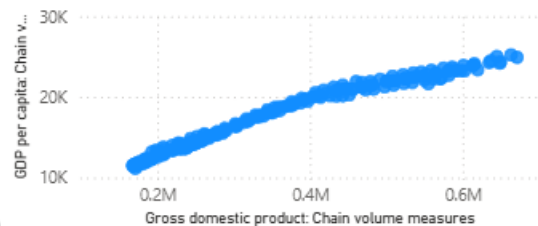
Gross domestic product: Chain volume measures and Exports of goods and services



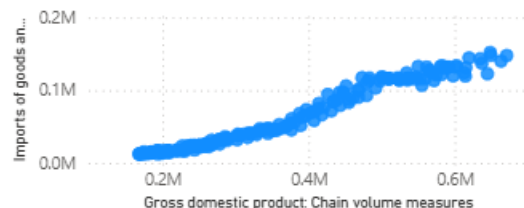
Gross domestic product: Chain volume measures and GDP per capita: Chain volume measures



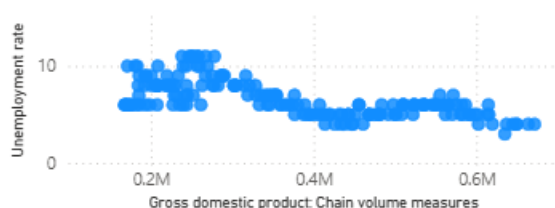
Gross domestic product: Chain volume measures and GDP per capita: Chain volume measures



Gross domestic product: Chain volume measures and Imports of goods and services



Gross domestic product: Chain volume measures and Unemployment rate



Gross domestic product: Chain volume measures and cpi

