



Overall



Vehicle Type



Revenue

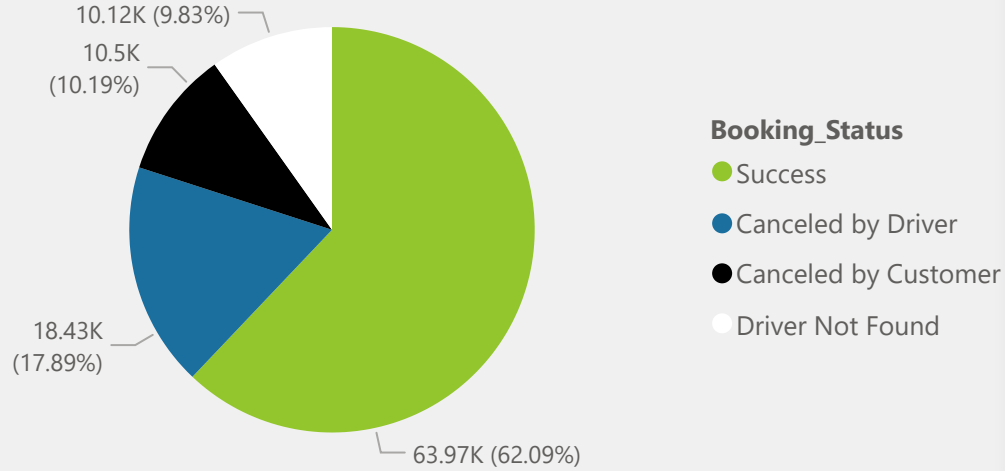


Cancellation



Ratings

Booking Status Breakdown



Date

All

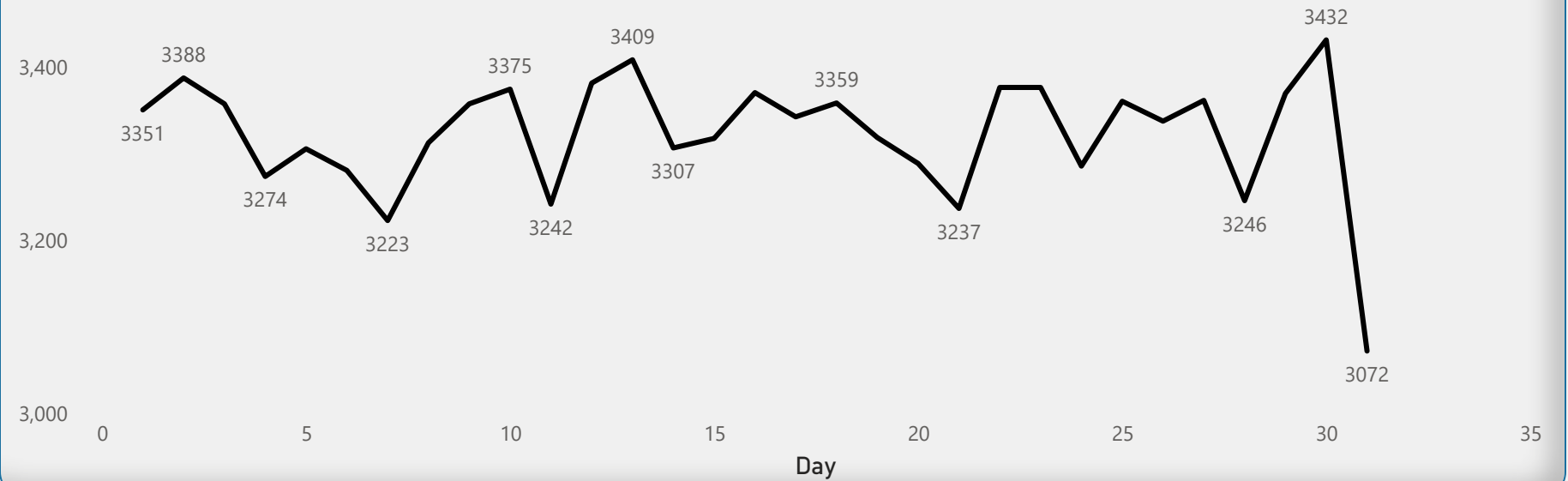
Total Booking

103.0K

Total Booking Value

56.5M

Ride Volume Over Time





Overall



Vehicle Type










Revenue



Cancellation



Ratings

Vehicle Type	Total Booking Value	Success Booking Value	Avg. Distance Travelled	Total Distance Travelled
 Prime Sedan	8.30M	5.22M	25.01	234.5...
 Prime SUV	7.93M	4.88M	24.88	223.8...
 Prime Plus	8.05M	5.02M	25.03	227.1...
 Mini	7.99M	4.89M	24.98	225.7...
 Auto	8.09M	5.05M	10.04	92.04K
 Bike	7.99M	4.97M	24.93	462.2...
 E-Bike	8.18M	5.05M	25.15	230.8...



Overall



Vehicle Type



Revenue

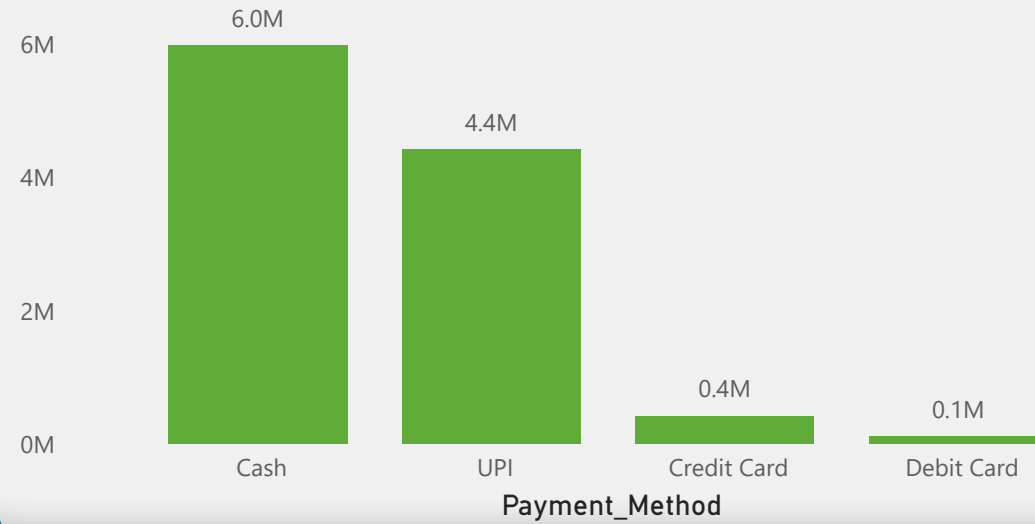


Cancellation



Ratings

Revenue by Payment Method

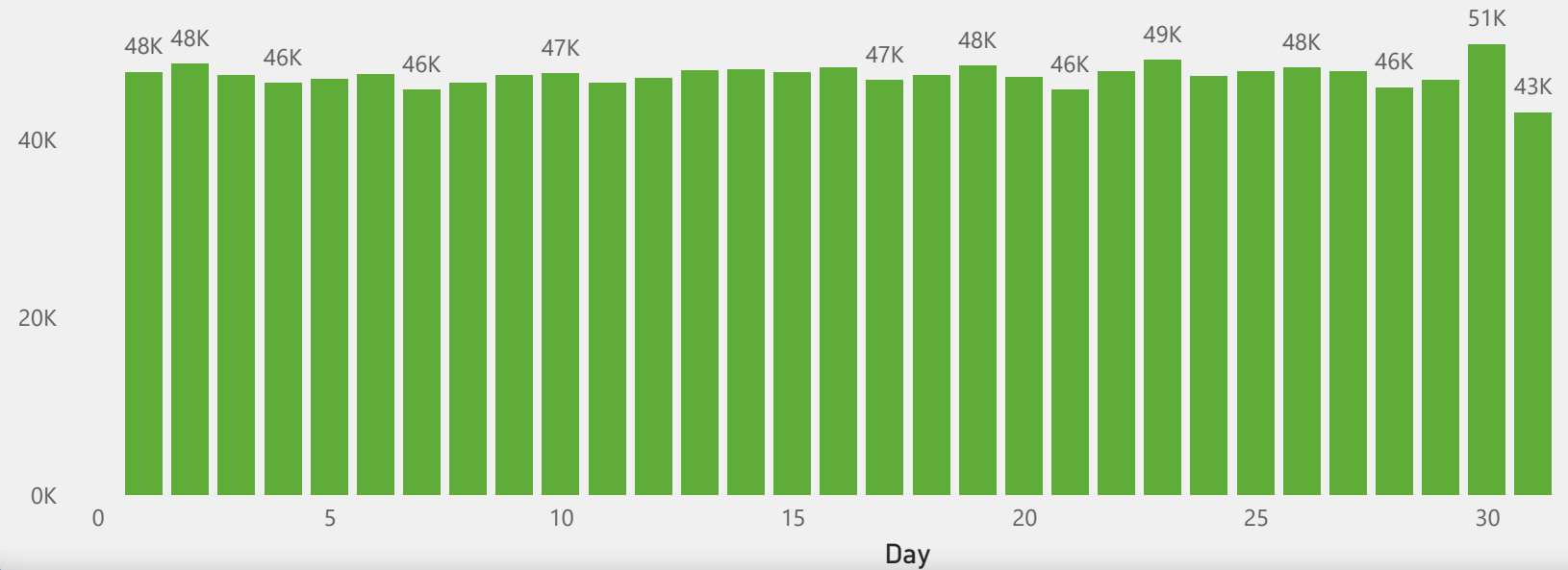


Date

All

Customer_ID	Sum of Booking_Value
CID308763	6281
CID353074	6110
CID734557	6177
CID785112	8025
CID836942	6019
Total	32612

Ride Distance Distribution Per Day





Overall



Vehicle Type



Revenue



Cancellation



Ratings

Date

All

Total Booking

103.0K

Success Booking

64.0K

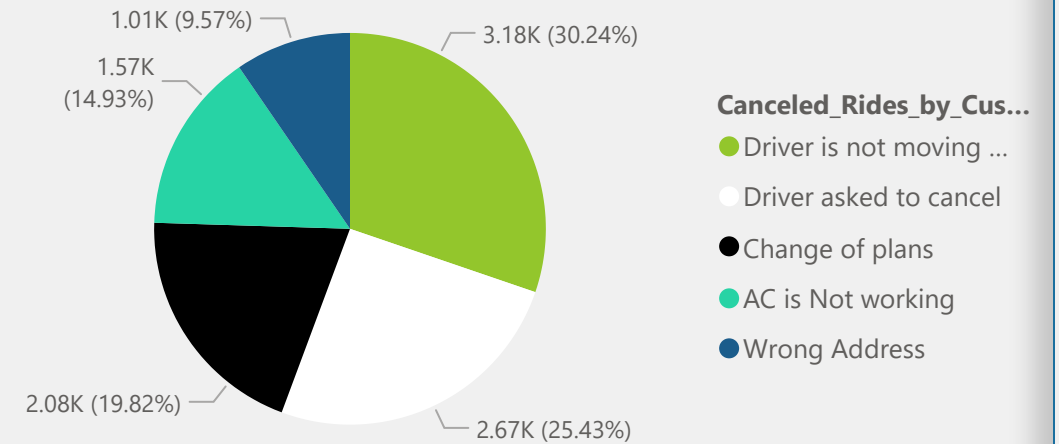
Booking Canceled

28.9K

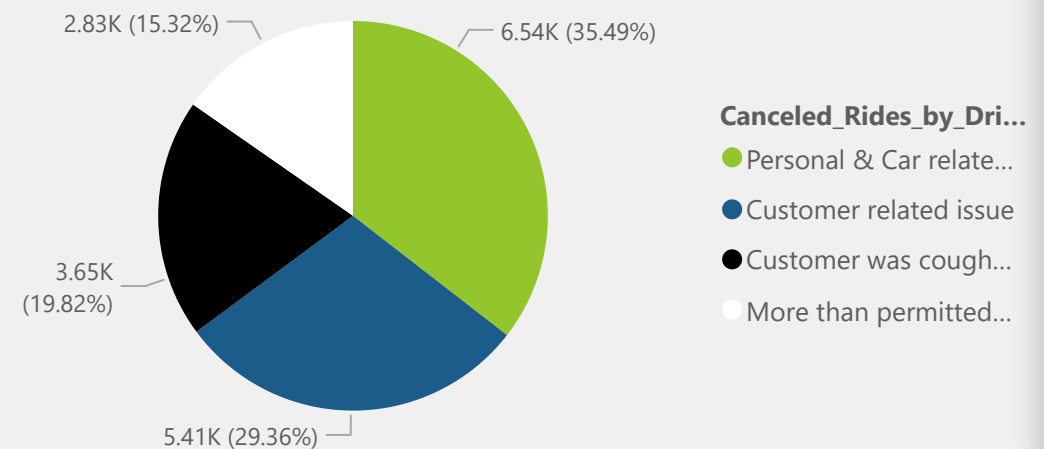
Cancellation Percentage

28.08

Cancelled Rides Reasons (Customer)



cancelled Rides Reasons(Drivers)





Overall



Vehicle Type



Revenue



Cancellation



Ratings

Prime Sedan	Prime SUV	Prime Plus	Mini	Auto	Bike	E-Bike
4.002	3.999	4.009	3.998	3.999	3.993	3.995

Prime Sedan	Prime SUV	Prime Plus	Mini	Auto	Bike	E-Bike
3.991	4.006	3.998	3.992	4.004	3.985	4.007