

HR Dashboard: Employees Analytics



6.92
Average of Absen...

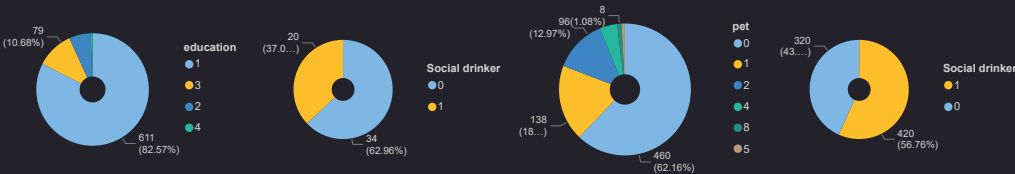
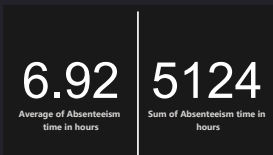
Category 3 recorded the highest absenteeism time, with a total of 765 hours, which was infinitely higher than Category 0, which had the lowest absenteeism time at 0 hours.

Category 3 accounted for 14.93% of the total absenteeism time.

Across all five days of the week, absenteeism time ranged from 553 hours to 1,489 hours.

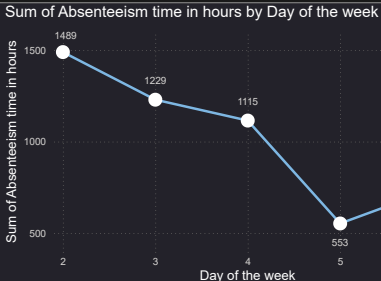
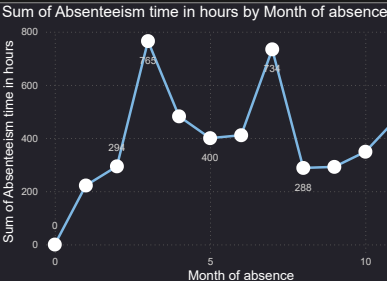


Employee and Categories



Time and Trends

- Season_Names
- ☐ Fall
 - ☐ Spring
 - ☐ Summer
 - ☐ Winter



Reasons and Comparisons

reasons	Count of reasons
medical consultation	149
dental consultation	112
physiotherapy	69
Diseases of the musculoskeletal system and connective tissue	55
Unknown	43
Injury poisoning and certain other consequences of external causes	40
patient follow-up	38
unjustified absence	33
laboratory examination	31
Diseases of the digestive system	26
Diseases of the respiratory system	25
Symptoms signs and abnormal clinical and laboratory findings not elsewhere classified	21
Diseases of the genitourinary system	19
Total	740

