

Gross Income

1.21M

Total Profit

3.96K

Number of Sales

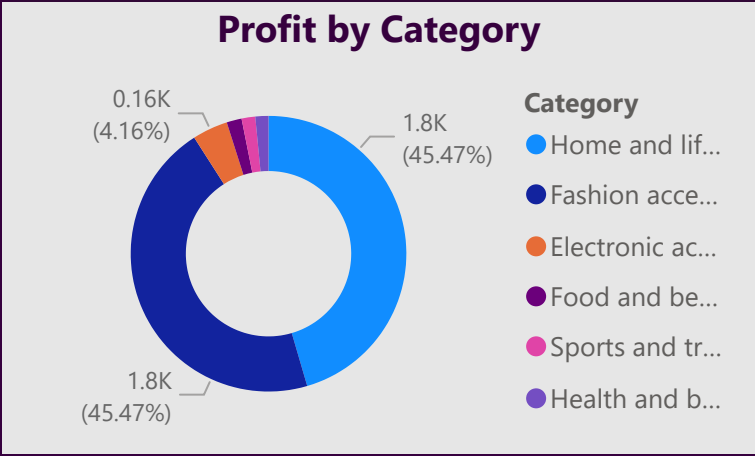
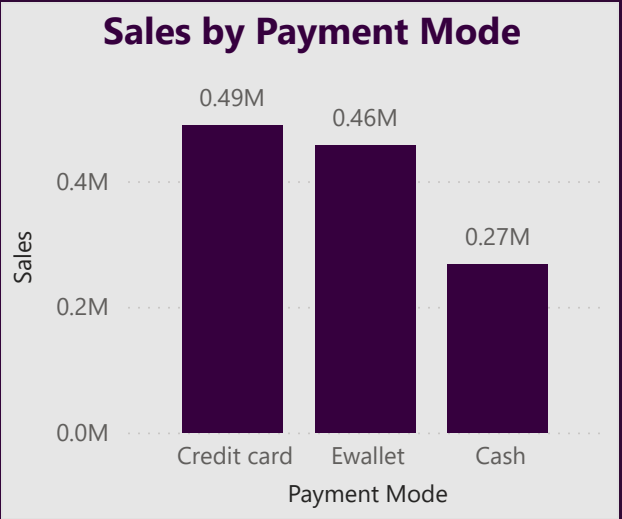
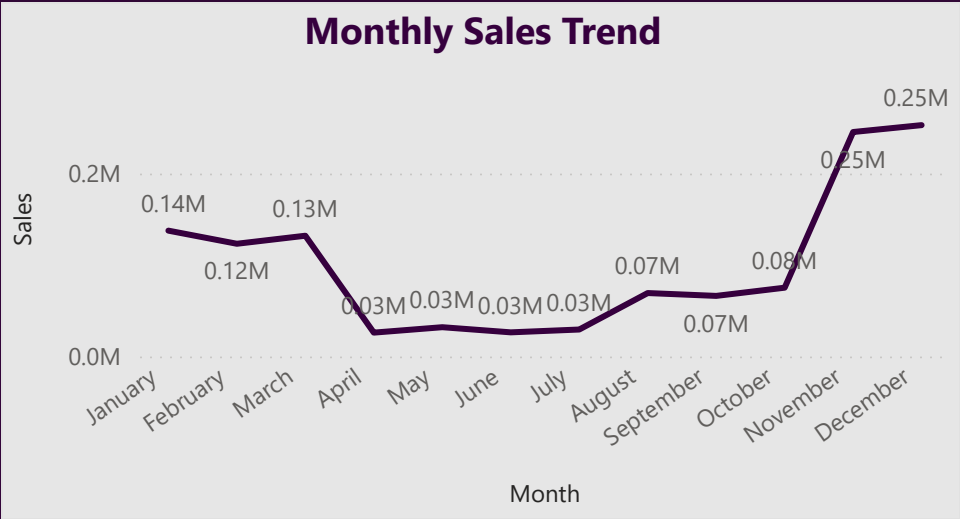
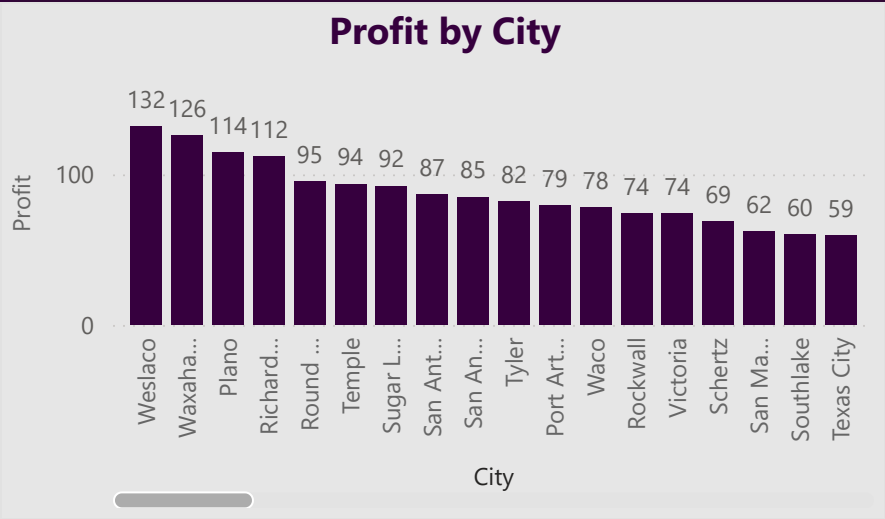
10.05K

Avg. Sales

121.24

Avg. Product Rating

5.83



Product Line				
Category	Total Sales	Profit Margin	Quantity	Rating
Food and beverages	53,471.28	69.66	952	7.11
Health and beauty	46,851.18	60.84	854	7.00
Sports and travel	52,497.93	63.45	920	6.92
Electronic accessories	78,175.03	164.73	1494	5.91
Fashion accessories	4,91,833.90	1,799.55	9702	5.78
Home and lifestyle	4,91,996.06	1,799.76	9660	5.74
Total	12,14,825.38	3,957.99	23582	5.83

